



# United Nations Assistance Development Framework for Mozambique 2012-2015

# **ACTION PLAN**





# **TABLE OF CONTENTS**

| ACR          | ONYMS AND ABBREVIATIONS                                  | 3  |  |  |  |  |  |
|--------------|--|----|--|--|--|--|--|
| 1.           | INTRODUCTION   | 10 |  |  |  |  |  |
| 2.           | CONTEXT ANALYSIS   | 10 |  |  |  |  |  |
| 3.           | PARTNERSHIPS, VALUES AND PRINCIPLES                      | 12 |  |  |  |  |  |
| 5.           | CRITICAL PROGRAMME INTERVENTIONS                         | 13 |  |  |  |  |  |
| 4.1          | PRINCIPAL PROGRAMME ACTIONS                              | 14 |  |  |  |  |  |
| 4.2.         | UN IMPLEMENTATION STRATEGIES AND PROGRAMMING PRINCIPLES  | 19 |  |  |  |  |  |
| 6.           | PROGRAMME MANAGEMENT AND ACCOUNTABILITY ARRANGEMENTS     | 21 |  |  |  |  |  |
| 5.1.<br>PLAI |  |    |  |  |  |  |  |
| 5.2.         | UN COORDINATION AND MANAGEMENT STRUCTURES                | 28 |  |  |  |  |  |
| 5.3.         | COMMITMENTS OF THE GOVERNMENT                            | 29 |  |  |  |  |  |
| 7.           | FINANCIAL RESOURCES AND RESOURCE MOBILIZATION STRATEGY   | 30 |  |  |  |  |  |
| 6.1.         | COMMON BUDGETARY FRAMEWORK FOR THE UNDAF ACTION PLAN     | 30 |  |  |  |  |  |
| 6.2.         | HARMONIZED APPROACH TO CASH TRANSFERS (HACT)             | 32 |  |  |  |  |  |
| 6.3.         | RESOURCE MOBILISATION STRATEGY                           | 33 |  |  |  |  |  |
| 6.4.         | ONE FUND   | 34 |  |  |  |  |  |
| 8.           | OTHER PROVISIONS   | 34 |  |  |  |  |  |
| ANN          | IEX 1: UNDAF OUTPUT MATRIX INCLUDING BUDGETARY FRAMEWORK | 36 |  |  |  |  |  |
| ANN          | IEX 2: UNDAF ACTION MATRIX                               | 82 |  |  |  |  |  |
| ECO          | NOMIC AREA   | 82 |  |  |  |  |  |
| SOC          | IAL AREA   | 86 |  |  |  |  |  |
| GOV          | GOVERNANCE AREA90  |    |  |  |  |  |  |
| ANN          | ANNNEX 3: Format of AWP around national Ministries94     |    |  |  |  |  |  |
| ANN          | IEX 4: Format for annual Common Budgetary Framework      | 95 |  |  |  |  |  |

## ACRONYMS AND ABBREVIATIONS

| ARV          | Anti-Retroviral   |
|--------------|---|
| AWP          | Annual Work Plan  |
| BER          | Budget Execution Report   |
| CCA          | Common Country Assessment   |
| CAADP        | Comprehensive Africa Agriculture Development Programme            |
| CBF          | Common Budgetary Framework  |
| C/G/HR       | Integrated Approach to Culture, Gender and Human Rights           |
| CLTS         | Community led Total Sanitation                                    |
| CNCS         | National AIDS Coordinating Authority                              |
| CNJ          | National Youth Council  |
| CRC          | Convention on the Rights of the Child                             |
| CPD          | Country Programme Document  |
| CPI          | Investment Promotion Centre                                       |
| CSAC         | Civil Society Advisory Commitee                                   |
| CSO          | Civil Society Organizations                                       |
| CUT          | Conta unica do Tesouro/Unique Treasury Account                    |
| DaO          | Delivering as One   |
| DBS          | Direct Budget Support   |
| DRG          | Development Result Groups   |
| DRR          | Disaster Risk Reduction   |
| EC           | European Commission   |
| ESDEM        | Demographic and Socio-Economic Database                           |
| ESSP         | Education Sector Strategic Plan                                   |
| FACE         | Fund Authorization and Certificate of Expenditures                |
| FAO          | Food and Agriculture Organization                                 |
| FSN          | Food Security and Nutrition                                       |
| GDP          | Gross Domestic Programme  |
| GNI          | Gross National Income   |
| GoM          | Government of Mozambique  |
| HACT         | Harmonized Approach to Cash Transfer                              |
| НСТ          | Humanitarian Country Team   |
| HIV and AIDS | Human Immunodeficiency Virus / Acquired Immunodeficiency Syndrome |
| НоА          | Head of Agency  |
| IADG         | International Agreed Development Goals                            |
| IAEA         | International Agency for Atomic Energy                            |
| ICT          | Information and Communication technology                          |
| IFAD         | International Fund for Agricultural Development                   |
| ILO          | International Labour Organization                                 |
| IMF          | International Monetary Fund                                       |
| INAR         | National Institute for Support to Refugees                        |
| INAS         | National Institute of Social Action                               |
| INE          | National Institute of Statistics                                  |

| INGC      | National Institute for Disaster Management                  |
|-----------|---|
| INATUR    | National Institute for Tourism                              |
| INEFP     | National Institute for Employment and Training              |
| INNOQ     | National Institute for Normalization and Quality            |
| INSIDA    | Information on HIV and AIDS in Mozambigue                   |
| IOF       | National Family Budget Survey                               |
| IOM       | International Organization for Migration                    |
| IP        | Implementing Partner  |
| IPEME     | Institute for the Promotion of Small and Medium Enterprises |
| IPEX      | Institute for Exportations Promotion                        |
| IPT       | Intermittent Preventive Treatment                           |
| ITC       | International Trade Centre                                  |
| LTA       | Long Term Agreement   |
| MAE       | Ministry of State Administration                            |
| MARP      | African Peer Review Mechanism                               |
| MCT       | Ministry of Science and Technology                          |
| MIC       | Ministry of Industry and Trade                              |
| MICOA     | Ministry for Coordination of Environmental Affairs          |
| MICS      | Multiple Indicator Cluster Survey                           |
| MICULTURA | Ministry of Culture   |
| MDG       | Millennium Development Goals                                |
| MDGR      | Millennium Development Goals Report                         |
| MINAG     | Ministry of Agriculture                                     |
| MINEC     | Ministry of Foreign Affairs and Cooperation                 |
| MINED     | Ministry of Education                                       |
| MINT      | Ministry of Interior  |
| MIPESCAS  | Ministry of Fisheries                                       |
| MISAU     | Ministry of Health  |
| MF        | Ministry of Finance   |
| MJD       | Ministry of Youth and Sport                                 |
| MMAS      | Ministry of Women and Social Action                         |
| MMR       | Maternal Mortality Ratio                                    |
| MoJ       | Ministry of Justice   |
| MOPH      | Ministry of Public Works and Housing                        |
| MPD       | Ministry of Planning and Development                        |
| MP        | Member of Parliament  |
| MSME      | Micro Small and Medium Enterprises                          |
| M&E       | Monitoring and Evaluation                                   |
| NAPA      | National Programme of Adaptation                            |
| NGOs      | Non-governmental Organizations                              |
| NRAs      | Non Resident Agencies                                       |
| NSPIII    | National Strategic Plan III                                 |
| OCHA      | Office for the Coordination of Humanitarian Affairs         |
| ODAMOZ    |   |

| OHCHR      | Office for the UN High Commission for Human Rights               |
|------------|--|
| OMT        | Operations Management Team                                       |
| PARP       | Poverty Reduction Action Plan                                    |
| PARPA      | Action Plan for the Reduction of Absolute Poverty                |
| PDD        | District Development Plan  |
| PFM        | Public Finance Management  |
| PEN        | National Multi-Sectoral Strategic Plan to Combat HIV and AIDS    |
| PES        | Economic and Social Plan   |
| PESE       | Education Sector Strategic Plan                                  |
| PESOE      | Strategic Plan of Education Sector                               |
| PESS       | Health Sector Strategic Plan                                     |
| PIREP      | Integrated Programme for Education Reform                        |
| PLWHA      | People Living with HIV or AIDS                                   |
| PMTCT      | Prevention of Mother-to-Child Transmission                       |
| PQG        | Government's Five Year Plan                                      |
| PROAGRI    | National Agricultural Development Programme                      |
| PRONASAR   | National Programme for Rural Sanitation and Water                |
| PESOD      | District Economic and Social plan and budget                     |
| RC         | Resident Coordinator   |
| RCO        | Resident Coordinator's Office                                    |
| RH         | Reproductive Health  |
| SADC       | Southern African Development Community                           |
| SC         | Steering Committee   |
| SETSAN     | Technical Secretariat for Food Security and Nutrition            |
| SRH        | Sexual and Reproductive Health                                   |
| SHR/MMR    | National Reproductive Health Policy                              |
| SWAp       | Sector Wide Approach   |
| STAE       | Technical Secretariat for Electoral Administration               |
| ТАР        | Treatment Acceleration Programme                                 |
| ТВ         | Tuberculosis   |
| ToR        | Terms of Reference   |
| UN         | United Nations   |
| UNAIDS     | Joint United Nations Programme on HIV and AIDS                   |
| UNCDF      | United Nations Capital Development Fund                          |
| UNCT       | United Nations Country Team                                      |
| UNCTAD     | United Nations Conference on Trade and Development               |
| UNDAF      | United Nations Development Assistance Framework                  |
| UNDG       | United Nations Development Group                                 |
| UNDP       | United Nations Development Programme                             |
| UNEP       | United Nations Environment Programme                             |
| UNESCO     | United Nations Educational, Scientific and Cultural Organization |
| UNFPA      | United Nations Population Fund                                   |
| UN-HABITAT | United Nations Agency Human Settlements Programme                |
| UNHCR      | United Nations High Commissioner for Refugees                    |
|            |  |

| UNICEF  | United Nations Children's Fund   |
|---------|--|
| UNIDO   | United Nations Industrial Development Organization                     |
| UNODC   | United Nations Office of Drugs and Crime                               |
| UN OMT  | UN Operations Management Team  |
| UNT TAM | UN Team on AIDS in Mozambique  |
| UNWOMEN | United Nations Entity for Gender Equality and the Empowerment of Women |
| UNV     | United Nations Volunteers  |
| UPR     | Universal Periodic Review  |
| WB      | World Bank   |
| WFP     | World Food Programme   |
| WHO     | World Health Organization  |

In the UNDAF 2012-2015 Action Plan, the United Nations System and the Government of Mozambique, commit to operationalize a common strategy to enhance the performance and impact of the joint response to the development needs of Mozambique

SRA. JENNIFER TOPPING

COORDENADORA RESIDENTE DAS NAÇÕES UNIDAS

S.E. OLDEMIRO BALOI MINISTRO DOS NEGÓCIOS ESTRANGEIROS E COOPERAÇÃO

Maputo, 7 December, 2011

indeupolo Bau Sra. ADÉLIA BRANCO

GESTORA PROG. UN-MULHER

Sra. FLAVIA PANSIERI COORDENADORA EXECUTIVA, UNV

Sr. CARLOS ZACCAGNINLE ORY

REPRESENTANTE, ACNUR

ALL SRA. ABIGAIL DAVID

ENCARREGADA DE ESCRITÓRIO, ONUSIDA

Sr. JOCELYN MASON DIRECTOR DO PAÍS, PNUD

Sr. MAKARIMI ADÉCHOUBOU CHEFE DO ESCRITÓRIO REGIONAL, UNCDF

Sr. MOUNKAILA GOUMANDAKOYE DIRECTOR REGIONAL/REP, UNEP, MOZ

DR. ABDOU MOHA REPRESENTANTE A.I, OMS

aller

Sra. YANINE POC REPRESENTANTE REGIONAL, OHCHR

SRA. ANDREA RACHELE FIORE GESTORA DE PROGRAMA, UNICRI

aussi Jucout

Sr. CUSTÓDIO MUCAVEL OFICIAL DO PAÍS, IFAD

Sr. JAIME COMICHE CHEFE DE OPERAÇÕES, UNIDO

Sr. JULIO DE CASTRO

REPRESENTANTE, FAO

Burn &

Sra. MANUELA TORTORA CHEFE TCS, UNCTAD

Sra. PATRICIA GUZMAN REPRESENTANTE, FNUAP

Sr. SILVA MAGAIA GESTOR PROGR., UN-HABITAT

SR. JULIEN DABOUE DIRECTOR, UNESCO

SUJESPER MORCH

REPRESENTANTE, UNICEF

SFA. LOLA CASTRO REPRESENTANTE, PMA

Sr. MARTIN CLEMENSSON DIRECTOR DO PAÍS, OIT

Sra. PATRICIA J.FRANCIS DIRETORA EXECUTIVA, ITC

Sr. STUART SIMPSON REPRESENTANTE, OIM

#### 1. INTRODUCTION

This action plan builds and gives details to how the UN will work towards the UNDAF outcomes. The UNDAF is the strategic, all inclusive and common programme framework for *what* UN intends to focus on in the next programming cycle 2012-15. The UNDAF Action Plan operationalizes the UNDAF and explains *how* the UNDAF will be implemented.

The two documents are based on the analysis of the UN's comparative advantages, the development context and the lessons learnt from the current UNDAF and the Delivering as One initiative. They have benefitted from the advice and the guidance of the Government, Civil society and development partners through several consultations.

The deepening and cementing of the Delivering as One reform are an integral part of the process and the resulting documents. The original pillars of the reform: One programme, One budgetary framework, One leader, One office and Common Services, and One Communication strategy remain aims of the UN system.

The UNDAF action plan forms the basis for UN programming in the 2012 – 2015 cycle and constitute the **One programme**. There are no longer activities or agencies outside the UNDAF, including humanitarian actions.

The **One Budgetary Framework** will be used more actively to identify resource gaps, mobilize and manage contributions and monitor and report on progress. The UN has laid out a common resource mobilisation strategy to seek, first and foremost, multi-year and un-earmarked funding, and secondly, resources for particular results. The ambition is also to better align with principles of aid effectiveness, by increasing transparency of funds and utilise the Government's financial systems for channelling financial resources.

The UN will further strengthen coherence and effectiveness in communications and advocacy through **One Communication Strategy**. In particular, joint efforts will be made to focus on strategic signature initiatives which are timely and where UN's voice adds value. An important communication objective is to encourage UN staff's and partners' active participation and contribution to move UN towards the vision.

**Common services** and harmonisation and simplification of business practices will continue in the areas of procurement, human resources, finance, logistics and ICT. The aim is to improve processes to cut cost and increase quality of effective programme delivery.

## 2. CONTEXT ANALYSIS

Mozambique has the opportunities with good governance and the right policies to accelerate economic and social development to lift people out of poverty and empower the most vulnerable in society. But it faces also the risk of increased polarization and disparities if measures are not taken for a fair and inclusive growth. Mozambique has the potential for rapid economic and social growth. The country is endowed with rich natural resources in terms of arable land, minerals, gas, hydro energy and marine life. The 21 million population is mostly young, better educated and increasingly urban. The country has 2,470 km long coastline offering opportunities for fisheries and tourism development, and logistic services for neighbouring mainly landlocked countries. Mozambique's agricultural sector is incrementally becoming competitive on the domestic food markets and has the potential to strengthen its positions on regional and global markets.

The potential of Mozambique, its stability, together with favourable global demand has paved the way for increased foreign and domestic investments in mining, financial services and agriculture. The investments, trade expansion and agricultural productivity have contributed to an average GDP growth of 7.5% in the last five years leading to an estimated US\$ 490 GDP per capita (IMF 2011). What remains challenging for the country, and its government, is to translate the success into expansion of people's opportunities and capacities to participate and benefit from these developments, irrespective of wealth, sex, age, titles, ethnicity and locations. The uneven distribution of (wealth) development benefits is one of the features that need significant attention to make the progress sustainable and more inclusive.

There are great varieties and disparities in access to economic opportunities. The estimated Gini Coefficient of 0.42 suggests a fairly uneven distribution of income. Behind this figure there are 11, 7 million living below the national poverty line (INE 2008); a number that has increased since 2002/03. People survive mainly through subsistence farming and have insufficient access to means to expand and create a surplus to enable them to participate and benefit from the economic developments. The current business climate favors large companies and capital intensive investments, and more needs to be done in support of small holders and small and medium enterprises. The national unemployment rate is at 18.7% whilst the country and estimated 300,000 young people enter the labour market each year in search for jobs.

The poverty incidence varies geographically and between women and men. The spread between the poorest and riches and among provinces is wide. Niassa, Maputo City, Cabo Delgado and Tete have the lowest rates of incidence of poverty (between 33% and 42%) and Maputo, Zambézia and Gaza Provinces have the highest rates (59% - 70.5%). Between women and men, there is a higher incidence of poverty among households headed by women than men (57.8% and 53.9%). But there is a tendency and risk of increased feminization of poverty, as many of the new job opportunities are more accessible to men than women such as within the mining and constructions sectors.

The third national poverty assessment published in September 2010 highlights significant improvements in access to basic social services, particularly in the area of education and health. The poverty assessment also shows that disparities in access to basic social services still persist both in terms of geographical areas, disadvantaged groups and gender. In for example, accessing healthcare, distance to health posts could be one explanatory factor why 74 percent of urban residents using healthcare when ill, compared with only half of rural residents (WB 2008).

As many as 47 percent of children are affected by chronic undernutrition or stunting (low height for age). This means that these 1,7 million children's physical and cognitive development have been compromised which is irreversible after the age of two, and hence have lower capacity for an active life and in many cases reduced life expectancy.

The HIV epidemic shows the sign of stabilization of HIV prevalence of 11.5 per cent among 15-49 years old. But again, there are large discrepancies among the different regions of the country. The south has the highest estimated prevalence of 17.8 per cent compared to the northern region of a stable prevalence at 5.6 per cent. Another disparity is that HIV disproportionally affects women and girls. Infections are almost twice as high among adult women compared to men.

The national capacity to address these disparities and fight poverty is key determinant to allow all Mozambicans to take part in the future developments. Social, economic, spatial and gender based inequalities contribute to political exclusion and inability for people to influence collective decisions that affect their lives. Hence, transparent and accountable leadership, and capacity to deliver and defend the human rights are key for a sustainable, stable and socially just society.

# 3. PARTNERSHIPS, VALUES AND PRINCIPLES

The overall UN engagement in the country will be guided by the Paris Declaration principles which emphasize the Government leadership of the development process, the alignment with Government priorities, systems and development cycle, harmonization among UN agencies, stakeholder inclusion and results based management.

The UNDAF 2012 – 2015 is the first developed under the Delivering as One pilot initiative. This UNDAF Action Plan will represent the exclusive joint action plan for all UN agencies, replacing Country Programme Action Plans (CPAPs) for example. Annual work plans will largely be joint, and organized around the UNDAF action plan, while monitoring and evaluation will be fully harmonized internally among agencies and aligned with national systems. At operational level, collaboration among UN agencies will be guided by the Delivering as One spirit and model, which will combine the Agencies mandates, the comparative advantages and the commitments around the UNDAF. UNCT and agencies will at all times observe the UNCT code of conduct in the discharge of their commitments. The Core Management principles include values of Integrity and ethics, Transparency and accountability, Team work, respect and trust. The Governance mechanisms will be grounded on a participatory management, results based time management and staff wellbeing. The programme development and management will guided by creativity, quality performance and oversight, stronger intersectoral linkages to improve programme efficiency and effectiveness and realistic planning.

Operational Government/UN partnership mechanisms will include a leading UNDAF Steering Committee co-chaired by MINEC and the UN Resident Coordinator; alignment with the government planning and reporting cycle (PARP planning structures and cycle), use of countries financial management system (E-Sistafe) and harmonized coordination with the sectors in the planning, M&E and reporting processes (sector planning, common funds, joint programmes, other).

The RC and the UNCT will be collectively accountable for the UN/UNDAF results in the country, while relegating the specific programme accountability to the Agencies based on their individual country agreements.

Below is a table detailing the basic country agreement of UN Agencies that will serve as legal basis for the relationship between the Government and each of the UN organizations in Mozambique.

| Agency | Nature of presence | Mechanism           | With                       | Date           |
|--------|--------------------|---------------------|----------------------------|----------------|
| 1. FAO | Resident           | Exchange of letters | Ministry of<br>Agriculture | September 1979 |

| 2. UNDP Agencies<br>covered by UNDP<br>Country Agreement<br>(15-22): UN WOMEN,<br>UNAIDS, ITC, UNIDO,<br>UN-Habitat, UNV,<br>UNCDF | Resident | Basic<br>Agreement                            | Government of<br>Mozambique | September 1976 |
|--|----------|---|-----------------------------|----------------|
| 4. UNFPA   | Resident | Basic<br>Cooperation<br>Agreement             | Government of<br>Mozambique | February 2007  |
| 3. UNESCO  | Resident | Agreement                                     | Government of<br>Mozambique | September 1995 |
| 4. UNICEF  | Resident | Basic<br>Cooperation<br>Agreement             | Government of<br>Mozambique | May 1996       |
| 5. WFP   | Resident | Agreement                                     | Government of<br>Mozambique | October 1975   |
| 6. WHO   | Resident | Agreement                                     | Government of<br>Mozambique | April 1976     |
| 7. IFAD  | NRA      | Agreement                                     | Government of<br>Mozambique | February 2011  |
| 8. IOM   | NRA      | Agreement                                     | Government of<br>Mozambique | January 2005   |
| 9. OHCHR   | NRA      |   |                             |                |
| 10. UNICRI   | NRA      | Agreement<br>based on<br>specific<br>projects |                             |                |
| 11. UNCTAD   | NRA      |   |                             |                |
| 12. UNEP   | NRA      |   |                             |                |
| 13. UNHCR  | Resident | Agreement                                     | Government of<br>Mozambique | May 1987       |
| 14. ILO  | NRA      | Exchange of letters                           |                             |                |

The UNDAF Action Plan will, in respect of each of the United Nations system agencies signing, be read, interpreted, and implemented in accordance with and in a manner that is consistent with the basic agreement between such United Nations system agency and the Host Government.

## 5. CRITICAL PROGRAMME INTERVENTIONS

The present UNDAF Action Plan, which operationalizes the UNDAF 2012-2015 in Mozambique and strives to support the achievement of the MDGs, builds on the programmatic orientations and strategic focus of the past programming cycle (2007–2011), while pursuing a stronger equity dimension. In line with the overall goal of the UNDAF to reduce poverty and disparities for improved well-being of the

most vulnerable people in Mozambique, the One Programme aims at facilitating that the most disadvantaged families, groups and communities progressively realise their rights to development, protection, governance and participation.

The eight outcomes of the UNDAF 2012-2015 in the economic, social and governance areas will be implemented through the coordinated delivery of 49 outputs, which all involve two or more UN agencies. When designing the One Programme, consideration was given to develop a structure that (i) functions in alignment with the sectoral structure of the Government counterparts, (ii) facilitates at the same time cross-sectoral programming approaches; (iii) integrates mainstreaming issues such as HIV and AIDS, Culture, Gender and Human rights, Environment, as well as Disaster Risk Reduction; and (iv) maintains the coordination and management of programme interventions and programme support functions as light as possible.

#### **4.1 PRINCIPAL PROGRAMME ACTIONS**

#### 4.1.1. Economic Area

In the economic area, the UN will accompany Government's efforts in poverty reduction by supporting on the one hand productivity growth in the primary sector with direct impact on rural livelihoods, and by enabling on the other hand micro, small and medium enterprises (MSME) in rural and peri-urban areas to generate sustainable employment opportunities. Complementary interventions in the area of disaster risk reduction and climate change adaptation will help ensure that recurrent natural hazards do not compromise sustainable achievements in the other two areas.

Under Outcome 1 "Vulnerable groups (with a particular focus on women) demand and ensure production and productivity in the primary sector in order to increase their own food security", the UN will address the policy and regulatory framework pertaining to food security, the use of appropriate agricultural technologies for increased agricultural productivity and production and decreased post-harvest losses, land right issues of small-holders, as well as the sustainable management of small scale fisheries. In terms of policy advice, particular importance will be given to the finalization of the Agricultural Statistics Master Plan that will harmonize the existing early warning and post-harvest agricultural surveys.

By capacity development of farmers and farmers' associations and by promoting agricultural intensification and diversification techniques mainly for small farmers, vulnerable youth and women, the UN will contribute to better food security and agricultural productivity of the poorest populations in Mozambique. Making use of the complementarities amongst the UN agencies, agricultural trainings will be accompanied – when necessary – by functional literacy training programs for organized groups of farmers. In a similar way, fostered partnerships between communities and private investors will promote more equitable sharing of benefits arising from the use of land and natural resources.

In view of ensuring access of vulnerable groups to decent employment and opportunities for improved livelihoods (Outcome 2), the United Nations in Mozambique will support the Government in its endeavor to increase the economic opportunities for MSMEs in rural and peri-urban areas. In line with the Small and Medium Enterprises Strategy and the National Rural Finance Strategy, capacity development interventions will focus on strengthening business management skills of MSMEs, promoting innovative inclusive finance interventions and facilitating access to critical business and market information. Public works will represent another focus area given the important role it can play in income and employment generation for the most vulnerable layers of society. Furthermore, by enhancing the design of more market- and demand-driven vocational training curricula, the UN will help young graduates to participate more effectively in the job market and to create more sustainable self-

employment opportunities.

In response to the existing provincial disparities, the UN will concentrate its interventions on the five poorest provinces in the country as per the last national poverty assessment. Special attention will be given to those groups that were defined by the Ministry of Labor as the groups of difficult insertion, namely women, youth and disabled people. Among others by enhancing gender-responsive labour policies and programmes in the area of labour migration, the UN aims to ensure that these groups will have more equal access to decent work and income-generating activities.

In order to seek maximum coordination and complementarities of their actions, the UN will ensure that the inclusive financial services and products target will target those MSMEs whose business management capacities are enhanced through other UN agencies. In the same line, all UN agencies will use in all their interventions harmonized training methodologies and materials.

Under outcome 3 "Sustainable and effective management of natural resources and disaster risk reduction benefit all people in Mozambique, particularly the most vulnerable", the UN will support at national level the policy framework about the use of natural resources, the operationalization of integrated regulations on disaster risk reduction and climate change adaptation, as well as the implementation of information management systems for early warning. Building on the multi-disciplinary set-up of the UN agencies, the UN will promote an integrated approach to information management systems. Integrated data related to both natural resource managements and associated risks will help address emergency as well as short- and long-term information needs, and respond to the growing demand for in-depth analysis of structural and emerging factors of climate change.

At decentralized levels, UN agencies will invest in proactive risk reduction measures, fostering prevention, risk mitigation and early recovery efforts. In line with the National Master Plan for Natural Disaster Prevention and Mitigation and the National Adaption Programme (NAPA), UN support will encompass capacity development of the national and provincial Disaster Management Office (INGC), and the disaster management committees in risk analysis and mapping, early warning for disaster preparedness and emergency management of national disaster management structures. Priority will be given to those communities that are most exposed to the risk of natural disasters and the impact of climate change. Furthermore, the UN will help ensure that all national plans and strategies take into consideration the specific needs of women, children and PLWHA.

In view of achieving more strategic responses and better prioritization of available resources towards national development, the UN humanitarian country team activities will be integrated into the UNDAF economic area. In case of a major emergency, that exceeds the Government's response capacity, the UN System will provide complementary humanitarian relief to the most affected communities by activating its humanitarian clusters which are integrated into the four CENOE sectors (information and planning, communication, social and infrastructures).

#### 4.1.2. Social Area

It is within the social sectors where the UN will invest the largest amount of its funding organizing its interventions in the areas of Water and Sanitation, Housing, Social Protection, Education, Health and HIV and AIDS around two outcomes. The first outcome aims at strengthening the capacities of the public institutions to provide quality and essential social services for vulnerable groups in these sectors (outcome 4), and the second one on empowering right holders to demand, access and use equitably delivered social services (Outcome 5).

#### Water & Sanitation and Built Environment

In the area of water & sanitation and built environment, the UN will concentrate its efforts on enabling public authorities and service providers at sub-national (district, province and municipal authorities) levels to implement sustainable water and sanitation infrastructures and improve informal settlements. Furthermore, UN agencies will enhance the skills and knowledge of the end users in targeted communities and schools for effective participatory management of water supply and sanitation infrastructures and the adoption of safe hygiene practices. Building on the achievements and lessons learnt from the Community-Led Total Sanitation (CLTS) approach – which strives for further increasing the number of communities with an "Open Defecation Free" status – the UN support will shift towards a more holistic community approach of "safe sanitation" to ensure that all underlying causes for insufficient sanitation are fully addressed. The main focus of the UN interventions will be on rural and peri-urban areas of central and Northern provinces given the higher disparities in access to and use of safe drinking water and improved sanitation.

The upstream policy dialogue will be strengthened through advocacy and support to priority actions identified under the National Strategy of Intervention in Informal Settlements and the National Rural Water Supply and Sanitation's common funding modality (PRONASAR/CF). Another critical element will be the active participation of the UN in the recently established Swap on Water and Sanitation.

## Social Protection

As Social Protection can play a critical role in reducing disparities by promoting transfers of income between the richest and the poorest populations, the UN considers its support to improved and scaled up Social Protection responses as one of its key priorities. UN interventions will entail on the one hand enabling MMAS to expand, design and coordinate the Social Protection Programme in close collaboration with critical partner Ministries, as well as to ensure sustainable funding for this area. On the other hand, UN agencies will strengthen Governmental human resource, finance and information management systems at all levels in order to ensure a better quality of the social protection programmes for the beneficiaries.

In light of potential sectoral gaps, the UN will furthermore continue facilitating complementary initiatives so as to ensure timely and adequate response to the needs of those most vulnerable groups, irrespective of their nationality, civil registration status and geographic location. Aiming to assist the most vulnerable groups – especially those who are victims of violence, chronic patients, refugees and the poorest of the poor – the UN plans to support and deliver complementary assistance programs and advocate for the regulation of complementary support and protection services through community case management.

Various joint UN programmes – such as the Joint Social Protection Programme, which combines capacity building, public works, and malnutrition components – will facilitate a coordinated multisectoral support to the implementation of social protection programmes.

## Education

In line with the Strategic Plan on Education 2012-2016, the main focus of the UN interventions in the education sector will be on improved school quality, life skills development and adult literacy especially for girls, adolescents and women in the rural and backward zones of the country. A two-pronged strategy will be pursued: the promotion of a multi-sectoral approach to education services to enhance the quality of basic education and life skills development, and support to MINED in defining national quality standards and mechanisms based on evidence collected at local level. Systematic monitoring of

children's learning levels through systematic tracking of learner assessments both at national and decentralized level will therefore play a critical role.

Given that one-time teacher trainings have not shown the desired impact on the quality of teaching practices in classrooms, most of the capacity development interventions will focus on education supervisors at district and below district levels to promote a mechanism and national model of continuous teacher support and supervision.

In view of improving the school environment, a broad range of UN agencies will help provide a minimum set of basic services including school health and hygiene, water and sanitation facilities, school feeding and protection of children in all primary schools in selected districts. Another critical area will be HIV and AIDS prevention and reproductive health including targeted programmes against sexual abuse and violence. In order to cover the full range of adolescents, the UN will address different age groups in their interventions, namely 10-14 and 15-18 respectively.

#### Health and Nutrition

In view of addressing the critical challenge to improve the quality of health care services at all levels from households to the specialized services, it will be indispensable to strengthen considerably the building blocks of the health system as a whole, particularly human resources, supply chain management, health management information system, finance systems. This more systematic approach will be complemented by a mix of key intervention packages in targeted provinces, and partly even at national scale, for prevention, treatment and care of malaria, tuberculosis, HIV and AIDS, neonatal and childhood diseases. The delivery of coordinated nutrition and food security services for the most vulnerable children and their families, such as people living with HIV and AIDS in view of reducing chronic malnutrition, as well as the delivery of gender-sensitive sexual and reproductive health services represent additional priority areas.

Although some key health interventions, such as National Maternal Health weeks, have a national scope, the UN will contribute in reducing health and nutrition disparities, by reorienting its interventions towards the central and northern provinces and focusing mainly on districts showing the poorest coverage and health indicators. In order to ensure that key cost-effective health interventions are reaching the most vulnerable populations, the UN agencies agreed to work in a more integrated manner particularly at provincial and district levels. For example, in the area of reproductive health, some agencies will focus more on Essential & Emergency Obstetric Care and maternal and perinatal death audits, while others will work more on capacity development for improved supervision and monitoring of health professionals and of the peer educators of youth associations.

Furthermore, active participation of the UN agencies in the health SWAP will be essential to support policy dialogue, facilitate the general enhancement of the health system in its main pillars and increase the predictable funding and government leadership at all levels.

#### **HIV and AIDS**

Significantly reducing the spread of HIV through prevention, and establishing proper treatment for those infected by HIV and AIDS through accelerated access to diagnosis and care are essential preconditions for the achievement of the MDGs in Mozambique and the country's sustainable long term development. In line with the third National Strategic Plan on HIV and AIDS 2010-2014 (PEN III), the UN will focus on the expansion and improvement of treatment and care services for those in need, and on comprehensive prevention interventions for populations in the most affected areas in order to reduce new infections. Key drivers of the HIV epidemic such as concurrent sexual partnerships, low

rates of male circumcision, low and inconsistent use of condoms and lack of early access to treatment will be addressed. Particular emphasis will be also placed on the elimination of mother-child transmission with complimentary efforts from UNICEF, WHO, UNFPA, WFP and UNAIDS. The promotion of gender-sensitive social change aims to reduce specifically women's and girls' vulnerability to HIV. The UN will also support interventions that systematically address HIV stigma and discrimination. Programming will support prevention with key populations such as mine workers and their families, as well as migration-affected communities in HIV transmission hotspots in key geographic regions of the country.

In addition to enhancing the coordination of the national response to HIV and AIDS, the UN will build on its achievements of its own workplace programme (UN CARES) and work with Parliament on the revision and operationalization of the HIV legislation. The overall UN support is operationalized through activities of the UN Joint Team on AIDS, which brings together 13 UN agencies, and whose working structure is fully aligned with the NSPIII.

#### 4.1.3. Governance Area

In the Governance area, the UN will concentrate, first, on deepening democracy and increasing public accountability through both strengthening the democratic and justice institutions of government and strengthening the capacity of vulnerable populations through civil society organizations and the private sector to participate effectively in policy formulation and protect their rights. Second, the UN will focus on improving governance at the local level, both strengthening government local institutions and ensuring better engagement and participation by local populations in their own development.

Under "Strengthened democratic governance systems and processes guarantee equity, rule of law and respect of human rights at all levels" (Outcome 6), the UN will enhance on the one hand the legislative and fiscal oversight function of Parliament, on the other hand concentrate its efforts on access to justice. Among others, the UN will continue working with state and non state actors on free legal aid services, mostly at district levels, to ensure that the most vulnerable groups, particularly women, children and refugees, will be protected by the Mozambican law. In line with the Integrated Strategic Plan of the Justice sector, UN support over the next years will also include logistical assistance to itinerant courts for those rural areas where justice services are not yet existent, the promotion of innovative alternatives to imprisonment, alternative dispute resolution in case of labour conflicts (mediation and arbitration), as well as protection-sensitive migration and border management. Another innovative instrument will be the implementation of the recommendations of the UPR mechanism on Human Rights, which will be supported by various UN agencies in a complementary way. This will include the UN support for the establishment and functioning of the National Human Rights Commission.

Furthermore, the UN will contribute to an increasingly evidence-based development planning process under the coordination of the MPD by enhancing the national statistical system and its analytical capacities. The multidisciplinary set-up of the UN will facilitate both a very comprehensive support function and a special focus on vulnerabilities by addressing some specific areas, such as human rights, gender and child rights.

Mobilization of citizen for electoral participation will be enhanced through partnerships with the national educational system and community radios for the introduction of civic education and the use of communication tools accessible to the local population.

Another critical element of the equity agenda is providing a voice to the most vulnerable groups in the development discussion in Mozambique. Under outcome 7 "People in Mozambique participate in shaping and monitoring a transparent and equitable national development agenda", the UN will therefore promote a meaningful engagement of children, young people, women, people living with HIV and AIDS, and the civil society organizations that represent them in key policy and media fora. This includes enhancing media networks of children and youth producing their own rights-based content and capacity development of civil society organizations to enhance their effective participation in development observatories, consultative councils, the National Urban Forum, and the National Forum of the African Peer Review Mechanism. Special attention will be given to the central provinces where disparities are greatest.

Inter-agency coordination mechanisms will ensure that gaps and overlaps in serving key populations (women, children, PLWHAs) are minimized. Agencies will in particular work together through the CSO advisory group, with the objective of incorporating inputs from the group members in the implementation of the UNDAF.

The Outcome 8 "Government and civil society provide coordinated, equitable and integrated services at decentralized level" is focused on supporting the operationalization of the decentralization policy in order to enable local authorities to address people's needs in the integrated delivery model in response to a specific geographical, economic and social context.

From a policy perspective, UN interventions will comprise improving the availability, dissemination and use of disaggregated development data at decentralized levels, the development of knowledge networks for local governance and the integration of cross-cutting issues into the planning and monitoring cycles of PESOE and PSOD in response to the needs of the most vulnerable groups. In terms of service delivery, the UN will strengthen the national civil registration system for improved access to nationality and citizenship and facilitate the implementation of integrated support services for victims of violence and abuse in alignment with the priorities of the National Plan on the Advancement of Women.

Equally the support to the district plans, budgets and monitoring tools represents a good opportunity for a joint UN programme in order to draw technical expertise of the UN agencies from different sectors and enhance district capacities to develop, implement, and report on their plans in an integrated manner.

## 4.2. UN IMPLEMENTATION STRATEGIES AND PROGRAMMING PRINCIPLES

In view of achieving the envisaged results within the MDG horizon, the following programming principles and interrelated implementation strategies have guided the design of the UNDAF Action Plan and will be applied throughout the entire planning cycle. They cut across all outputs and outcomes.

#### 4.2.1. Programming principles of the One Programme

Equity – the focus on the most vulnerable and marginalised populations has been informed by a thorough situation analysis. National poverty/vulnerability indicators, such as household poverty, HIV/AIDS prevalence or vulnerability to natural disasters have served as a basis for the selection of priority provinces and identification of beneficiaries. There is a growing consensus, however, that in the current Mozambique context of pervasive poverty and inequalities, downstream efforts will need to be complemented by increased support to national programmes and policies to be sustainable and translate into long-term effects.

- Integrated approach to Culture, Gender and Human Rights (C/G/HR) the traditional human rights focus of the UN has been strengthened in this programming-cycle by an integrated approach to mainstream Culture, Gender and Human Rights in all programming phases recognizing that these three elements are strongly interlinked and cannot be considered without each other. The approach goes hand in hand with the equity dimension of the UNDAF Action Plan, as it facilitates reaching the most disadvantaged people in Mozambique, responding to the different development needs of men and women, promoting the respect of basic human rights and helping identify local development solutions by tapping into undervalued local resources. It also focuses on strengthened democratic systems and processes that guarantee equity and rule of law at all levels as well as empowerment of right holders to understand and negotiate the fulfilments of their rights.
- Mainstreaming HIV and AIDS throughout all programme components is a key approach in the UNDAF 2012-2015 in order to address both the direct and indirect causes of the HIV epidemic in Mozambique. By identifying and responding to factors that increase vulnerability to HIV infection across all sectors and regions, the UN strives to mitigate the impact of HIV and AIDS and to reverse its trends. In addition to various HIV-specific outputs in the social area of the UNDAF around increased prevention and treatment efforts and enhanced coordination of the national HIV response, the UN continues supporting HIV mainstreaming in all national sector and cross-sector policies and programmes, and will pay special attention to people living with HIV and AIDS in many of its support programmes, such as in the area of social protection.
- Environmental sustainability and disaster risk reduction in light of Mozambique's vulnerability to natural disasters and the impact of climate change, the UN has focused one of its outcomes on these two important issues that are closely interlinked in the Mozambican context. Special emphasis will be put on strengthening national capacities in both emergency preparedness and response to sudden-onset disasters. At the same time, it strives at integrating increasingly disaster mitigation measures into its sector intervention, such as supporting the construction of disasterresistant schools and hospitals or supporting environmentally sustainable agriculture techniques.

#### 4.2.2. Implementation Strategies of the UN

- Institutional capacity development of Government and non-Government partners: Given weak human resource capacities across all national institutions and organizations, a key strategy of the UN interventions will be institutional capacity development of government and non-government partners both at national and decentralized levels. At national level, this implies strengthening human resource capacities and awareness in formulating, implementing and monitoring laws, policies and programmes in favour of the most vulnerable groups. At sub-national level, efforts will strive to enhance staff skills for quality service delivery, complemented at the local level by community capacity development. Capacity interventions at all levels will include technical assistance, skills development through staff training and advisory service on specific development issues, as well as support to strengthening institutional systems and management processes. To a minor extent, the UN will also provide financial support to Government partners for the construction and rehabilitation of social, economic and justice infrastructures.
- Evidence-based policy and programme formulation in support of the most disadvantage people through systematic knowledge management represents another key area of strategic emphasis for the UN in Mozambique. UN agencies will support the collection of disaggregated socio-economic and demographic data through surveys, studies and enhanced information management systems.

Furthermore, they will facilitate the strategic dissemination of that evidence for analysis and use of these data for pro-poor policy formulation and innovative programming. Special attention will be given to the data collection and dissemination at decentralized levels.

- Advocacy for the rights of the most vulnerable groups: The support to data availability and development of analytical evidence about the living conditions of vulnerable groups as well as their access to basic services and participation in public policy shaping will also facilitate the advocacy work of the UN and its support to national partners within the national dialogue on human rights and equitable development of all populations living in Mozambique.
- Promotion of strategic partnerships and networks at national and sub-national levels remains another vital strategy for UN interventions in Mozambique. On the one hand, this includes facilitating linkages and collaboration mechanisms between Government institutions and civil society organizations and strengthening existing coordination mechanisms. On the other hand, discussions are ongoing on widening UN's partnerships from more traditional actors – government and civil society – towards including increasingly other and/or actors, such as the private sector, including Employers' Organizations and Trade Unions, traditional and religious leaders, in programme development and implementation.
- Communication for Development (C4D): Active participation, ownership and sustainable behaviour change of communities both in rural and urban areas require innovative methods of community mobilization and gender-sensitive communication. In order to increase knowledge and demand of vulnerable groups and facilitate their active involvement in the development efforts, the emphasis will be placed on participatory information, education and communication interventions. This includes activities that promote the adoption of life skills for girls and that motivate an enabling and protective environment in respect of human rights.

## 6. PROGRAMME MANAGEMENT AND ACCOUNTABILITY ARRANGEMENTS

The UNDAF Action Plan will be nationally executed under the strategic guidance and leadership of the UNDAF Steering Committee co-chaired by the Minister of Foreign Affairs and Cooperation and the United Nations Resident Coordinator.

It will be operationalized through

- (a) Joint AWP with each national Ministry, which will describe the specific annual results to be achieved, in alignment with the national planning cycle<sup>1</sup>
- (b) A annual Common Budgetary Framework (CBF) indicating the available resources and funding gaps per UNDAF outputs and outcomes and defining annual targets for the result indicators<sup>2</sup>

While the UN in Mozambique aims at using as few programming documents as possible for the implementation of the UNDAF Action Plan, signed agency-specific AWP, project documents and/or agreements, which describe the specific results to be achieved, are required by some agency Headquarters as formal agreements between the UN system agencies and each implementing partner about the use of funds. All programme activities will be implemented by Government Ministries, NGOs, INGOs and/or UN system agencies

<sup>&</sup>lt;sup>1</sup> Harmonized format of the AWP in annex 3

<sup>&</sup>lt;sup>2</sup> Harmonized format of the CBF in annex 4

The UN system agencies will provide support to the development and implementation of activities within the UNDAF Action Plan, which may include technical support, cash assistance, supplies, commodities and equipment, procurement services, transport, funds for advocacy, research and studies, consultancies, programme development, monitoring and evaluation, training activities and staff support. Part of the UN system agencies' support may be provided to Non-Governmental and Civil Society organizations as agreed within the framework of the individual annual work plans (AWPs) and project documents.

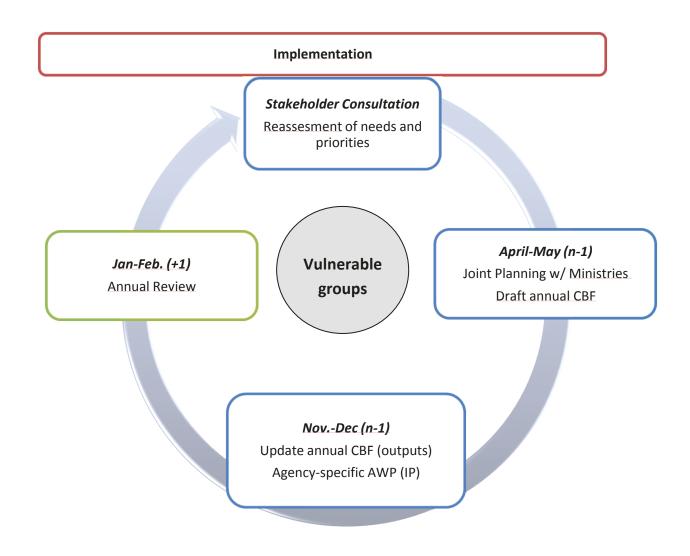
Additional support may include access to UN organization-managed global information systems, the network of the UN system agencies' country offices and specialized information systems, including rosters of consultants and providers of development services, and access to the support provided by the network of UN Specialized Agencies, Funds and Programmes.

The UN system agencies shall appoint staff and consultants for programme development, programme support, technical assistance, as well as monitoring and evaluation activities.

Subject to annual reviews and progress in the implementation of the programme, the UN system agencies' funds are distributed by calendar year and in accordance with the UNDAF Action Plan. These budgets will be reviewed and further detailed in the annual work plans (AWPs) and project documents. By mutual consent between the Government and the UN system agencies, funds not earmarked by donors to the UN system agencies for specific activities may be re-allocated to other programmatically equally worthwhile activities.

# 5.1. PLANNING, BUDGETING, MONITORING AND REPORTING PROCESSES OF THE UNDAF ACTION PLAN

The main driver for the design of the new programming cycle of the UNDAF Action Plan has been a maximum alignment of UN processes with national systems and PARP processes. In line with the actual UN coordination capacities, its planning and monitoring processes will be kept as light as possible and will be mainly based on the annual targets of the result indicators as defined in the UNDAF and UNDAF Action Plan. These processes are summarized in the following diagram:



The integrated planning, M&E and reporting calendar<sup>3</sup> provides a schedule of all major UNDAF management activities in line with national processes and will orient timing and follow up of all planning, M&E and reporting activities.

# 5.1.1. Annual planning and budgeting processes

The annual planning process of the UNDAF Action Plan will follow a 2-steps approach with the preparation of a preliminary AWP per Ministry in April/May of each year and an annual Common Budgetary Framework (CBF) with updated budgets in November/December of each year<sup>4</sup>. This will allow both contributing to the national planning cycle and respect UN agency procedures, which only allow providing final annual budget figures towards the end of the year. In addition, all agencies using the HACT approach will prepare agency-specific AWPs with each Implementing Partner as basis for financial resource transfers. The following table provides a more detailed overview.

| Timing  | Content/purpose   | Structure   | Format                 |
|---------|---|-------------|------------------------|
| April / | UNDAF Planning around national Ministries:              | Jointly per | Harmonized format      |
| May     | <ul> <li>Indicative Budget for each Ministry</li> </ul> | Ministry    | with explicit links to |
|         | - Indicative activities for each Ministry               |             | UNDAF outputs          |

<sup>&</sup>lt;sup>3</sup> Integrated planning, M&E and reporting calendar in annex 5

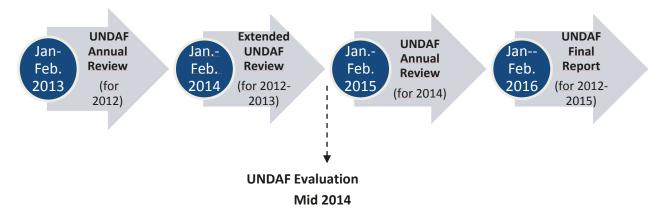
<sup>&</sup>lt;sup>4</sup> The first year of implementation of the UNDAF, 2012, will be a transition year between the former and current annual planning systems and therefore application of this planning processes will be fully operational for 2013 planning

|  | <ul> <li>Transfer of the collected information into the<br/>annual CBF around outputs</li> </ul> |                                 |                               |
|--|--|---------------------------------|-------------------------------|
|  |  | a. Jointly per<br>outcome       | a. Format of CBF              |
|  | b. Agency-specific AWP for each Ministry   | b. Individually<br>per Ministry | b. Agency-specific<br>formats |

## 5.1.2. Monitoring and Evaluation

The performance of the UNDAF Action Plan will be monitored based on the outcome and output indicators of the results matrix. Output indicators will be monitored annually whereby outcome indicators will be monitored in the middle and at the end of the UNDAF cycle. Each indicator is supported by technical notes which specify, among others, data disaggregation, the responsible agency for data collection and mainstreaming of cross-cutting issues. Annual targets for the output indicators will be defined each year by the Development Result Groups as integral part of the annual planning exercise.

Annual review exercises at the beginning of each year will inform the UN support to the national planning exercise in April/May of each year. An external evaluation of the UNDAF Action Plan is scheduled in the middle of the cycle to allow critical adjustments still within the present programming cycle. The following diagram provides an overview over the M&E-cycle of the UNDAF.



## UNDAF Monitoring

The monitoring of the UNDAF Action Plan is under the responsibility of the Development Results Groups. These groups will count on the support of the Monitoring and Evaluation Technical Coordination Group (M&E TCG) which will provide consultative and technical support to DRGs via monitoring and evaluation experts assigned to each DRG. As much as possible, monitoring of the UNDAF will be done jointly with implementing partners and other counterparts and common monitoring and data collection tools, developed by the M&E TCG, will be used.

The UNDAF Annual Review<sup>5</sup> will serve as the main mechanism for monitoring and analyzing progress towards the achievement of UNDAF outputs and will take place each January/February (for the previous year) under the leadership of the UNDAF Steering Committee. The general objectives of the UNDAF

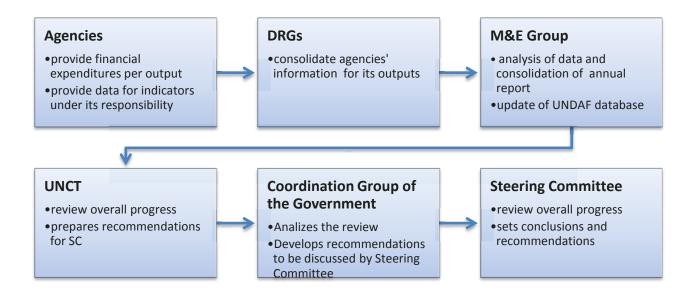
<sup>&</sup>lt;sup>5</sup> Format of the UNDAF Annual Review report is in annex 6

Annual Review are to assess the achievement of output indicators' annual targets, to analyze financial expenditures per output, to inform the next year's planning exercise and to take stock of lessons learnt and good practices.

At the end of the second year of UNDAF implementation (January 2014), the annual review exercise will be expanded and focus additionally on progress towards the achievement of the UNDAF outcomes since the beginning of the programming cycle. The objectives of this extended UNDAF Review are to increase ownership of shared outcomes between the national authorities, other stakeholders and the United Nations, assess financial and programmatic progress towards the UNDAF Outcomes, track on agreed revisions of the UNDAF results framework and/or UNDAF implementation during the Annual Review and report on implementation of key UN reform at country level and how the reform enhances UN coherence and effectiveness.

The processes of both the annual and extended UNDAF review should be as participatory as possible and follow these steps:

- a) **UN Agencies** review their financial and programmatic contributions to the outputs and collect data for the indicators they are responsible for.
- b) **Each DRG,** together with their national partners, consolidates the information related to its group and indicators
- c) The M&E technical coordination group analyses the data, uploads indicators values into the UNDAF Monitoring database (based on DevInfo technology), consolidates all DRG reports and prepares the UNDAF Annual Report. A matrix where progress status on annual targets of UNDAF results are classified (e.g. met, delayed, etc.) will be annexed to the UNDAF Annual Report
- d) **The UNCT** reviews progress made against UNDAF annual and global targets and prepares recommendations and conclusions to be shared with the Steering Committee.
- e) **The Coordination Group of the Government,** composed by MINEC, MPD and MF at National Director level, analyzes the review done by the UN and develops recommendations to be discussed by the Steering Committee in their annual review meeting
- f) The Steering Committee holds then an annual UNDAF review meeting. This review provides the UNCT and national partners with: a yearly update of overall progress vis-à-vis the UNDAF Results Matrix and UN contribution to the PARP; Validation of conclusions and recommendations that should feed into annual planning processes and strategic decisions.



The UNDAF Annual Report will be only available in electronic format and will be shared with all relevant Government parties, civil society and donors in Mozambique. Additionally it will be posted on the UN Mozambique website.

# Field monitoring

In addition to monitoring exercises that regional, provincial or local project partners may regularly undertake in the field, Development Results Groups' members will undertake joint field monitoring visits with following objectives:

- To monitor the quality of the provided services/activities
- To assess difficulties in implementation of activities
- To collect inputs from staff and partners on the ground on lessons learnt and challenges encountered
- To collect monitoring data as needed

Field monitoring visits will be organized as often as needed to adequately monitor implementation of UN interventions. In order to avoid duplication of missions and to take advantage of all available expertise, a minimum of two field monitoring missions will be organized jointly each year by at least 2 UN agencies within each DRG. The M&E technical coordination group will prepare standardized field monitoring tools so that missions can be as useful and results-driven as possible.

## **UNDAF** Evaluation

The external and independent UNDAF Evaluation, which is scheduled for mid 2014, aims to assess the relevance, efficiency, effectiveness, impact and sustainability of the UN system's contribution, as described in the UNDAF. Together with the UNDAF extended review, the findings from the evaluation will guide the UNCT's analytical contribution and the strategic planning of the final year of the present UNDAF 2012-2015 and the subsequent UNDAF.

The interagency M&E technical coordination group will be in charge of the technical preparation and follow-up on the external evaluation in close collaboration with national partners and stakeholders, who will play a critical role in the conduction of the evaluation exercise and the validation of the results.

#### UNDAF Database

In order to allow the UN System to review and report more systematically across all UN agencies, the M&E technical coordination group, led by the Resident Coordinator's Office (RCO), will set up a database based on DI Monitoring software (simplified version of DevInfo) for monitoring the programmatic and financial implementation of the joint programme. The database will capture progress towards UNDAF outcome and output indicators' annual targets and will also facilitate coherent reporting on Government systems. It will be available online and accessible to all UN Mozambique staff as well as governmental, development and implementing partners.

#### 5.1.3. Reporting on Government System

The increased use of, and alignment with, national systems is a key commitment of the Paris Declaration on Aid Effectiveness, and the subsequent Accra Agenda for Action. In view of strengthening the use country systems, all development partners in Mozambique, including the UN, have committed to ensure that external funds are duly reported through e-Sistafe, on the Government's planning, budgeting and execution instruments, namely the State Budget, and Quarterly Execution Reports. In order to facilitate the predictability of external funds, all development partners provide indicative funding commitments to inform medium-term fiscal planning through the Medium Term Expenditure Framework (MTEF). Transparency and predictability of aid, including vertical funds, will also be improved through a more systematic provision of aid information to the Government-run ODAMOZ database for external aid.

#### Moving UN Aid On-System

While not yet fully using Government systems, the UNCT Mozambique has decided, as an intermediate step, to integrate all funds transferred to Ministries' account under the UNDAF Action Plan 2012-2015 on-budget and on-report after some valuable pilot experiences by some UN agencies over the past years. This approach implies that UN funds in support of Government programmes will be systematically registered in the national public financial management (PFM) system and included in the MTEF, the State budget and Quarterly Budget Execution reports.

As the UN financing (with the exception of contributions to common funds) is not channeled to the Sector Ministries or Provinces through the Government's treasury account (off-CUT), the UN funds are not captured automatically by the national PFM system e-SISTAFE. Being on-budget and on-report therefore requires that the UN will report separately on UN-funded activities to the Government for the inclusion into the financial management instruments. In order to ensure coherence between what is included in the national plans, national budgets and State Accounts reports, related data reporting will need to be done continuously, in a timely manner using the correct format.

Within the next UNDAF cycle, the UN Mozambique will adopt an incremental approach for registering project aid on-system. In a first phase, only funds that are transferred to Government institutions will be registered on budget. At a later stage, the UNCT will assess the feasibility of registering also other types of project aid on budget.

The adopted approach will lead to the achievement of the indicator 3 of the Paris Declaration about alignment with national systems. It will facilitate to increase transparency and policy coherence by enabling the Government of Mozambique to set priorities for the use of internal funds and establish an overall strategic budget allocation based on a full view of all activities and relevant costing.

## Reporting on ODAMOZ

ODAMOZ is an online database that enables to track the UN, and other partners, projects and programs in the country: where they are operating, who finances them, how much are they spending and which organization implements them, among others. Information in ODAMOZ will be harmonized between agencies as much as possible and be based on information already reported to Government counterparts as part of the planning and registration on-budget processes:

- projects in ODAMOZ will be based on joint plans with Implementing Partners, using the same projects as for registration on-budget
- in ODAMOZ UN Agencies will use common project number for all agencies involved (easier search and interrelation of contributions), using the same project code for projects registered on-budget
- in ODAMOZ UN Agencies will use the total amount by project as defined in joint plans with IPs

# 5.2. UN COORDINATION AND MANAGEMENT STRUCTURES

The UNDAF and UNDAF Action Plan 2012-2015 will be implemented under the direction of the UNDAF Steering Committee (SC) co-chaired by the Minister of Foreign Affairs and Cooperation and the UN Resident Coordinator. The UN Country Team (UNCT) led by the Resident Coordinator will be the highest internal decision making body for the UN. The overall UN interventions in the country will be guided by the Delivering as One principles and the UNCT Code of conduct. Specific strategic frameworks and programmes will guide interventions in areas geared towards increasing efficiency and effectiveness, limiting duplications, and aiming at reducing transactions costs.

The UNDAF SC will provide the strategic and policy orientation for the implementation of the UNDAF, approve any changes to the UNDAF proposed by the UNCT to adjust to changing needs to reach specific outcomes, and allocate One Fund funds. The UNDAF SC will review progress on achieving the UNDAF results, and provide guidance on matters pertaining to UNDAF planning and implementation, its alignment with national development priorities, and its coordination with donor support. It will be composed of three permanent Government members namely the Ministry of Foreign Affairs and Cooperation (MINEC), the Ministry of Planning and Development (MPD), the Ministry of Finance (MF) with line Ministries participating on rotational basis. The UN will be represented by two permanent members namely the Resident Coordinator and the Administrative Agent with other Heads of Agency participating on rotational basis.

The UNDAF SC will convene three (3) times a year and on an Ad Hoc basis as deemed appropriate. The initial session at the beginning of the year will assess the results of the previous year and take note of the annual plan for the year on course. The two middle year sessions will focus on monitoring activities and fund allocation. The UNDAF SC will be supported by a joint Government-UN Secretariat. The Government secretariat is expected to include technical staff from MINEC, MPD and Finance while the UN will be represented by the RCO coordination staff.

The **UNCT** will be responsible for directing the UNDAF planning, implementation and monitoring processes in line with the recommendations and decisions of the SC and the UN global commitments. The UNCT will also be responsible for implementing the Resource Mobilization Strategy (RMS) and to coordinate the preparation and submission of One Fund allocation proposals to the SC in accordance with the Allocation Criteria ToRs. Under the leadership of the Resident Coordinator the Country Team will be composed of Heads of Agency and representatives of Non-Resident Agencies (NRAs) endowed with full decision making powers. As members of the UNCT, HoAs as well as NRA representatives leading the Development Results Groups (DRGs) will have additional responsibilities of representing their programme areas at the UN Country Team. Inter-Agency group chairs will be ex-officio members.

International development partners (Donors) will have a consultative role in the management and implementation of the UNDAF. The consultative role will cover mainly policy, programme and resource mobilization matters. The TNCG will consist of high-level representatives of Government, three from aid coordinating Ministries and two from line Ministries, international donor community in Mozambique and the UN system.

For purposes of ensuring continuity and consistency in the delivering of the UNDAF, the members of the Tripartite National Consultative Group (TNCG) from Government and from the UN will be the same members of the UNDAF Steering Committee.

The **TNCG** will be co-chaired by the Ministry of Foreign Affairs and the UN Resident Coordinator supported by a joint UN (RCO) MINEC secretariat. The frequency and timeline of meetings will be determined by the TNCG at its first meeting. With no decision making mandate, recommendations of the TNCG will be tabled for analysis and decision of the Steering Committee.

Besides being implementing partners (IPs), the civil society will have a consultative role in the management of the UNDAF. Represented by the Civil Society Advisory Committee (CSAC) platform composed of 25 nationwide Civil Society networks, the committee will be co-chaired by a nominated CS coordinator and the UN Resident Coordinator. All UN Agencies Representatives will be members of the committee.

The **CSAC platform** will have at least two regular meetings with the Country Team preferably at the beginning and in the middle of the year to discuss the planning, monitoring and programme results. Additional consultative meetings will be planned as needed. With no decision making mandate, recommendations of the CSAC will be tabled for analysis and decision of the Steering Committee.

## 5.3. COMMITMENTS OF THE GOVERNMENT

The Government will support the UN system agencies' efforts to raise funds required to meet the needs of this UNDAF Action Plan and will cooperate with the UN system agencies including: encouraging potential donor Governments to make available to the UN system agencies the funds needed to implement unfunded components of the programme; endorsing the UN system agencies' efforts to raise funds for the programme from the private sector both internationally and in Mozambique; and by permitting contributions from individuals, corporations and foundations in Mozambique to support this programme which will be tax exempt for the Donor.

Cash assistance for travel, stipends, honoraria and other costs shall be set at rates commensurate with those applied in the country, but not higher than those applicable to the United Nations system.

A standard Fund Authorization and Certificate of Expenditures (FACE) report, reflecting the activity lines of the annual work plan (AWP), will be used by Implementing Partners to request the release of funds, or to secure the agreement that the relevant UN organization will reimburse or directly pay for planned expenditure. The Implementing Partners will use the FACE to report on the utilization of cash received. The Implementing Partner shall identify the designated official(s) authorized to provide the account details, request and certify the use of cash. The FACE will be certified by the designated official(s) of the Implementing Partner.

Cash transferred to Implementing Partners should be spent for the purpose of activities and within the timeframe as agreed in the annual work plans (AWPs) only.

Cash received by the Government and national NGO Implementing Partners shall be used in accordance with established national regulations, policies and procedures consistent with international standards, in particular ensuring that cash is expended for activities as agreed in the annual work plans (AWPs), and ensuring that reports on the utilization of all received cash are submitted to the relevant UN organization within six months after receipt of the funds. Where any of the national regulations, policies and procedures are not consistent with international standards, the UN system agency financial and other related rules and system agency regulations, policies and procedures will apply.

In the case of international NGO/CSO and IGO Implementing Partners cash received shall be used in accordance with international standards in particular ensuring that cash is expended for activities as agreed in the annual work plans (AWPs), and ensuring that reports on the full utilization of all received cash are submitted to the relevant UN organization within six months after receipt of the funds.

To facilitate scheduled and special audits, each Implementing Partner receiving cash from UN will provide UN system agency or its representative with timely access to:

- all financial records which establish the transactional record of the cash transfers provided by the UN Organization, together with relevant documentation;
- all relevant documentation and personnel associated with the functioning of the Implementing Partner's internal control structure through which the cash transfers have passed.

The findings of each audit will be reported to the Implementing Partner and each UN Organization. Each Implementing Partner will furthermore:

- Receive and review the audit report issued by the auditors.
- Provide a timely statement of the acceptance or rejection of any audit recommendation to the UN Organization that provided cash so that the auditors include these statements in their final audit report before submitting it to the relevant UN organization.
- Undertake timely actions to address the accepted audit recommendations.

Report on the actions taken to implement accepted recommendations to the UN system agencies on a quarterly basis.

# 7. FINANCIAL RESOURCES AND RESOURCE MOBILIZATION STRATEGY

## 6.1. COMMON BUDGETARY FRAMEWORK FOR THE UNDAF ACTION PLAN

The common budgetary framework or total estimated financial resources required for implementing the UNDAF action plan (2012-15) is 722 million USD. Out of these 249 million USD or 35 percent of the total budget are regular resources and the remaining **473 million USD** will have to be mobilised. Out of the three UNDAF focus areas, the social focus area constitutes more than half of the UNDAF action plan budget. The economic focus area is second largest with 31 percent of overall budget and the governance focus area making up 13 percent.

## Summary UNDAF Common Budgetary Framework<sup>6</sup>

| Core/   | Non-core  | To be     | Total | % of Grand |
|---------|-----------|-----------|-------|------------|
| Regular | available | mobilized | TOtal | total      |

<sup>&</sup>lt;sup>6</sup> These are estimated amounts, and actual amounts will depend on availability of UN system agencies resources and contributions from funding partners. Also, because of differences in agency financial procedures and systems, some agencies do not make a difference between regular or non regular resources.

| Outcome 1   | 29,980,000  | 6,550,000  | 35,618,000  | 72,148,000  | 10% |
|-------------|-------------|------------|-------------|-------------|-----|
| Outcome 2   | 20,418,000  | 1,170,000  | 28,239,000  | 49,827,000  | 7%  |
| Outcome 3   | 9,465,000   | 13,690,000 | 82,198,500  | 105,353,500 | 15% |
| Economic    | 59,863,000  | 21,410,000 | 146,055,500 | 227,328,500 | 31% |
| Outcome 4   | 49,872,000  | 45,422,000 | 219,378,000 | 314,672,000 | 44% |
| Outcome 5   | 13,735,000  | 8,530,000  | 65,050,000  | 87,315,000  | 12% |
| Social      | 63,607,000  | 53,952,000 | 284,428,000 | 401,987,000 | 56% |
| Outcome 6   | 17,892,000  | 2,180,000  | 14,690,000  | 34,762,000  | 5%  |
| Outcome 7   | 7,725,000   | 970,000    | 10,780,000  | 19,475,000  | 3%  |
| Outcome 8   | 17,936,000  | 4,000,000  | 17,150,000  | 39,086,000  | 5%  |
| Governance  | 43,553,000  | 7,150,000  | 42,620,000  | 93,323,000  | 13% |
| GRAND TOTAL | 167,023,000 | 82,512,000 | 473,103,500 | 722,638,500 |     |

All in all 22 agencies will contribute and participate in delivering the UNDAF action plan. UNICEF followed by WFP and UNDP are the three largest agencies from a financing point of view of the UNDAF (close to 50 percent).

| Agency    | Core/Regular | Non-core<br>available | To be<br>mobilized | Total       |
|-----------|--------------|-----------------------|--------------------|-------------|
| FAO       | 2,216,000    | 8,400,000             | 38,230,000         | 48,846,000  |
| IFAD      | 39,050,000   | -                     | -                  | 39,050,000  |
| ILO       | 200,000      | 1,580,000             | 7,746,000          | 9,526,000   |
| IOM       | -            | 1,770,000             | 4,790,000          | 6,560,000   |
| ITC       | 192,000      | -                     | 1,339,000          | 1,531,000   |
| OHCHR     | -            | 20,000                | 100,000            | 120,000     |
| UNAIDS    | 4,800,000    | 1,000,000             | 1,760,000          | 7,560,000   |
| UNCDF     | 2,900,000    | 2,700,000             | 4,700,000          | 10,300,000  |
| UNCTAD    | -            | 100,000               | 750,000            | 850,000     |
| UNDP      | 24,650,000   | 8,800,000             | 37,550,500         | 71,000,500  |
| UNEP      | 610,000      | 70,000                | 6,500,000          | 7,180,000   |
| UNESCO    | 5,369,000    | 3,160,000             | 9,005,000          | 17,534,000  |
| UNFPA     | 14,450,000   | 17,012,000            | 20,270,000         | 51,732,000  |
| UNHABITAT | 320,000      | 2,060,000             | 7,620,000          | 10,000,000  |
| UNHCR     | 10,140,000   | 2,700,000             | 5,300,000          | 18,140,000  |
| UNICEF    | 57,250,000   | 17,400,000            | 141,570,000        | 216,220,000 |
| UNICRI    | -            | 290,000               | 410,000            | 700,000     |
| UNIDO     | 1,496,000    | -                     | 10,542,000         | 12,038,000  |
| UNV       | 120,000      | -                     | -                  | 120,000     |
| UNWOMEN   | 1,100,000    | -                     | 3,250,000          | 4,350,000   |
| WFP       | -            | 4,120,000             | 133,691,000        | 137,811,000 |
| WHO       | 2,130,000    | 11,330,000            | 38,080,000         | 51,540,000  |

#### 6.2. HARMONIZED APPROACH TO CASH TRANSFERS (HACT)

By the end 2011, four agencies were using the Harmonized Approach to Cash Transfers (HACT). Many UN agencies are committed to introduce HACT, and ideally all UN agencies will apply the HACT approach by the end of 2015 including specialized and non-resident agencies as the main mechanism for cash transfers. The HACT Task Force will provide guidance and support to all UN agencies that adopt HACT on in its implementation.

The HACT macro-assessment, which preceded the formulation of the UNDAF 2012-2015, provides the information about the overall capacity level of national institutions in Mozambique in the areas of financial management, procurement, M&E as well as HR and project management.

All cash transfers to an Implementing Partner are based on the annual work plans (AWPs) agreed between the Implementing Partner and the UN system agencies. These cash transfers can be made by the UN system agencies using the following modalities:

1. Cash transferred directly to the Implementing Partner:

a. Prior to the start of activities (direct cash transfer), or

- b. After activities have been completed (reimbursement);
- 2. Direct payment to vendors or third parties for obligations incurred by the Implementing Partners on the basis of requests signed by the designated official of the Implementing Partner;
- 3. Direct payments to vendors or third parties for obligations incurred by UN system agencies in support of activities agreed with Implementing Partners.

Direct cash transfers shall be requested and released for programme implementation periods not exceeding three months. Reimbursements of previously authorized expenditures shall be requested and released quarterly or after the completion of activities. The UN system agencies shall not be obligated to reimburse expenditure made by the Implementing Partner over and above the authorized amounts.

Following the completion of any activity, any balance of funds shall be refunded or programmed by mutual agreement between the Implementing Partner and the UN system agencies.

In case of direct cash transfer or reimbursement, the UN system agencies shall notify the Implementing Partner of the amount approved by the UN system agencies and shall disburse funds to the Implementing Partner upon submission of signed FACE form.

In case of direct payment to vendors or third parties for obligations incurred by the Implementing Partners on the basis of requests signed by the designated official of the Implementing Partner; or to vendors or third parties for obligations incurred by the UN system agencies in support of activities agreed with Implementing Partners, the UN system agencies shall proceed with the payment upon submission of signed FACE form claiming these charges.

The UN system agencies shall not have any direct liability under the contractual arrangements concluded between the Implementing Partner and a third party vendor.

Cash transfer modalities, the size of disbursements, and the scope and frequency of assurance activities depend on the findings of the review of the public financial management capacity in the case of a Government Implementing Partner, and of an assessment of the financial management capacity of the non-UN Implementing Partner. The HACT micro-assessment is being done by a qualified consultant

through the One UN LTA, and the new round of assessments will be done at the beginning of the new programming cycle.

Implementing Partners agree to cooperate with the UN system agencies for monitoring all activities supported by cash transfers and will facilitate access to relevant financial records and personnel responsible for the administration of cash provided by the UN system agencies. To that effect and in addition to the programmatic monitoring activities highlighted under chapter 5.1.2., Implementing Partners agree to the following:

- 1. Periodic on-site reviews and spot checks of their financial records by the UN system agencies or their representatives. As per HACT joint assurance plan, spot checks and onsite reviews are conducted depending on the risk level of Implementing Partners.
- 2. Special or scheduled audits. Each UN organization, in collaboration with other UN system agencies (where so desired and in consultation with the respective coordinating Ministry) will establish an annual audit plan, giving priority to audits of Implementing Partners with large amounts of cash assistance provided by the UN system agencies, and those whose financial management capacity needs strengthening.

The audits will be commissioned by the UN system agencies and undertaken by private audit services.

Where the UN system agencies and other UN system agency provide cash to the same Implementing Partner, programme monitoring, financial monitoring and auditing will be undertaken jointly or coordinated with those UN system agencies.

#### 6.3. **RESOURCE MOBILISATION STRATEGY**

To continue delivering support to the Government of Mozambique, the UN requires an effective and coherent approach for mobilising resources, backed by necessary accountability and reporting mechanisms. The resource mobilisation plan outlines the main routes for the UN to explore and important guidelines for how to achieve this aim.

**Overall approach:** the UN in Mozambique will be active, innovative and flexible towards mobilizing resources while committing to maintain a coordinated, transparent and collective approach. To be successful the UN will have to work not only for the immediate and short term needs, but also invest in meeting medium to long term requirements.

To meet the overall approach, the UN will engage in the following key activities:

- 1. Promote funds for results preferably general multiyear support to the UNDAF results through the One fund
- 2. Maintain strong and trustworthy donor relations
- 3. Expand outreach and inclusive engagement with development partners, including emerging donors and the private sector
- 4. Adhere to the UN Code of Conduct
- 5. Produce evidence based, timely and well formulated proposals
- 6. Provide quality reporting and monitoring
- 7. Establish common contribution management system

The overall responsibility for UNDAF resource mobilization rests with the UN Resident Coordinator. As the leader and the main voice for the UN, RC will represent and coordinate the common interests of the

UN Mozambique, including mobilization of funds. Hence, strategic decisions and plans for mobilizing funds will not be made without the involvement of the RC.

Under the guidance of the RC and UNCT, thematic resource mobilization will be under the responsibility and accountability of the DRG conveners. That could be developing proposals for thematic funds and building partnerships and relations with key actors within the area. The DRG conveners will keep colleagues updated on the actions and align with general principles and strategic directions.

Agencies will also mobilize resources, from agency global and regional funds, as well as locally where agencies are encouraged to seek opportunities where they exist as long as they are consistent with the UNDAF and the UNDAF Action Plan, including the agreed roles and responsibilities.

## 6.4. ONE FUND

A major shift in the new UNDAF and its related management structure is the strong focus on results. The outcomes and outputs are the central focus of the One Fund. The UN will therefore promote: 1) the One Fund as the preferred modality for channelling funds to UN agencies; 2) multiyear and predictable funding; and 3) un-earmarked funding for attaining UNDAF expected results. This is in line with the Paris Declaration and the objectives of the DaO process. However, because not all donors are able to give support in this way, the UN will provide a range of options. A core principle, however, is that funds channelled through the One Fund cannot be earmarked to a single agency. Earmarking to sectors, specific results or groups of results, for example, would be possible as long as this did not implicitly lead to earmarking to a single agency. Agencies would also continue to receive funds directly, as they do now. However, agencies are under the obligation to report all of these to the UNCT and include them in the Common Budgetary Framework.

## 8. OTHER PROVISIONS

In the event of any significant change in the situation requiring a change in objectives or a need to extend the duration and scope of the planned programme components, the Government will make a formal request to the UN system agencies through the Representatives of each of the UN system agencies and an appropriate amendment to this UNDAF Action Plan will be negotiated.

In the event of a failure by one party to fulfill any of its obligations under this UNDAF Action Plan:

- (a) where the defaulting party is one of the UN system agencies, the Government may either (i) suspend the discharge of its own obligations vis-à-vis the defaulting party by giving written notice to that effect to the defaulting party or (ii) terminate the UNDAF Action Plan vis-à-vis the defaulting party by giving written notice of sixty (60) days to the defaulting party; and
- (b) where the defaulting party is the Government, the UN system agency as to which the Government has defaulted, either alone or together with all other UN system agencies, may either (i) suspend the discharge of its own obligations by giving written notice to that effect to the defaulting party or (ii) terminate the UNDAF Action Plan by giving written notice of sixty (60) days to the defaulting party.

Any dispute between the Government and an UN system agency shall be resolved in accordance with the provisions of that Organization's basic agreement with the Government as referred in Part 2 of this UNDAF Action Plan. Any dispute among the UN system agencies shall be resolved exclusively among the UN system agencies through approaches identified in the UNDG-endorsed dispute resolution mechanism.

The Government will honour its commitments in accordance with the provisions of the cooperation and assistance agreements outlined in chapter 3. The Government shall apply the provisions of the Convention on the Privileges and Immunities of the United Nations agencies to the Agencies' property, funds, and assets and to its officials and consultants. In addition the Government will accord to the Agencies and their officials and to other persons performing services on behalf of the Agencies, the privileges, immunities and facilities as set out in the cooperation and assistance agreements between the Agencies and the Government. The Government will be responsible for dealing with any claims, which may be brought by third parties against any of the Agencies and its officials, advisors and agents. None of the Agencies nor any of their respective officials, advisors or persons performing services on their behalf will be held responsible for any claims and liabilities resulting from operations under the cooperation and assistance agreements, except where it is mutually agreed by Government and a particular Agency that such claims and liabilities arise from gross negligence or misconduct of that Agency, or its officials, advisors or persons performing services.

- (a) Nothing in this Agreement shall imply a waiver by the UN or any of its Agencies or Organizations of any privileges or immunities enjoyed by them or their acceptance of the jurisdiction of the courts of any country over disputes arising of this Agreement.
- (b) Nothing in or relating to this document will be deemed a waiver, expressed or implied, of the privileges and immunities of the United Nations and its subsidiary organs, including WFP, whether under the Convention on the Privileges and Immunities of the United Nations of 13th February 1946, the Convention on the Privileges and Immunities of the Specialized Agencies of 21st November 1947, as applicable, and no provisions of this Note Verbale or any Institutional Contract or any Undertaking will be interpreted or applied in a manner, or to an extent, inconsistent with such privileges and immunities.

IN WITNESS THEREOF the undersigned, being duly authorized, have signed this UNDAF Action Plan on this day 7<sup>th</sup> of December 2011, in Maputo, Mozambique.

#### ANNEX 1: UNDAF OUTPUT MATRIX INCLUDING BUDGETARY FRAMEWORK

#### Economic Area

| National Priorities:  |                                      |                      |                   |           |                |                      |          |          |            |
|-----------------------|--------------------------------------|----------------------|-------------------|-----------|----------------|----------------------|----------|----------|------------|
| Outputs               | Indicators, Baselines and targets    | Sources of           | Risks and         | Implement | UN             | Indicative resources |          |          |            |
|                       |                                      | verification         | assumptions       | ing       | Agencies       | Total                | Core/    | Other    | Funding    |
|                       |                                      |                      |                   | partners  |                |                      | regular  | resou    | gap        |
|                       |                                      |                      |                   |           |                |                      |          | rces     |            |
| UNDAF outcome 1:      |                                      |                      |                   |           |                |                      |          |          |            |
| Output 1.1            | Indicator 1: Agrarian Statistics     | Target:              |                   | MINAG     |                |                      |          |          |            |
| MINAG, MP, MIC and    | Master Plan in place.                | Agrarian             |                   | MP        | FAO            | 1,200                | 500      | 200      | 500        |
| SETSAN formulate      |                                      | Statistics           |                   | MIC       |                |                      |          |          |            |
| food security and     | Baseline: No (2011)                  | Master Plan          |                   | INE       | PMA            | 2,660                | 0        | 0        | 2,660      |
| production policies,  | Target: Yes (2015)                   | in place –<br>MINAG. |                   | SETSAN    |                |                      |          |          |            |
| strategies and plans  |                                      | WIINAG.              |                   |           | IFAD           | 3,000                | 3,000    | 0        | 0          |
| based on harmonized   | Indicator 2: Number of annual Food   | Baseline/Targ        | -                 |           |                |                      |          |          |            |
| and disaggregated     | and Nutritional Security assessments | et: Food and         |                   |           | PNUD           | 1,000                | 600      | 0        | 400        |
| statistics            | at provincial and national level.    | Nutritional          |                   |           |                | 100                  | 0        | 0        | 100        |
|                       |                                      | Security             |                   |           | <u>UNWOMEN</u> | <u>100</u>           | <u>0</u> | <u>0</u> | <u>100</u> |
|                       | Baseline: 3 (national level) (2011)  | assessments          |                   |           | TOTAL          | 7,960                | 4,100    | 200      | 3,660      |
|                       | Target: 3 (national level), 5        | – SETSAN.            |                   |           | IUIAL          | 7,500                | 4,100    | 200      | 3,000      |
|                       | (provincial level) (2015)            |                      |                   |           |                |                      |          |          |            |
|                       |                                      |                      |                   |           |                |                      |          |          |            |
|                       |                                      |                      |                   |           |                |                      |          |          |            |
| Output 1.2            | Indicator 1: Total number of Farmer  | FAO, IFAD            |                   | MINAG     |                |                      |          |          |            |
| Small farmers use     | Field Schools (EMC) graduated.       | and MINAG            | Assumptions:      | MINED     | FAO            | 28,900               | 700      | 3,200    | 25,000     |
| improved agricultural |                                      | reports              | Availability of   | OSC       | ·              |                      |          |          | <u> </u>   |
| techniques in a       | Baseline: 230 (2011)                 |                      | agricultural farm |           | IFAD           | 9,000                | 9,000    | 0        | 0          |
| sustainable way       | Target: 3,300 (2015)                 |                      | workers from      |           |                |                      |          |          |            |

|   | Indicator 2: % of women members<br>of the schools<br>Baseline: 50% (2011)<br>Target: 65% (2015)  | FAO, IFAD<br>and MINAG<br>reports   | MINAG to<br>receive training<br>in the EMC<br>methodology<br>Stability of<br>prices of<br>agricultural<br>products |   | TOTAL                                | 37,900                                       | 9,700                                 | 3,200            | 25,000                            |
|---|--|---|--|---|--------------------------------------|--|---------------------------------------|------------------|-----------------------------------|
| Output 1.3<br>Small farmers use<br>improved handle and<br>storage techniques for<br>the reduction of<br>agricultural post<br>harvest losses | Indicator 1 : Number of smallholder<br>farmers trained on improved post<br>harvest techniques (desegregated by<br>gender) that store their produce in<br>improved storages.<br>Baseline: 1,000 (2011)<br>Target: 5,000 (2015)<br>Indicator 2: Number of small-scale<br>farmers trained on improved post-<br>harvest techniques (desegregated by<br>gender) that supply level A maize and<br>pulses to WFP and other buyers.<br>Baseline: 6,000 (2011)<br>Target: 30,000 (2015) | FAOWFP,<br>IFAD and<br>MINAG<br>reports<br>FAO,WFP,<br>IFAD and<br>MINAG<br>reports | Assumptions:<br>Access facilities<br>for farmers to<br>materials to<br>construct<br>improved<br>granaries          | MINAG<br>MIC<br>OSC                               | FAO<br>PMA<br>IFAD<br>UNIDO<br>TOTAL | 2,000<br>588<br>6,000<br>200<br><b>8,788</b> | 0<br>0<br>6,000<br>30<br><b>6,030</b> | 0<br>0<br>0<br>0 | 2,000<br>588<br>0<br>170<br>2,758 |
| Output 1.4<br>Rural community<br>members, particularly<br>women, know their<br>land rights  | Indicator 1: Number of communities<br>with the assistance of paralegals are<br>informed about their land rights.<br>Baseline: 70 (2009)<br>Target: 130 (2015)  | FAO, UNFPA<br>and MINAG<br>reports  | Assumptions:<br>Paralegals with<br>capacity to<br>communicate in<br>local languages<br>Local chiefs                | MINJUS<br>(CFJJ)<br>MAE<br>(DNPDR)<br>MMAS<br>OSC | FAO<br>IFAD<br>FNUAP                 | 2,300<br>250<br>1,270                        | 0<br>250<br>550                       | 0<br>            | 0<br>670                          |

|  | Indicator 2: Number of rural<br>communities' women informed<br>about their land rights.<br>Baseline: 50 (2011)<br>Target: 100 (2015)  | FAO, UNFPA<br>and MINAG<br>reports   | ready to allow<br>an increased<br>participation of<br>women   |                           | TOTAL                         | 3,820                                  | 800                              | 1,850          | 1,170                             |
|--|---|--|---|---------------------------|-------------------------------|--|----------------------------------|----------------|-----------------------------------|
| Output 1.5<br>Artisanal fisherman<br>and fish traders use<br>improved techniques<br>to increase and<br>improve, in a<br>sustainable way, the<br>quantity and quality of<br>fish products | Indicator 1: Number of artisanal<br>fishermen and seafood traders<br>benefitting from the market of first<br>sell.<br>Baseline: 5,000 fishermen and 330<br>traders (2011)<br>Target: 45,000 fishermen and 2,500<br>traders (2015) | PROPESCA<br>and IFAD<br>reports, FAO<br>and Minstry<br>of Fisheries<br>reports | Assumptions:<br>Access facility<br>by a portion of<br>fishermen to<br>materials and<br>fishing<br>equipment<br>Fish merchants<br>with access<br>facilities to<br>equipment and<br>materials to fish<br>processing and<br>conservation | MP/IDPPE<br>MP/INAQU<br>A | FAO<br>IFAD<br>UNIDO<br>TOTAL | 4,200<br>9,300<br>200<br><b>13,700</b> | 0<br>9,300<br>20<br><b>9,320</b> | 0<br><br>1,300 | 2,900<br>0<br>180<br><b>3,080</b> |

| UNDAF Outcome 2:                        |   |                             |   |                           |        |                     |                  |        |        |
|---|---|-----------------------------|---|---------------------------|--------|---------------------|------------------|--------|--------|
| Output 2.1<br>Selected Micro, Small     | Indicator 1: % of beneficiary MSMEs that have secured contracts based on                      | Baseline/Targ<br>et : IPEME | Assumptions:  | MIC (DNI,<br>INNOQ        | ΟΙΤ    | 2,400               | 0                | 0      | 2,400  |
| and Medium<br>Enterprises (MSMEs) in    | the inclusive business approach.  | Report                      | Policies and strategies that                            | IPEME, IPEX)<br>MITUR     | FNUAP  | 500                 | 200              | 0      | 300    |
| 5 poorest provinces<br>adopt market and | Baseline: 0% (2011)<br>Target: 30% (2015)   |                             | enable the<br>development of<br>MPMEs                   | (INATUR)<br>LEDAs<br>CSOs | UNCTAD | 850                 | 0                | 100    | 750    |
| value chain- oriented<br>management and | Indicator 2: % of beneficiary MSMEs   | Target : M&E<br>Annual      | operational in<br>the five                              |                           | PNUD   | 7,000               | 1,000            | 0      | 6,000  |
| business practices                      | that operationalize their respective<br>business plans due to inclusive<br>business approach. | Report -<br>UNIDO           | provinces <b>Risks:</b> Limited                         |                           | UNESCO | 500                 | 100              | 0      | 400    |
|   | Baseline: 0% (2011)   |                             | markets and<br>elevated                                 |                           | UNIDO  | 3,392               | 0                | 0      | 3,392  |
|   | Target: 75% (2015)  |                             | product costs   |                           | ACNUR  | <u>2,439</u><br>500 | 0                | 0<br>0 | 2,439  |
|   | Indicator 3: % of sales increase of the beneficiary MSMEs.                                    |                             | Weak<br>infrastructures<br>limit the Access<br>to wider |                           |        | 464                 | <u>350</u><br>64 | 0      | 400    |
|   | Baseline: TBD<br>Target: 40% (2015)   |                             | markets   |                           | TOTAL  | 16,440              | 1,504            | 100    | 16,440 |
|   |   |                             |   |                           |        |                     |                  |        |        |

| Output 2.2<br>MSMEs in the five<br>poorest provinces have<br>access to effective<br>market models and<br>information systems                   | Indicator 1: % of MSMEs that<br>quarterly receive the provincial<br>business and market information<br>bulletin in the five provinces.<br>Baseline: %<br>Target: %<br>Indicator 2: % of MSMEs with regular<br>contributions to the bulletins in the<br>five provinces.<br>Baseline: %<br>Target: %  | Provincial<br>information<br>bulletins<br>about<br>business and<br>markets<br>Provincial<br>information<br>bulletins<br>about<br>business and<br>markets | Assumptions:<br>Existence of<br>appropriate<br>infrastructures<br>for the<br>dissemination of<br>information at<br>local level   | IDPP<br>SIMA<br>MIC<br>MPD<br>MITUR<br>LEDAs<br>CSOs | PNUD<br>UNIDO<br>UNESCO<br>PMA<br>IFAD<br>ITC<br>TOTAL | 1,050<br>3,702<br>410<br>1,084<br>11,500<br>539<br><b>19,535</b> | 650<br>742<br>360<br>0<br>11,500<br>64<br><b>14,066</b> | 0<br>0<br>620<br>0<br>0<br>620 | 400<br>2,960<br>50<br>464<br>0<br>475<br><b>4,849</b> |
|--|---|--|--|--|--|--|---|--------------------------------|---|
| Output 2.3<br>Selected MFIs provide<br>increasingly inclusive<br>micro-financial<br>products in line with<br>the needs of<br>vulnerable groups | Indicator 1: % of beneficiary MSMEs<br>that pay fully their microcredit.<br>Baseline: 70% (2011)<br>Target: 95% (2015)<br>Indicator 2: % of beneficiary PSFs at<br>the provincial level that reach<br>operational self –sufficiency<br>(profitable).<br>Baseline: 0% (2011)<br>Target: 75% (2015)<br>Indicator 3: % of beneficiary MSMEs<br>that at least use one financial<br>product during the UNDAF cycle.<br>Baseline: 0% (2011) | Reports of<br>beneficiary<br>IMFs<br>Reports of<br>beneficiary<br>IMFs<br>Reports of<br>beneficiary<br>IMFs  | Assumptions:<br>Clarification of<br>the leadership<br>role in<br>microfinance<br>between the<br>Ministry of<br>Finance and<br>MAE<br>Microfinance<br>strategy<br>adopted by the<br>Government<br>Risks: Existence<br>in the market of<br>financial<br>products that do<br>not comply with<br>good practices<br>in microfinance | MAE-DNPDR<br>MF<br>MMAS                              | OIT<br>FNUAP<br>PNUD<br>UNCDF<br>ACNUR<br>TOTAL        | 600<br>400<br>2,000<br>3,600<br>250<br><b>5,950</b>              | 0<br>100<br>1,000<br>1,600<br>150<br><b>2,350</b>       | 0<br>0<br>0<br>0<br>50         | 550<br>300<br>1,000<br>2,000<br>100<br><b>3,550</b>   |

|   | Target: 100% (2015)   |                         |  |        |        |       |       |     |       |
|---|---|-------------------------|--|--------|--------|-------|-------|-----|-------|
| Output 2.4                                | Indicator 1: % of Employment  | MITRAB                  |  | MICULT |        |       |       |     |       |
| MITRAB and key                            | Technicians trained on gender issues  | reports                 | Assumptions:                                     | MITUR  | OIT    | 880   | 0     | 0   | 880   |
| Ministries have the                       | at the workplace and decent   |                         | Key Ministries                                   | MTRAB  |        |       |       |     |       |
| know-how to                               | employment principles.  |                         | engaged in the                                   | MINAG  | UNICEF | 2,400 | 1,000 | 300 | 1,100 |
| operationalize gender<br>sensitive decent | Baseline: 0% (2011)<br>Target: 100% (2015)                                    |                         | adoption and<br>implementation<br>of decent work | MIC    | OIM    | 240   | 0     | 0   | 240   |
| employment policies<br>and strategies in  |   |                         | policies and<br>strategies which                 |        | UNESCO | 215   | 65    | 50  | 100   |
| coordination with<br>other relevant       | <b>Indicator 2:</b> Number of policy papers, key economic ministries (need to | Policy and strategy     | are sensitive to gender                          |        | ITC    | 528   | 64    | 0   | 464   |
| stakeholders                              | identify these ministries) that incorporate decent employment.                | officially<br>published | -  |        | TOTAL  | 4,263 | 1,129 | 350 | 2,784 |
|   | Baseline: 0 (2011)<br>Target: 5 (2015)  |                         |  |        |        |       |       |     |       |

| Output 2.5            |                                       | Reports of | Assumptions:                 | MITRAB |        |          |       |    |       |
|-----------------------|---------------------------------------|------------|------------------------------|--------|--------|----------|-------|----|-------|
| MITRAB and MINED      | Indicator 1: % of vocational training | Employment | The existence of             | MINED  | ОІТ    | 1,120    | 0     | 0  | 1,120 |
| institutionalized a   | graduates that are absorbed by the    | Centres    | a adequate                   |        |        | <u> </u> |       |    |       |
| competency-based      | market.                               |            | structures to                |        | UNIDO  | 629      | 629   | 0  | 0     |
| vocational training   |                                       |            | operationalize               |        |        |          |       |    |       |
| curricula in priority |                                       |            | competency                   |        | UNESCO | 140      | 40    | 50 | 50    |
| sectors               | Baseline: N/E (2011)                  |            | base vocational              |        |        |          |       |    |       |
|                       | <b>Target:</b> 60% (2015)             |            | training                     |        | ACNUR  | 750      | 500   | 0  | 250   |
|                       |                                       |            | curriculum                   |        |        |          |       |    |       |
|                       |                                       |            |                              |        | FAO    | 1,000    | 200   | 0  | 800   |
|                       | Indicator 2: Number of schools that   | MINED      |                              |        |        | <u> </u> |       |    |       |
|                       | offer vocational training modules.    | reports    | Risks:                       |        | TOTAL  | 3,639    | 1,369 | 50 | 2,220 |
|                       | <b>P I</b> 200                        |            | Constrained<br>labour market |        |        | -,       | _,    |    | _,    |
|                       | Baseline:200                          |            | labour market                |        |        |          |       |    |       |
|                       | Target: 500                           |            |                              |        |        |          |       |    |       |
|                       |                                       |            |                              |        |        |          |       |    |       |
|                       |                                       |            |                              |        |        |          |       |    |       |
|                       |                                       |            |                              |        |        |          |       |    |       |
|                       |                                       |            |                              |        |        |          |       |    |       |
|                       |                                       |            |                              |        |        |          |       |    |       |
|                       |                                       |            |                              |        |        |          |       |    |       |
|                       |                                       |            |                              |        |        |          |       |    |       |
|                       |                                       |            |                              |        |        |          |       |    |       |

| UNDAF Outcome 3:  |   |   |  |  |   |  |   |   |   |
|---|---|---|--|--|---|--|---|---|---|
| Output 3.1<br>INGC and MICOA have<br>an operational policy<br>and regulatory<br>framework for<br>effective coordination<br>and implementation of<br>Disaster Risk<br>Reduction and Climate<br>Change Adaptation | Indicator 1: Number of construction<br>codes relevant to Climate and<br>Disaster risks improved, updated<br>and/or completed with adequate<br>regulations and policies.<br>Baseline: 0 (2011)<br>Target: 3 (2015)<br>Indicator 2: Legislation and<br>regulation of the disaster<br>management and National Action<br>Plan for the Climate Changes<br>approved and under implementation.<br>Baseline: No (2011)<br>Target: Yes (2015)<br>Indicator 3: Gender is present in the<br>policies, strategies, plans, reports<br>and budgets (new and revised) of<br>INGC and MICOA.<br>Baseline: Limited (2011)<br>Target: In all documents related to<br>DRR and AMC (2015) | Mozambique<br>Republic<br>Bulletin.<br>Target:<br>Qualitative<br>Study- UN<br>WOMEN | Risks:<br>Institutional<br>reform process<br>results in<br>unexpected<br>changes in<br>mandates<br>Assumptions:<br>Clear<br>commitment<br>from MICOA<br>and INGC in the<br>integrated<br>promotion of<br>RRD and AMC | INGC<br>MICOA                          | PNUD<br>UNICEF<br>OMS<br>UN<br>WOMEN<br>ONUSIDA<br>UN<br>HABITAT<br>TOTAL | 3,813<br>300<br>1,000<br>1,200<br>160<br>898.6<br><b>7,371.6</b> | 1,890<br>0<br>0<br>350<br>0<br>60<br><b>2,300</b> | 400<br>0<br>200<br>0<br>0<br>30<br><b>630</b> | 1,523<br>300<br>800<br>850<br>160<br>808.6<br>4,441.6 |
| <i>Output 3.2</i><br>Local communities<br>participate actively in<br>risk reduction activities<br>and natural resources<br>management in<br>districts at risk   | Indicator 1: Number of community<br>risk reduction and natural resources<br>management committees created<br>and officially registered.<br>Baseline: 10 CGRN created; 6<br>legalized (2010)<br>Target: 80 (2015)  | Target: PES<br>Annual<br>Review - MPD   | Assumptions:<br>Local<br>committees<br>efficiently<br>consulted by the<br>administration<br>and involved in<br>the decision  | MINAG<br>INGC<br>MICOA<br>NGOs<br>CBOs | PMA<br>PNUD<br>FAO  | 900<br>16,719<br>3,100<br>3,750                                  | 0<br>2,470<br>300<br>15                           | 0<br>4,744<br>0<br>0                          | 900<br>9,505<br>2,800<br>3,735                        |

|  |  |  | making process<br><b>Risks:</b><br>Lack of<br>leadership in<br>the local<br>committees   |                        | UNIDO<br>OIM<br>FNUAP<br>UNESCO<br>UN<br>HABITAT<br>UNEP<br>TOTAL | 1,500<br>160<br>80<br>1,243.6<br>6,000<br><b>33,452.6</b>  | 0<br>60<br>0<br>50<br>0<br><b>2,895</b>      | 0<br>0<br>0<br>30<br>0<br>4,774             | 1,500<br>100<br>80<br>1,240<br>6,000<br><b>25,783.6</b> |
|--|--|--|--|------------------------|---|--|--|---|---|
| <i>Output 3.3</i><br>MINAG, INGC and<br>MICOA have an<br>information<br>management and<br>monitoring systems for<br>disasters, natural<br>resources use and<br>environment<br>integrated | Indicator 1: Number of early-warning<br>and national monitoring (climate,<br>agrarian, environment and disasters)<br>reports timely produced, based on<br>credible and correct data per year.<br>Baseline: 2/year (2011)<br>Target: 6/year (2015)<br>Indicator 2: Environment and<br>disaster risk national database<br>available and desegregated up to<br>district level.<br>Baseline: No (2011)<br>Target: Yes (2015) | Target : Early-<br>warning and<br>agriculture<br>season<br>monitoring<br>reports -<br>MINAG;<br>Early-warning<br>and<br>monitoring<br>reports - INGC | Assumptions:<br>Early-warning<br>Information on<br>advanced<br>warning reaches<br>and is utilized by<br>decision makers<br>Risks: Sectors of<br>the Government<br>with no capacity<br>to maintain<br>internal<br>connections<br>(TIC) necessary<br>in the system | MINAG<br>INGC<br>MICOA | PMA<br>PNUD<br>FAO<br>UN<br>HABITAT<br>UNESCO<br>TOTAL            | 1,733<br>6,020<br>1,700<br>360.6<br>200<br><b>10,013.6</b> | 0<br>2,260<br>220<br>50<br>0<br><b>2,530</b> | 0<br>400<br>1,330<br>0<br>0<br><b>1,730</b> | 1,733<br>3,360<br>150<br>310.6<br>200<br><b>5,753.6</b> |

|   | Indicator 3: % of provinces<br>implementing the natural resources<br>information management systems.<br>Baseline: 0% (2011)<br>Target: 30% (2015) | Target:<br>MINAG<br>Annual<br>Report |                               |                       |               |          |     |       |          |
|---|---|--------------------------------------|-------------------------------|-----------------------|---------------|----------|-----|-------|----------|
| Output 3.4  | Indicator 1: % of communities with  | Target: INGC                         | Assumptions:                  | MAE                   |               |          | -   |       |          |
| Communities in  | needs assessments 72 hours after an emergency has occurred.   | Annual<br>Report                     | Existent<br>structures can    | MINAG<br>MISAU        | PMA           | 27,770   | 0   | 0     | 27,770   |
| disaster prone areas<br>effectively benefit<br>from emergency | Baseline: 0% (2011)   | Report                               | be improved<br>and            | MMAS                  | PNUD          | 4,000    | 0   | 0     | 4,000    |
| preparedness,   | <b>Target:</b> 100% (2015)  |                                      | incremented                   | MINT                  | FAO           | 1,000    | 0   | 0     | 1,000    |
| humanitarian<br>assistance and early                          |   |                                      | Contingency<br>Plan available | MICOA<br>MOPH<br>CBOs | UNICEF        | 300      | 0   | 0     | 300      |
| recovery actions  |   |                                      | including the                 | NGOs                  | OIM           | 800      | 0   | 800   | 0        |
|   | Indicator 2: % of disaster prone districts with rapid response teams  | Target:<br>Response to               | Operational<br>Plan           |                       | OMS           | 10,000   | 0   | 2,000 | 8,000    |
|   | (COE and health).<br>Baseline: 69% (2010)   | emergencies<br>report –<br>INGC.     | <b>Risks:</b> Limited         |                       | UN<br>HABITAT | 943.6    | 40  | 30    | 903.6    |
|   | <b>Target:</b> 85% (2015)   |                                      | data analysis                 |                       | FNUAP         | 140      | 40  | 0     | 100      |
|   |   |                                      | High magnitude<br>disaster    |                       | ACNUR         | 800      | 0   | 800   | 0        |
|   | Indicator 3: % of timely identified<br>needs (food, non-food items) of the<br>affected people and covered   | Target: HCT-<br>UN Report            |                               |                       | UNEP          | 400      | 400 | 0     | 0        |
|   | according to the international norms,<br>desegregated by type, sex and age.   |                                      |                               |                       | TOTAL         | 46,153.6 | 480 | 3,600 | 42,073.6 |
|   | Baseline: 30%<br>Target: 100  |                                      |                               |                       |               |          |     |       |          |

| <i>Output 3.5</i><br>Policy and regulatory<br>framework for       | Indicator 1: Number of land<br>utilization (provincial and district<br>level) plans approved | Target:<br>Annual<br>Report - | Risks:<br>Institutional<br>reform process             | MINAG<br>MICOA | FAO                   | 1,000                 | 150       | 570                | 280                   |
|---|--|-------------------------------|---|----------------|-----------------------|-----------------------|-----------|--------------------|-----------------------|
| sustainable<br>management of<br>natural resources<br>strengthened | Baseline: 6 (2011) (TBC)<br>Target: 30 (2015)  | місоа                         | results in the<br>unexpected<br>change of<br>mandates |                | UN<br>HABITAT<br>PNUD | 553.6<br>4,608        | <u> </u>  | 0<br>2,316         | <u> </u>              |
|   |  |                               |   |                |                       | 1,420                 | 20        |                    | 1,400                 |
|   |  |                               |   |                | UNEP<br>TOTAL         | 780<br><b>8,362.1</b> | <br>1,260 | 70<br><b>2,956</b> | 500<br><b>4,146.1</b> |

## Social Area

| · · · · · ·  | ent Priorities or Goals:   |  |  |                              |                |                   |                                     |                                |                    |
|--|--|--|--|------------------------------|----------------|-------------------|-------------------------------------|--------------------------------|--------------------|
| Outputs  | Indicators, baselines and targets  | Sources of verification  | Risks and<br>assumptions                             | Implemen<br>ting<br>partners | UN<br>agencies | Indicati<br>Total | ve resourd<br>Core<br>resourc<br>es | ces<br>Extra-<br>budge<br>tary | To be<br>mobilized |
| UNDAF Outcome 4  |  |  | •  | •                            |                |                   |                                     |                                |                    |
| Output 4.1<br>MOPH ensures   | <b>1.</b> Number of cities that implement the intervention strategy for informal                       | Half-year<br>report of the<br>Council of                         | <b>Risk</b> :<br>Populational<br>growth exceeds      | MOPH,<br>MISAU               | UNICEF         | 6,800             | 2,000                               | C                              | 4,800              |
| quality in planning<br>and management<br>of sustainable<br>water supply, | settlements.<br>Baseline: 0 (2010)<br>Target: 5 (2015)   | Ministers on<br>the<br>implementati<br>no of the                 | service<br>availability<br>Assumption:               | MINED<br>MICOA               | UN<br>HABITAT  | 3,500             | 0                                   | 1,500                          | 2,000              |
| sanitation services<br>and human<br>settlements based<br>on strategic    |  | intervention<br>strategy in<br>informal<br>settings              | Will and<br>commitments<br>from the<br>Government in | NGOs/CB<br>Os<br>Private     | OMS            | 5,000             | 0                                   | 1,000                          | 4,000              |
| alliances  |  |  | view of the<br>prioritization of<br>the water sector | Sector                       | TOTAL          | 15,30<br>0        | 2,000                               | 2,500                          | 10,800             |
|  | 2. Percentage of physical and<br>financial execution of water<br>and sanitation plans and<br>budget.   | Relatório de<br>Execução<br>Orçamental<br>(REO) -<br>Ministry of | and sanitation                                       |                              |                |                   |                                     |                                |                    |
|  | Baseline: financial : < 50%,<br>physical: <30% (2011)<br>Target: physical and<br>financial> 90% (2015) | Finance and<br>PRONASAR<br>Annual<br>Implementati                |  |                              |                |                   |                                     |                                |                    |

|   |  | on Financial<br>Report –<br>National<br>Water<br>Directorate<br>(DNA) |   |                                 |        |            |       |       |        |
|---|--|---|---|---------------------------------|--------|------------|-------|-------|--------|
| Output 4.2:<br>Vulnerable groups  | <u>Indicator - 1</u> : Number of new<br>users with access to<br>improved water supply (at  | Joint Annual<br>Review<br>report –                                    | Assumption:<br>Political                                      | MOPH<br>FIPAG<br>MISAU          | UNICEF | 30,20<br>0 | 6,000 | 6,000 | 18,200 |
| have access to<br>safe water supply<br>and sanitation<br>infrastructures in | rural and peri-urban areas) in<br>6 targeted provinces.  | National<br>Water<br>Directorate                                      | commitment to<br>ensure the<br>intersectorial<br>coordination | MINED<br>MICOA<br>NGOs/CB<br>Os | ACNUR  | 750        | 550   | 0     | 200    |
| rural and peri-<br>urban areas of<br>targeted<br>provinces                  | <u>Baseline (</u> 2010):<br>1)Global:<br>Rural:9.1 M<br>Urbano:4.4 M<br>Total:13.5 M<br>2)Provinces:<br>Manica: (Rural 855,200)<br>Sofala: (Rural 770,700)<br>Tete: (Rural 983,000)<br>Nampula: (Rural 1,3 M)<br>Gaza: (Rural 731,900)<br>C.Delgado: (Rural 972,500)<br><u>Targets (</u> 2015):<br>1)Global:<br>Rural:12.6 M | (DNA).  | (MOPH, MISAU,<br>MICOA, MINED)                                | Private<br>Sector               | TOTAL  | 30,95<br>0 | 6,550 | 6,000 | 18,400 |
|   | Urbano: 6.2 M<br>Total:18.9M   |   |   |                                 |        |            |       |       |        |

|   | Urban: 4.8M<br>Total: 13.2M<br>2)Provinces:<br>Manica: (>200.000)<br>Sofala:(>200.000)<br>Tete: (>200.000)<br>Nampula:(>50.000)<br>Gaza:(>50.000)<br>C.Delgado:(>50.000) |   |   |                          |        |       |     |     |       |
|---|--|---|---|--------------------------|--------|-------|-----|-----|-------|
| Output 4.3:<br>MMAS in<br>collaboration with                            | <ol> <li>Number of meetings of<br/>the National Council of<br/>Basic Social Security</li> </ol>  | Baseline/Targ<br>et: National<br>Institute of<br>Social | Assumption:<br>Effective  | MMAS<br>INAS<br>INAR     | PMA    | 800   | 0   | 0   | 800   |
| other key sectors<br>manages and<br>coordinates a<br>sustainable social | Baseline: 0 (2011)<br>Target: 3 per year (2015)  | Assistance<br>annual report                             | participation of<br>all key actors in<br>the National<br>Council of Basic | SETSAN<br>CEDSIF<br>OSCI | UNICEF | 4,280 | 280 | 600 | 3,400 |
| protection<br>programme in a<br>more integrated<br>manner.              | 2. Number of programmes<br>designed/revised in<br>agreement with ENSSB<br>ensuring the<br>collaboration of other   | Baseline/Targ<br>et: National<br>Institute of<br>Social | Social Security   |                          | OIT    | 700   | 0   | 300 | 400   |
|   | sectors and their<br>programmes  | Assistance<br>annual report                             |   |                          | TOTAL  | 5,780 | 280 | 900 | 4,600 |
|   | Baseline: 2 (2011)<br>Target: 7 (2015)   |   |   |                          |        |       |     |     |       |
|   | <ol> <li>% of increase of<br/>investment in Basic Social<br/>Security through the<br/>State Budget and the<br/>SWAP</li> </ol>   | Baseline/Targ<br>et: Annual<br>PES report-<br>MPD       |   |                          |        |       |     |     |       |

|  | Baseline: 0% (2011)<br>Target: 100% (2015)  |  |   |                      |        |            |       |       |        |
|--|---|--|---|----------------------|--------|------------|-------|-------|--------|
| Output 4.4:  | <ol> <li>Number of quarterly<br/>reports produced by</li> </ol>   | Baseline/Targ<br>et: National  | Assumptions:<br>Continuous  | MMAS<br>INAS<br>INAR | OIT    | 1,250      | 0     | 530   | 720    |
| MMAS<br>operationalises at<br>all levels the                                 | INAS on the<br>programmatic and<br>financial status of the  | Institute of<br>Social<br>Assistance   | availability of<br>trainers at<br>decentralized   | MF<br>MPD            | РМА    | 15,00<br>0 | 0     | 3,500 | 11,500 |
| instruments and<br>mechanisms for a<br>more efficient and<br>expanded social | Social Security<br>programmes using the<br>new information and<br>management system   | annual report  | level<br>Good<br>communication  |                      | UNICEF | 9,540      | 1,320 | 900   | 7,320  |
| protection<br>programme  | Baseline: 0 (2011)<br>Target: 4 (2015)  |  | between INAS<br>and CEDSIF  |                      | ACNUR  | 880        | 680   | 0     | 200    |
|  | <ol> <li>Number of families<br/>receiving assistance<br/>through new or revised<br/>programmes in<br/>implementation</li> </ol> | Baseline/Targ<br>et: National<br>Institute of<br>Social<br>Assistance<br>annual report | Appropriation of<br>these<br>mechanisms by<br>the different<br>sectors and<br>different |                      | TOTAL  | 26,67<br>0 | 2,000 | 4,930 | 19,740 |

|   | Baseline: 257,754 (2011)<br>Target: 690,512 (2015)  |  | territorial levels<br>(including<br>communities)                              |                         |        |            |       |       |        |
|---|---|--|---|-------------------------|--------|------------|-------|-------|--------|
|   | <ul> <li>3. % of beneficiaries of<br/>Basic Social Security<br/>whose cases are<br/>monitored and<br/>complemented with<br/>support services</li> <li>Baseline: 0% (2011)<br/>Target: 60% (2015)</li> </ul> | Baseline/Targ<br>et: National<br>Institute of<br>Social<br>Assistance<br>annual report |   |                         |        |            |       |       |        |
| Output 4.5-   | Indicator 1 Primary school<br>(EP2, thus including EP1)<br>completion rate,   | Target:<br>Education<br>Statistics –   |   | MINED<br>MIOPH,         | UNESCO | 1,640      | 490   | 450   | 700    |
| Education<br>Institutions in<br>partnership with  | disaggregated by sex, in selected districts.  | Educational<br>Achievement<br>Year N-1 –   | Assumptions:  | MISAU,<br>MMAS,<br>MIN, |        |            |       |       | 23,000 |
| communities<br>apply a holistic<br>approach in the  | <u>Baseline</u><br>EP2 / total: 49,6% (2010);<br>EP2 / girl (total): 45,4%  | Ministry of<br>Education<br>and mid-   | Will and commitment by  | MINJUS,<br>NGOs         | UNICEF | 28,00<br>0 | 3,000 | 2,000 |        |
| implementation of<br>quality education<br>services,<br>particularly to the<br>most vulnerable | (2010);<br>EP2 / boy(total): 53,9%<br>(2010)<br><u>Target</u><br>EP2 / total: 59,6% (2015);   | term and<br>final<br>evaluation<br>reports   | the Government<br>to accept and<br>implement<br>reforms and<br>multisectorial |                         | FNUAP  | 800        | 100   | 200   | 500    |
| groups in the selected districts.   | EP2 / girl (total): 55,4%<br>(2015);  | Target:  | alliances   |                         |        |            |       |       |        |

|   | EP2 / boy (total): 63,9%<br>(2015)   | Statistical<br>Reports of   |   |                    | OMS    | 230        | 30    | 0     | 200    |
|---|--|---|---|--------------------|--------|------------|-------|-------|--------|
|   | <u>Indicator 2</u> % of schools with<br>at least five basic<br>components integrated and<br>functioning according to the   | District<br>Offices for<br>Education<br>(SDEJT)   |   |                    | ACNUR  | 1,080      | 880   | 0     | 200    |
|   | quality standards established<br>in selected districts.  |   |   |                    | PMA    | 25,40<br>0 | 0     | 0     | 25,400 |
|   | Baseline : 0% (2011)<br><u>Target</u> 75% (2015)<br><u>Indicator 3</u> % of children<br>(disaggregated by sex)<br>enrolled in primary education<br>(EP1 or EP2) receiving school<br>meals in selected districts. | Target:<br>Documentary<br>evidence<br>from schools,<br>Statistical<br>reports of<br>Districts<br>Offices for<br>Education,<br>Youth and<br>Technology |   |                    | TOTAL  | 57,15<br>0 | 4,500 | 2,650 | 50,000 |
|   | <u>Baseline</u> 195,500 (2011)<br><u>Target</u> – 300.000 (2015)   |   |   |                    |        |            |       |       |        |
| Output 4.6-<br>Ministry of<br>education has                 | Indicator 1% of primary schools in selected  | Target:<br>Special  | Assumptions:  | MINED<br>INDE, UP, | UNESCO | 1,597      | 592   | 110   | 895    |
| standards and<br>mechanisms for<br>the<br>implementation of | provinces/districts<br>complying with national<br>school quality standards   | Survey of the<br>Ministry of<br>Education on<br>the quality   | Measure and<br>disseminate the<br>results relevant<br>to the quality of | UEM,<br>MMAS       | UNICEF | 9,800      | 7,800 | 0     | 2,000  |

| quality education   |   | standards in                                  | teaching /  |                                  | FNUAP  | 1,100               | 300   | 100    | 700    |
|---|---|---|---|----------------------------------|--------|---------------------|-------|--------|--------|
| services at all   |   | schools                                       | learning;   |                                  |        |                     |       |        |        |
| levels  | Baseline:0 % (2011)   |   |   |                                  | OMS    | 170                 | 20    | 0      | 150    |
|   | Target: 50% (2015)Indicator 2% of primaryschool in-service teachers                               | Baseline/Targ<br>et: Ministry<br>of Education | Commitment by<br>the Government<br>in the inclusion<br>of results from                            |                                  | PMA    | 800                 | 0     | 0      | 800    |
|   | trained following the revised<br>national teacher training<br>curriculum in selected<br>districts | statistics on<br>teacher<br>training          | tested models<br>and good<br>practices<br>acquired in the<br>implementation                       |                                  | TOTAL  | 13,46<br>7          | 8,712 | 210    | 4,545  |
|   | Baseline: 0% (2011)<br>Target: 70% (2015)   |   | of integrated<br>programmes in<br>the policies and<br>sectoral<br>strategies at<br>national level |                                  |        |                     |       |        |        |
| Output 4.7:<br>MISAU improves                             | 1.% of contraceptives needs<br>plan funded by the State<br>Budget/PROSAUDE II                     | Baseline:<br>Monitoring                       | <b>Assumptions</b> :<br>The pillars of  | <b>Governme</b><br>nt –<br>MISAU | UNFPA  | 22,00<br>0          | 2,120 | 12,000 | 7,880  |
| human resources,<br>health financing,<br>procurement/sup  | Baseline: 0% (2010)<br>Target: 10 % (2015)  | plan of<br>Family<br>Planning                 | the health<br>system required<br>to provide   | <b>NGOs</b><br>TEBA              | UNICEF | 8,400               | 2,100 | 750    | 5,550  |
| ply chain<br>management and<br>leadership for the         |   | strategy-<br>MISAU                            | adequate and<br>prioritized<br>services and   |                                  | WHO    | 4,700               | 700   | 1,000  | 3,000  |
| provision of<br>quality services,<br>particularly for the |   | Target:<br>Annual PES                         | health care to the populations  |                                  | OIM    |                     | 0     | 0      | 240    |
| most vulnerable<br>groups                                 |   | report- MPD                                   | Maintain Family<br>Planning as a  |                                  | TOTAL  | 240<br><b>35,34</b> | 4,920 | 13,750 | 16,670 |

|             | 2. % of districts with Weekly<br>Epidemiological Bulletins<br>timely sent to the central<br>level<br>Baseline: 85. % (2009)<br>Target:100 % (2015)  | Baseline:<br>Epidemiology<br>Department-<br>MISAU<br>Target: BES<br>report-<br>MISAU | key priority of<br>the SRH<br>Maintain the<br>APEs<br>programme as a<br>key priority to<br>improve health<br>at community<br>level |                   |     | 0     |   |       |       |
|-------------|---|--|--|-------------------|-----|-------|---|-------|-------|
|             | 3.% of provinces which<br>reported lack of 3DFC for TB<br>stock on the last day of the<br>quarter   | Baseline/Targ<br>et: CMCM<br>report-<br>MISAU  | <b>Risks</b> :<br>Weak<br>management,<br>M&E of the<br>programme<br>managers   |                   |     |       |   |       |       |
|             | <ul> <li>BASELINE: 27% (2010)<br/>Target: 100% (2015)</li> <li>4. Number of APEs trained<br/>and working in the<br/>country</li> <li>Baseline: 180 (2010)<br/>Target: 2,300 (2015)</li> </ul> | Baseline:<br>DEPROS<br>report<br>Target: APEs<br>Programmes<br>Report-<br>MISAU      | The number and<br>distribution of<br>human<br>resources<br>trained in<br>unnecessarily<br>specially at<br>decentralized<br>level   |                   |     |       |   |       |       |
| Output 4.8: | 1. Percentage of children vaccinated against  | Baseline:<br>QAD- MISAU  | Assumptions:   | MISAU;<br>NGOs/CS | OMS | 3,000 | 0 | 1,000 | 2,000 |

| Health units in     | DPTHepBHib3                    | Target: DHS/ | All units of the  | 0       |        |       |       |       |        |
|---------------------|--------------------------------|--------------|-------------------|---------|--------|-------|-------|-------|--------|
| underserved         |                                | MICS- INE    | primary level     |         |        |       |       |       |        |
| districts increase  | Baseline: 71% (2010)           |              | implementing      |         | UNICEF | 14,00 | 3,500 | 1,250 | 9,250  |
| coverage of         | Target 90% (2015)              |              | AIDI              |         |        | 0     | ,     | ,     | ,      |
| preventive and      |                                | Baseline/    |                   |         |        |       |       |       |        |
| curative services   |                                | Target: DHS/ |                   |         |        |       |       |       |        |
| for children under  | 2. % of children from 0-59     | MICS- INE    |                   |         |        |       |       |       |        |
| five at primary,    | months with diarrhea in the    |              |                   |         |        |       |       |       |        |
| secondary and       | last two weeks who received    |              |                   |         | TOTAL  |       | 3,500 | 2,250 | 11,250 |
| tertiary health     | liquids and continued with     |              |                   |         | -      | 17,00 | 3,500 | 2,230 | 11,250 |
| care level.         | breastfeeding                  |              |                   |         |        | 17,00 |       |       |        |
|                     | C C                            |              |                   |         |        | Ŭ     |       |       |        |
|                     | Baseline: 46% (2008 MICS)      |              |                   |         |        |       |       |       |        |
|                     | Target: 65% (2015)             | Baseline:    |                   |         |        |       |       |       |        |
|                     |                                | QAD- MISAU   |                   |         |        |       |       |       |        |
|                     | 3. % of health facilities that |              |                   |         |        |       |       |       |        |
|                     | implement the AIDI strategy    | Target: PES  |                   |         |        |       |       |       |        |
|                     |                                | report-      |                   |         |        |       |       |       |        |
|                     | Baseline: 80% (2009) Target:   | MISAU        |                   |         |        |       |       |       |        |
|                     | 98% (2015)                     | 14113/10     |                   |         |        |       |       |       |        |
| Output 4.9:         | 1. Number of health units      | Baseline:    |                   | MISAU   |        |       |       |       |        |
|                     | that serve COEmB and           | QAD-         | Assumptions:      | NGOs/CS | FNUAP  | 8,000 | 1,760 | 1,600 | 4,640  |
| Health units in the | C/500.000 population in the    | MISDAU       | SSR is a priority | 0       |        |       |       |       |        |
| five most           |                                | Target: PES  | to MISAU and      |         |        |       |       |       |        |
| underserved         | last quarter                   | Report       | the               |         | OMS    | 3,270 | 200   | 1,270 | 1,800  |
| provinces increase  | Baseline: 3.8 (2009)           | (MPD)        | Development       |         |        | -     |       | -     |        |
| coverage, quality   | Target: 4/500.000 (2015)       |              | Partners of       |         | ·      |       |       | ·     |        |
| of integrated,      |                                |              | Cooperation       |         |        |       |       |       |        |
| gender sensitive    | 2. % of new patients using     | Baseline:    |                   |         | TOTAL  | 11,27 | 1,960 | 2,870 | 6,440  |
| services for        | new methods of family          | QAD-MISAU    | Main              |         |        | 0     | -     | -     |        |
| reproductive and    | · ·                            | Target: PES  | interventions of  |         |        |       |       |       |        |
| sexual health at    | planning                       | Report       | SSR/Maternal      |         |        |       |       |       |        |
| primary,            |                                | (MPD)        | Health            |         |        |       |       |       |        |

| secondary and   | Baseline 13.9% (2009)   |  | implemented  |  |  |  |
|-----------------|---|--|--------------|--|--|--|
| tertiary health | Target: 20% (2015)  |  | and expanded |  |  |  |
| care level.     | 3. % of pregnant women who<br>received at least 2 doses of<br>TIP<br>Baseline: 67% (2009)<br>Target: 90% (2015) | Baseline: SIS-<br>MISAU<br>Target: PES<br>Report<br>(MPD)<br>Baseline: |              |  |  |  |
|                 | 4. Coverage of post-birth consultations   | SIS- MISAU<br>Target: PES<br>Report                                    |              |  |  |  |
|                 | BASELINE: 70.3% (2010)  | (MPD)  |              |  |  |  |
|                 | Target: TBD (2015)  |  |              |  |  |  |

| morbidity that received preventive treatment  | diseases<br>department   | coordination of  | District  |  |   |  |  |   |
|---|--|--|---|--|---|--|--|---|
| preventive treatment  | diseases<br>department   | actors at the<br>central and<br>provincial levels  | Governme<br>nts;<br>Municipali  | nme OMS  | 8,400   | 1,100  | 1,520  | 5,780   |
| BASELINE (2010): Niassa:<br>52%;Zambezia:57%;Cabo   | Target:<br>Report of the   |  | ties  |  |   |  |  |   |
| Target (2015): 80% in all selected provinces  | Schistosomia<br>sis campaign-<br>MISAU   |  |   | TOTAL  | 14,00<br>0  | 2,500  | 2,020  | 9,480   |
|   |  |  |   |  |   |  |  |   |
| 2. Proportion of children<br>under 5 with confirmed<br>malaria that received malaria<br>treatment following the | Baseline/<br>Target: DHS/<br>MICS- INE   |  |   |  |   |  |  |   |
| hours upon beginning of<br>symptoms   |  |  |   |  |   |  |  |   |
| BASELINE: 23% (2008 MICS)<br>Target: 50% (2015)   |  |  |   |  |   |  |  |   |
| 3. Prevalence of risk factors<br>for chronic non transmittable<br>diseases (alcohol and<br>tobacco consumption) | Baseline/Targ<br>et: Steps 123<br>report<br>(evaluation  |  |   |  |   |  |  |   |
|   | 52%;Zambezia:57%;Cabo<br>Delgado:61%;Nampula:40%<br>Target (2015): 80% in all<br>selected provinces<br>2. Proportion of children<br>under 5 with confirmed<br>malaria that received malaria<br>treatment following the<br>national policy within 24<br>hours upon beginning of<br>symptoms<br>BASELINE: 23% (2008 MICS)<br>Target: 50% (2015)<br>3. Prevalence of risk factors<br>for chronic non transmittable<br>diseases (alcohol and | 52%;Zambezia:57%;Cabo<br>Delgado:61%;Nampula:40%<br>Target (2015): 80% in all<br>selected provincesReport of the<br>Schistosomia<br>sis campaign-<br>MISAU2. Proportion of children<br>under 5 with confirmed<br>malaria that received malaria<br>treatment following the<br>national policy within 24<br>hours upon beginning of<br>symptomsBaseline/<br>Target: DHS/<br>MICS- INEBASELINE: 23% (2008 MICS)<br>Target: 50% (2015)Baseline/Targ<br>et: Steps 123<br>report | BASELINE (2010): Niassa:<br>52%;Zambezia:57%;Cabo<br>Delgado:61%;Nampula:40%<br>Target (2015): 80% in all<br>selected provincesTarget:<br>Report of the<br>Schistosomia<br>sis campaign-<br>MISAU | BASELINE (2010): Niassa:       Target:       ties         52%;Zambezia:57%;Cabo       Report of the       schistosomia         Delgado:61%;Nampula:40%       sis campaign-       MISAU | BASELINE (2010): Niassa:<br>52%;Zambezia:57%;Cabo<br>Delgado:61%;Nampula:40%<br>Target (2015): 80% in all<br>selected provinces | BASELINE (2010): Niassa:       Target:       ties         52%;Zambezia:57%;Cabo       Report of the         Schistosomia       sis campaign-         MISAU       TOTAL         14,00       0 | BASELINE (2010): Niassa:       Target:       ties         52%;Zambezia:57%;Cabo       Report of the         Delgado:61%;Nampula:40%       Schistosomia         arget (2015): 80% in all       sis campaign-         selected provinces       MISAU | BASELINE (2010): Niassa:<br>52%;Zambezia:57%;Cabo<br>Delgado:G1%;Nampula:40%<br>Target (2015): 80% in all<br>selected provinces |

| Baseline:    | factors for             |  |  |  |  |
|--------------|-------------------------|--|--|--|--|
|              | 7%, Alcohol: NCD- MISAU |  |  |  |  |
| 38.2% (2005  | )                       |  |  |  |  |
| Target:      |                         |  |  |  |  |
| Tobacco: <15 |                         |  |  |  |  |
| <30% (2015)  |                         |  |  |  |  |
|              |                         |  |  |  |  |
|              |                         |  |  |  |  |
|              |                         |  |  |  |  |
|              |                         |  |  |  |  |
|              |                         |  |  |  |  |
|              |                         |  |  |  |  |
|              |                         |  |  |  |  |
|              |                         |  |  |  |  |
|              |                         |  |  |  |  |
|              |                         |  |  |  |  |
|              |                         |  |  |  |  |
|              |                         |  |  |  |  |

| Output 4.11:                            | 1. Mortality rate caused by   | Baseline/                |                               | MISAU  |          |               |       |       |        |
|---|-------------------------------|--------------------------|-------------------------------|--------|----------|---------------|-------|-------|--------|
|   | chronic malnutrition in       | Target:                  | Assumptions:                  | SETSAN | OMS      | 3,495         | 0     | 380   | 3,115  |
| MISAU and                               | children under 5              | Annual                   | Availability of               |        |          |               |       |       |        |
| SETSAN, in coordination with            |                               | report from<br>nutrition | transport                     |        | UNICEF   | 14,000        | 3,500 | 1,250 | 9, 250 |
| other partners,                         |                               | department-              |                               |        | UNICLI   | 14,000        | 3,300 | 1,230 | 5, 250 |
| secure access to                        | Baseline: 11.8% (2010)        | MISAU                    | Risks:                        |        |          |               |       |       |        |
| quality                                 | Target: ≤4% (2015)            |                          | Breakdown of                  |        |          |               |       |       |        |
| interventions for<br>nutrition and food |                               |                          | stocks due to the persistent  |        | UNESCO   |               |       |       |        |
| security for                            | 2. % of health centers that   |                          | error in the                  |        | UNESCO   | 3,175         | 975   | 450   | 1,750  |
| children and their                      | offer nutritional support for | Baseline/                | provision chain               |        |          |               |       |       |        |
| families.                               | pregnant and breastfeeding    | Target:                  | at MISAU                      |        | FAO      | 980           | 0     | 0     | 980    |
|   | women                         | Annual<br>report from    | including the<br>provision of |        |          |               |       |       |        |
|   |                               | nutrition                | products                      |        | –<br>WFP | -             | 0     | 0     | 23,582 |
|   | Baseline (2010): 0%;          | department-              |                               |        |          | 23,582        |       | 0     |        |
|   | Target: 2% (2015)             | MISAU                    |                               |        |          |               |       |       |        |
|   |                               |                          |                               |        | TOTAL    | -             | 4,475 | 2,080 | 38,677 |
|   | 3. % of children from 6 to 59 | Baseline/                |                               |        | TOTAL    | 45,232        |       |       |        |
|   | months who received 2 doses   | Target:                  |                               |        |          | <i>43,232</i> |       |       |        |
|   | of vitamin A                  | Annual                   |                               |        |          |               |       |       |        |
|   |                               | report from<br>nutrition |                               |        |          |               |       |       |        |
|   | Baseline (2010): 79%) Target: | department-              |                               |        |          |               |       |       |        |
|   | <u>&gt;</u> 85% (2015)        | MISAU                    |                               |        |          |               |       |       |        |
|   |                               |                          |                               |        |          |               |       |       |        |
|   | ·                             |                          |                               |        |          |               |       |       |        |
|   | 4. Number of districts        |                          |                               |        |          |               |       |       |        |
|   | implementing the minimum      | Baseline/                |                               |        |          |               |       |       |        |
|   | package of PAMRDC             | Target:                  |                               |        |          |               |       |       |        |

| (multisectoral action plan to<br>reduce chronic malnutrition)<br>Baseline: 0 (2011)<br>Target: 38 (2015) | Annual<br>report from<br>nutrition<br>department-<br>MISAU |  |  |  |  |
|--|--|--|--|--|--|
|  |  |  |  |  |  |

| Output 4.12:   | 1. % of TB patients   | Target:   | Assumption:                                | MISAU |        |        |       |      |        |
|--|---|---|--|-------|--------|--------|-------|------|--------|
|  | counseled and tested on   | Annual and  | Efficient                                  | CSO   | OMS    | 3,000  | 0     | 1,00 | 2,000  |
| MoH increases the<br>coverage of                               | HIV   | monthly<br>reports of                                     | coordination of                            |       |        |        |       | 0    |        |
| quality care,<br>treatment and                                 | <b>BASELINE:</b> (2008): 84%<br>Target: (2015) >=87%  | MISAU's HIV<br>department                                 | actors at the<br>central and<br>provincial |       | UNICEF | 7,000  | 1,750 | 625  | 4,625  |
| support services<br>for People Living<br>with HIV (PLHIV)      | <br>  |   | coordination<br>levels                     |       | UNAIDS | 400    |       | 200  | 200    |
| and TB patients, in<br>particular of those<br>with unmet needs | <b>2</b> . # of health unit at national level that offers ARV services                              | Target:<br>Annual and                                     |  |       | PMA    | 9,055  | 0     | 0    | 9,055  |
|  | according to the most<br>updated guidelines   | monthly<br>reports of<br>MISAU's HIV<br>department        |  |       | TOTAL  | 19,455 | 1,750 | 1,82 | 15,880 |
|  | BASELINE: (2010): 226 , from<br>which 222 also for children<br>(MISAU)<br>Target: (2015): TBD       |   |  |       |        |        |       | 5    |        |
|  | 3% of HIV+ and/or TB<br>malnourished with 15 and<br>more years that received<br>nutritional support | Target:<br>Annual and<br>monthly<br>reports of<br>MISAU's |  |       |        |        |       |      |        |
|  | BASELINE: ( 2010): 50%;<br>Target: 70% (2015)   | nutrition<br>department                                   |  |       |        |        |       |      |        |

| Output 4.13:<br>HIV prevention               | 1# and % of health units<br>with ANC that offers PMTCT                           | Target:<br>Annual and<br>monthly   | Risks:  | MISAU                               | OMS    | 3,495  | 0     | 380   | 3,115  |
|--|--|--|---|-------------------------------------|--------|--------|-------|-------|--------|
| institutions<br>provide quality              | according to the most<br>updated guidelines<br>(desegregated by provinces)       | reports of<br>MISAU's SMI  | Breakdown of stocks or errors   | DIM                                 | UNICEF | 7,000  | 1,750 | 625   | 4,625  |
| services, with<br>emphasis to<br>groups most | BASELINE: 919, 86% (2010),   | department   | in the<br>distribution of<br>medicines, tests   | MINT<br>MMAS                        | UNAIDS | 1,000  |       | 800   | 200    |
| vulnerable to HIV<br>infection               | MISAU<br>Target: 1,063, 100% (2015)  |  | and others  | CNCS                                | UNESCO | 3,175  | 975   | 450   | 1,750  |
|  | 2% pregnant women and children HIV+ that receive                                 | Target:<br>Annual and  | Inadequate<br>human   | MITRAB<br>MTC                       | FNUAP  | 1,262  | 0     | 262   | 1,000  |
| transmission                                 | prophylaxis to reduce vertical transmission                                      | monthly<br>reports of<br>MISAU's SMI<br>department<br>Target:<br>MISAU<br>annual<br>report | resources<br>respond to the<br>demand of<br>demanding<br>services<br>Insufficient<br>involvement of | ECOSIDA<br>SINTRAP                  | ОІТ    | 976    | 0     | 500   | 476    |
|  | BASELINE: MISAU, 60.5%<br>(women),   |  |   | MdN                                 | OIM    | 800    | 0     | 320   | 480    |
|  | 51% (children)* <sup>7</sup> (2010)<br>Target: 90%, women and<br>children (2015) |  |   | UGC<br>CSO<br>Youth                 | TOTAL  | 17,708 | 2,725 | 3,337 | 11,646 |
|  | 3.Number of men<br>circumcised disaggregated by<br>age and province              |  | families and communities  | Associatio<br>ns<br>TEBA<br>ASSOTSI |        |        |       |       |        |
|  | Baseline: 12,000 (2011)<br>Target: 250,000 (2015)                                |  |   | ADEL                                |        |        |       |       |        |
|  |  |  |   |                                     |        |        |       |       |        |

<sup>7</sup> Estas coberturas e target vao ser revistas por MISAU logo que o Impacto Demografico 2010 vai ser disponibilizado

\_\_\_\_

| 4. % of Young people ages<br>between 15-24 years<br>counseled and tested on HIV<br>( HTC and YFHS)<br>BASELINE: Women – 23.0%;                         | Target:<br>MISAU<br>annual<br>report   |  |
|--|--|--|
| Men – 10.0% (INSIDA 2010)<br>Target: TBD   | Target:  |  |
| 5. Ratio of condom available<br>according to the estimated<br>needs (disaggregated by<br>province and district)<br>BASELINE: 59.4% (2010)              | Reports from<br>MISAU and<br>CMAM<br>(centre of<br>drugs and<br>medical<br>assistance) |  |
| Target: 75% (2015)         6. Proportion of individuals who reported using condoms at last   | Target: IDS,<br>INCOME, INSI<br>DA   |  |
| intercourse (disaggregated by sex<br>and age group)<br>BASELINE: women 15-24 years<br>(45.2%) INSIDA (2009), Men 15-24<br>Years (43.5%); INSIDA (2009) |  |  |
| Target: Women: 65%, Men: 65%   |  |  |

|  | <ul> <li>(2015)</li> <li>7# of workers with Access to information for prevention and rights in the workplace</li> <li>BASELINE: 9,000 (2010) Target: 27,000 (2015)</li> </ul>   | Target:<br>Partners'<br>progress<br>reports  |   |  |                        |                              |                            |            |                              |
|--|---|--|---|--|------------------------|------------------------------|----------------------------|------------|------------------------------|
| Output 4.14<br>The governmental<br>HIV-coordination<br>body provides<br>effective<br>coordination of<br>the HIV/AIDS<br>multisectoral<br>national strategy<br>at central and<br>decentralized<br>levels. | <ul> <li>1. # of provinces and districts<br/>that have coordination multi-<br/>sectoral forum that includes<br/>Government and civil society<br/>organizations</li> <li>BASELINE: 2 (2011)<br/>Target: 7 (2015)</li> <li>2# of provincial ADN district<br/>committees that use the most<br/>updated monitoring systems on<br/>its reports</li> <li>BASELINE:<br/>Target: 40 Districts (2015)</li> <li>3% of budget funds available<br/>for the national response</li> <li>BASELINE: 39% (MEGAS) (2010)<br/>Target: TBD</li> </ul> | Target:<br>Annual<br>reports from<br>CNCS;<br>reports from<br>the sectors<br>Target:<br>Annual joint<br>evaluation<br>reports<br>Target:<br>Annual<br>report of<br>CNCS;<br>MEGAS;<br>Annual joint<br>evaluation | Assumptions:<br>Integration of<br>HIV and AIDS<br>issues in the<br>planning and<br>budgeting of<br>sectors<br><b>Risks</b> :<br>Interrupted flow<br>of information<br>and feeding of<br>the data system | CNCS,<br>MISAU<br>MF<br>MAE<br>MPD<br>CSO<br>Private<br>Sector | OMS<br>UNAIDS<br>TOTAL | 350<br>5,000<br><b>5,350</b> | 0<br>4,000<br><b>4,000</b> | 100<br>100 | 250<br>1,000<br><b>1,250</b> |

| reports |  |  |  |  |
|---------|--|--|--|--|
|         |  |  |  |  |

| Outputs   | Indicators, baselines and  | Sources of                                  | Risks and                      | Implementi                 | UN            | Indicative re | esources |  |                        |
|---|--|---|--------------------------------|----------------------------|---------------|---------------|----------|--|------------------------|
|   | targets  | verification                                | assumptions                    | ng partners                | agencies      | Total         | Core     | Extra-<br>budget<br>ary<br>resour<br>ces | To be<br>mobiliz<br>ed |
| UNDAF Outcome 5:  |  |   |                                |                            |               |               |          |  |                        |
| <b>Output 5.1</b> :<br>The most vulnerable<br>communities in            | Indicator -1: Percentage of population that uses improved sources of                                 | Households<br>survey (IOF)-<br>Institute of | Active local<br>Private Sector | MISAU<br>MINED<br>NGOs/CBO | UNICEF        | 11,000        | 2,000    | 1,500                                    | 7,500                  |
| targeted provinces<br>use effectively<br>water supply and<br>sanitation | drinking water (at rural and<br>peri-urban areas) in 6<br>targeted provinces.                        | Statistics                                  |                                | S<br>Sector<br>Privado     | UN<br>HABITAT | 1,500         | 0        | 500                                      | 1,000                  |
| infrastructures   | Baseline (2008 MICS):<br>Manica:32.0%<br>Sofala: 48%<br>Tete: 34.2%                                  |   |                                | Utentes &<br>Famílias      | OMS           | 3,000         | 0        | 1,000                                    | 2,000                  |
|   | Nampula: 43.1%<br>Gaza: 60.7%<br>C.Delgado:29.9%   |   |                                |                            | UNV           | 120           | 120      | 0  | 0                      |
|   | <u><b>Target</b></u> : tbd<br><u><b>Indicator -2:</b></u> Percentage of<br>population that uses safe | Households<br>survey (IOF)-<br>Institute of |                                |                            | TOTAL         | 15,620        | 2,120    | 3,000                                    | 10,500                 |

|  | sanitary facilities (at rural<br>and peri-urban areas) in 6<br>targeted provinces.<br>Baseline (2008 MICS):<br>Manica:14,2%<br>Sofala:22%<br>Tete:3,4%<br>Nampula:15,2%<br>Gaza:23,8%<br>C.Delgado: 5,6%<br>Target: tbd | Statistics                                    |   |                |        |        |       |       |        |
|--|---|---|---|----------------|--------|--------|-------|-------|--------|
| Output 5.2:<br>Social protection                               | 1. Number of children<br>accessing quality alternative<br>care services   | Baseline:<br>MMAS<br>currently                | <b>Assumptions</b> :<br>The guidance of                   | MMAS/INA<br>S  | PMA    | 26,000 | 0     | 0     | 26,000 |
| benefits for persons<br>suffering from social<br>and economic  | Baseline: N/A <sup>8</sup><br>Target:3,000 (2015)   | undertaking<br>assessment<br>Target:          | the beneficiaries<br>between the<br>programmes is         | INAR<br>MINED  | UNICEF | 14,700 | 1,500 | 0     | 13,200 |
| exclusion are<br>maximized with<br>complementary<br>assistance |   | MMAS<br>database on<br>institutional<br>care. | well<br>coordinated by<br>the different<br>institutions , | MISAU<br>MIJUS | ACNUR  | 4,330  | 2,530 | 1,000 | 800    |
|  | 2. Number of beneficiaries<br>accessing quality services of<br>psico-social and judicial<br>support and food assistance   | Baseline/Tar<br>get: MMAS,<br>WFP and         | particularly at<br>district level                         | MINT<br>MINAG  | 0IM    | 50     | 0     | 50    | 0      |

<sup>&</sup>lt;sup>8</sup> Baseline will only be available at the end of the year as a mapping process is currently underway

|  | in agreement with the<br>minimum prerequisites<br>Baseline: 160,950 (2010)<br>Target: 250,000 (2015)   | UNICEF<br>Annual<br>Reports                                | <b>Risks</b> :<br>Delays in the<br>allocation of<br>food and  | MAE<br>MPD                   | TOTAL  | 45,080 | 4,030 | 1,050 | 40,000 |
|--|--|--|---|------------------------------|--------|--------|-------|-------|--------|
|  | 3 . % of refugees and asylum<br>seekers with specific needs<br>that receive direct<br>assistance<br>Baseline: 85% (2010)<br>Target: 100% (2015)  | Baseline/Tar<br>get: MMAS<br>and INAR<br>annual<br>reports | monetary<br>transfers to<br>beneficiaries ,<br>affects<br>negatively<br>people's<br>motivation in<br>the programmes | MOPH<br>OSC                  |        |        |       |       |        |
|  | 4. Number of asylum seeker<br>children identified as<br>separated at the borders or<br>by the police for which the<br>"Best Interest<br>Determination" and family<br>tracing is applied<br>Baseline (2010): 0<br>Target (2015): 20 | Baseline/Tar<br>get: MMAS<br>and INAR<br>annual<br>reports |   |                              |        |        |       |       |        |
| Output 5.3 -<br>Communities have<br>access to integrated | Indicator 1<br>% of youth and adults (15-<br>65 years; disaggregated by<br>sex) completing the   | Baseline:<br>Ministry of<br>Education /                    | Expansion<br>services   | MINED<br>MISAU<br>MJD<br>CSO | UNESCO | 860    | 160   | 200   | 500    |
| and functional   | integrated literacty training  | National   | respond   | Associaçõe                   | FNUAP  | 800    | 200   | 100   | 500    |

| training<br>programmes for<br>education of young<br>people and adults in<br>the selected<br>districts. | programme in the selected<br>districts<br><u>Baseline</u><br>Total: 0% (2011);<br>Women: 0% (2011);<br>Men: 0% (2011)<br><u>Target</u><br>Total: 50% (2015)<br>Women: 50% (2015)<br>Men: 50% (2015)<br>Men: 50% (2015)<br><u>-</u><br><u>Indicator 2</u><br># of integrated and<br>functional education<br>programmes and initiatives<br>for youth and adults<br>established in the selected<br>districts<br><u>Baseline</u> :0<br><u>Target</u> : 5 | Directorate<br>for Literacy<br>and Adult<br>Education<br>(DNAEA)<br>Statistical<br>Reports<br>Target;MoE/<br>DNAEA mid-<br>term and<br>final<br>Evaluation<br>Reports<br>Target: Mid-<br>term and<br>final<br>Monitoring<br>and<br>evaluation<br>reports | adequately to<br>the growth of<br>the young<br>population | s de<br>Jovens.         | TOTAL  | 1,660 | 360   | 300   | 1,000 |
|--|--|--|---|-------------------------|--------|-------|-------|-------|-------|
| Output 5.4:  | 1. % of family units that use salt adequately iodated  | Baseline:MIC<br>S- INE<br>Target: IDS  | Assumptions:  | MISAU<br>MMAS<br>SETSAN | FNUAP  | 4,000 | 120   | 2,400 | 1,480 |
| Vulnerable groups in<br>selected provinces<br>know the main risk                                       | Baseline: 25% (2008)<br>Target: 80% (2015)   | and MICS<br>Baseline:MIC   | The creation of demand and the sensitization of           | MINED<br>MCJ<br>ONG     | UNICEF | 8,300 | 3,200 | 100   | 5,000 |

| factors related to<br>health, food security | 2. % of children under 6<br>months that receive         | S- INE<br>Target: IDS  | the<br>communities                         | OMS   | 1,010  | 30    | 380   | 600   |
|---|---|------------------------|--|-------|--------|-------|-------|-------|
| and nutrition.                              | exclusive breastfeeding<br>Baseline: 37% (2008) Target: | and MICS               | are fundamental interventions              | TOTAL | 12 210 | 2 250 |       |       |
|   | 60% (2015)  |                        |  | IOTAL | 13,310 | 3,350 | 2,280 | 7,080 |
|   | 3. % of family units with an                            | Baseline:MIC<br>S- INE | Political commitment to                    |       |        |       |       |       |
|   | aceptable quality in their<br>diet                      | Target: (IDS           | undertake the                              |       |        |       |       |       |
|   | Baseline: 40% (2009/10);                                | – MICS)                | PF Campaign<br>with messages               |       |        |       |       |       |
|   | Target: 60% (2015)                                      |                        | directed at                                |       |        |       |       |       |
|   |   | Baseline:MIC           | youth                                      |       |        |       |       |       |
|   | 4. % of youth (15-19 years)                             | S- INE                 |  |       |        |       |       |       |
|   | who are mothers or<br>pregnant of their first child     | Target: IDS –<br>MICS) | Continuity and leadership of               |       |        |       |       |       |
|   | (disaggregated by                                       | ,                      | the Government                             |       |        |       |       |       |
|   | urban/rural)  |                        | on the Geração<br>Biz programme            |       |        |       |       |       |
|   | Baseline: 41%; (Rural: 49%-                             |                        |  |       |        |       |       |       |
|   | Urban: 32%) (2008)<br>Target: National Rural: 35%-      |                        | <b>Risk:</b> Difficulties in guarantying a |       |        |       |       |       |
|   | Urban: 20% (2015)                                       |                        | change in                                  |       |        |       |       |       |
|   |   |                        | behavior in                                |       |        |       |       |       |
|   |   |                        | environments in which it is                |       |        |       |       |       |
|   |   |                        | necessary to                               |       |        |       |       |       |
|   |   |                        | initiate change                            |       |        |       |       |       |
|   |   |                        | of socio-cultural                          |       |        |       |       |       |
|   |   |                        | rules                                      |       |        |       |       |       |

| Output 5.5:<br>Selected                                    | 1 # of women and men 15<br>19 years that report to have<br>used condom on their first | Baseline:<br>INSIDA<br>(2009)      |  | MJD,<br>MINED,<br>MMAS     | UNICEF | 6,100  | 2,300 | 0     | 3,800 |
|--|---|------------------------------------|--|----------------------------|--------|--------|-------|-------|-------|
| communities adopt<br>socio-cultural norms<br>to reduce the | sexual intercourse<br>BASELINE: Women (23%)   | Target:<br>KAPB <sup>9</sup> Study | <b>Risk:</b> Difficulties in guarantying a     | MIJUT<br>CNCS<br>ARPAC/MIS | OMS    | 1,170  | 0     | 100   | 1,070 |
| vulnerability of girls<br>and women to be                  | Men (23%) (INSIDA)<br>Target: TBD   | IDS<br>INSIDA                      | change in<br>behavior in                       | AU (IMT)<br>TEBA<br>FBOs   | UNAIDS | 1,000  | 800   | 0     | 200   |
| infected by<br>HIV/AIDS                                    | 2.% of men and women that   | ———<br>Target: KAPB                | environments in<br>which it is<br>necessary to | CSO<br>CBOS                | OIM    | 2,000  | 0     | 600   | 1,400 |
|  | report to have had multiple partners in the last 12                                   | Study<br>IDS                       | initiate change<br>of socio-cultural           |                            | FNUAP  | 300    | 0     | 300   | 0     |
|  | Months<br>BASELINE: Women: 32.4%  | INSIDA                             | rules  |                            | UNESCO | 1,075  | 775   | 300   | 0     |
|  | (INSIDA 2009), Men: 37.2%<br>(INSIDA 2009)  |                                    | Assumption:<br>Socio –cultural                 |                            | TOTAL  | 11,645 | 3,875 | 1,300 | 6,470 |
|  | Target:   |                                    | conditions are<br>created which<br>will enable |                            |        |        |       |       |       |
|  |   |                                    | behavior change                                |                            |        |        |       |       |       |

-

<sup>&</sup>lt;sup>9</sup> Knowledge, Attitudes Practices and Behavior study, conducted every 2 years

## **Governance Area**

| Outputs   | Indicators, Baselines and targets  | Sources of<br>verification           | Risks and<br>assumptions                          | Implement<br>ing<br>partners                         | UN<br>Agencies  | Indicative resources |                    |                         |                     |
|---|--|--------------------------------------|---|--|-----------------|----------------------|--------------------|-------------------------|---------------------|
|   |  |                                      |   |  |                 | Total                | Core<br>funding    | Additio<br>nal<br>funds | To be<br>mobilized  |
| UNDAF Outcome 6:  | •  |                                      |   |  |                 |                      |                    |                         |                     |
| <b>Output 6.1:</b><br>The Specialised<br>Parliamentary<br>Commissions<br>strengthened for<br>effective budget<br>oversight and<br>executive legislation | 1, Quality of parliamentary<br>oversight on the State Budget<br>approval | Baseline/Tar<br>get: PEFA<br>reports | <b>Assumptions</b> :<br>Predictable<br>Parliament | Assembl<br>eia da<br>Repúblic<br>a                   |                 | 3,200                | 2,000              | <u> </u>                | 1,200               |
|   | Baseline: B+ (TBC) (PEFA 2010)<br>Target: A (2015)                       |                                      | Calendar  |  | Women<br>UNICEF | 1,700                | 1,400              |                         | 200                 |
|   | 2, % of laws initiated by the parliament                                 | Baseline/Tar<br>get:<br>Parliament   | Campaigns and<br>electoral<br>programme           |  | UNFPA           | 800                  | 800                |                         | (                   |
|   | Baseline: 7%; (2010)<br>Target: 20% (2015)                               | statistic<br>bulletin                |   |  | UNESCO<br>TOTAL | <u> </u>             | 67<br><b>4,317</b> | <u> </u>                | 9(<br><b>2,44</b> ( |
| Output 6.2:<br>Vulnerable groups<br>particularly at<br>decentralised level<br>increase their<br>awareness of<br>electoral civic<br>responsibility       | 1, # of districts covered by the<br>electoral civic education            | Baseline/Tar<br>get: STAE<br>civic   | Assumptions:<br>Commitment<br>from MINED to       | STAE/CN<br>E,<br>Observat                            | UNDP<br>UNESCO  | 4,540                | 1,700<br><u>70</u> | <u>940</u><br>0         | <u>1900</u><br>155  |
|   | campaign<br>Baseline: 5; (2010)<br>Target: 90 (2015)                     | education<br>and training<br>reports | integrate civic<br>education in the<br>curricula  | ório<br>Eleitoral<br>Conselho<br>Constituc<br>ional, | Total           | 4,765                | 1,770              | 940                     | 2,055               |

|  | 2, % of woman covered by the<br>electoral civic education<br>campaign<br>Baseline: 30%; (2010)<br>Target: 60% (2015) | Baseline/Tar<br>get: STAE<br>civic<br>education<br>and training<br>reports |  |               |             |       |       |    |       |
|--|--|--|--|---------------|-------------|-------|-------|----|-------|
| Output 6.3:                                      | 1, % of sectors implementing the integrated planning system  | Baseline/Tar<br>get: PES   | Assumptions:                                   | MPD<br>MF     | UNFPA       | 400   | 400   | 0  | 0     |
| MPD effectively coordinates the                  |  | report   | Continuation of the commitment                 | MMAS/C<br>NAM |             | 400   | 100   | 0  | 300   |
| planning,<br>implementation,                     | Baseline: 0% (2010)<br>Target: 20%   |  | for the improvement of                         |               |             |       |       |    |       |
| and monitoring<br>cycle of PES with              |  |  | methodologies<br>which allow to                |               | UN<br>WOMEN | 900   | 250   | 0  | 650   |
| particular attention<br>to vulnerable<br>groups. | 2, Level of integration between<br>CFMP, PES and OE  | Baseline/Tar<br>get: PARP<br>2010-2014                                     | reflect the<br>priorities of the<br>vulnerable |               | UNICEF      | 650   | 450   | 0  | 200   |
| եւօսիչ։  | Baseline: Low (2011)<br>Target:(2012): Legislation   | 2010-2014  | groups   |               | UNESCO      | 80    | 20    | 20 | 40    |
|  | revision (lei 9\2002)<br>(2013) Development of IT<br>application<br>(2014) SNP structure pilot test                  |  |  |               | TOTAL       | 2,430 | 1,220 | 20 | 1,190 |

| Output 6.4:   | 1, # of national and sectorial<br>plans in selected areas identifying | Baseline/Tar<br>get: PES                      | Assumptions:<br>Political will to                  |                 | UNICEF     | 700        | 600       | 0        | 100        |
|---|---|---|--|-----------------|------------|------------|-----------|----------|------------|
| The national<br>statistical system<br>produces, analyses, | priorities based on official statistics data                          | Report  | share national<br>statistics with<br>the public    |                 | UNDP       | 1500       | 800       | 0        | 700        |
| and disseminates<br>quality data to                       | Baseline: 0 (2011)  |   |  |                 | <u>ILO</u> | <u>400</u> | <u>50</u> | <u>0</u> | <u>350</u> |
| promote the<br>achievement of the<br>MDGs.                | Target: 2 (2015)  |   |  |                 | TOTAL      | 3,600      | 1,450     | 0        | 1,150      |
| Output 6.5:   | 1 % of RUP recommendations implemented annually                       | Baseline/Tar<br>get: Periodic<br>RIUP reports | Assumptions:<br>A strong national<br>commitment to | MINJUS<br>MMAS  | UNESCO     | 110        | 55        | 0        | 55         |
| internacionais e<br>regionais de direitos                 | Baseline: 0% (2011)   |   | operationalize                                     | MINEC           | ILO        | 250        | 50        | 0        | 200        |
| humanos<br>implementados e                                | Target: 20% (2015)  |   | instruments  | INAR<br>MdJ     | UNDP       | 1,348      | 648       | 0        | 700        |
| monitorados   |   |   |  | Conselho        | UNICEF     | 700        | 700       | 0        | 0          |
|   |   |   |  | dos<br>direitos | UNHCR      | 640        | 240       | 0        | 400        |
|   |   |   |  | da<br>criança   | OHCHR      | 120        | 0         | 20       | 100        |
|   |   |   |  |                 | TOTAL      | 3,168      | 1,693     | 20       | 1,455      |

| Output 6.6:                       | 1, % of cases benefiting from    | Baseline/Tar        | Assumptions:        | MINJUS    |        |        |       |     |              |
|-----------------------------------|----------------------------------|---------------------|---------------------|-----------|--------|--------|-------|-----|--------------|
| ·                                 | alternatives to prison, annually | get: Annual         | Approval of a       | IPAJ      | UNICEF | 2,500  | 1,700 | 0   | 800          |
| Populations in                    |                                  | justice             | legal structure     | Tribunal  |        |        |       |     |              |
| Mozambique have                   |                                  | reports,            | by the              | Supremo   |        |        |       |     |              |
| increased access to               | Baseline: 0% (2011)              | Supreme             | Parliament by       | PGR       | UNDP   | 6,350  | 3,350 | 0   | <u>3,000</u> |
| justice and human                 | Target: 20% (2015)               | Court               | 2011-10-31          |           |        |        |       |     |              |
| rights protection.                |                                  | annual              |                     | Polícia   | UNHCR  | 640    | 240   | 0   | 400          |
|                                   |                                  | reports             |                     |           |        |        |       |     |              |
|                                   |                                  |                     | Risks:              |           |        |        |       |     |              |
|                                   |                                  |                     | Late                |           | UNICRI | 650    | 0     | 250 | 400          |
|                                   |                                  |                     | implementation      |           |        |        |       |     |              |
|                                   |                                  |                     | of the legislation  |           | TOTAL  | 10,140 | 5,290 | 250 | 4,600        |
| Output 6.7:                       | 1, Number of regular inter-      |                     |                     | MINT      |        |        |       |     |              |
|                                   | ministerial meetings on mixed    | Minutes of          | Risks:              | MINEC     | IOM    | 800    | 0     | 0   | 800          |
| MINT and MINEC in                 | migration flows held annually    | interministe        | Increase of         | INAR      |        |        |       |     |              |
| collaboration with                |                                  | rial                | genocide and        | Provincia | UNHCR  | 4,000  | 2,200 | 800 | 1,000        |
| provincial partners               |                                  | meetings to         | political tension   |           |        |        |       |     |              |
| manage migration                  | Baseline: 0 (2011)               | discuss             | in relation to      | Governm   |        |        |       |     |              |
| flows in a sensitive<br>manner to | Target: 3 (2015)                 | migration<br>issues | non-<br>Mozambicans | ent       | TOTAL  | 4,800  | 2,200 | 800 | 1,800        |
| protection.                       |                                  | issues              | WIOZambicans        |           |        |        |       |     |              |
| protection.                       |                                  |                     | Political           |           |        |        |       |     |              |
|                                   |                                  |                     | instability in      |           |        |        |       |     |              |
|                                   | 2 Number of compulsory           | National            | neighbouring        |           |        |        |       |     |              |
|                                   | repatriation reported            | Direction for       | countries           |           |        |        |       |     |              |
|                                   | -pro-option                      | migration           |                     |           |        |        |       |     |              |
|                                   |                                  | reports             |                     |           |        |        |       |     |              |
|                                   | Baseline: 700 (2010)             |                     |                     |           |        |        |       |     |              |
|                                   | Target: 0 (2015)                 |                     |                     |           |        |        |       |     |              |
|                                   |                                  |                     |                     |           |        |        |       |     |              |
|                                   |                                  |                     |                     |           |        |        |       |     |              |
|                                   |                                  |                     |                     |           |        |        |       |     |              |
|                                   |                                  |                     |                     |           |        |        |       |     |              |

|  | 10.500 (2015)   |                      |  |                      | TOTAL       | 11,360 | 4,110 | 290 | 6,960 |
|--|---|----------------------|--|----------------------|-------------|--------|-------|-----|-------|
|  | Baseline: 30 (2011)<br>Target: 100 (2015)   |                      |  |                      | UNHCR       | 460    | 460   | 0   | 0     |
|  | rights protection Action Plans<br>implemented   |                      |  |                      | UN<br>WOMEN | 150    | 0     | 0   | 150   |
|  | 2, # of communities with human  |                      |  |                      | UNICRI      | 50     | 0     | 40  | 10    |
| uiscourse.                                   | <b>TV</b> : Baseline: 192; Target: 336 (2015)   |                      | within stations                                | USC                  | UNESCO      | 550    | 150   | 150 | 250   |
| actively in the<br>development<br>discourse. | <b>Rádio</b> : Baseline: 1968; Target:<br>3408 (2010)   |                      | of production<br>and diffusion<br>of equipment | CMCs<br>MINED<br>OSC | ILO         | 250    | 0     | 100 | 150   |
| Targeted vulnerable groups participate       | children and youth on rights  | Recorded<br>Programs | technological<br>maintenance                   | RM<br>CNJ/CPJs       | UNFPA       | 1000   | 600   | 0   | 400   |
| Output 7.1:                                  | 1, # of radio and television<br>programmes produced by  | Baseline/Tar<br>get: | Assumptions:<br>Basic                          | GABINFO/I<br>CS, TVM | UNICEF      | 8,900  | 2,900 | 0   | 6,000 |
| UNDAF Outcome 7:                             | Baseline: 0 (2010)<br>Target: 2 (2015)  |                      |  |                      |             |        |       |     |       |
|  | 3. # of reception mechanisms,<br>based on protection-sensitive<br>standard operation procedures;<br>identifying and referring migrants<br>at the border | INAR reports         |  |                      |             |        |       |     |       |

| Output 7.2:          | 1, # of civil society organizations | Baseline/Tar | Assumptions:          | MPD         |         |       |       |          |       |
|----------------------|-------------------------------------|--------------|-----------------------|-------------|---------|-------|-------|----------|-------|
|                      | and members involved with the       | get: Reports | Continuous            | MAE         | UNDP    | 3,100 | 2,100 | 0        | 1,000 |
| Civil society and    | Civil Society Forum for Child       | of MARP      | commitment            | MoPH        |         |       |       |          |       |
| private sector       | Rights Protection (ROSC) and        | meetings     | from the              | Sectores    | UNICEF  | 1,350 | 600   | 150      | 600   |
| representatives      | MARP, respectively                  |              | Government in         | Universida  |         |       |       |          |       |
| effectively          |                                     |              | its                   | des,        | UNFPA   | 500   | 400   | 0        | 100   |
| participate in       |                                     |              | compromise            | Municípios  |         |       |       |          |       |
| planning and         | <b>ROSC:</b> Baseline: 250 (2011)   |              | with Civil            | Administra  | ILO     | 300   | 0     | 100      | 200   |
| monitoring           | Target: 500 (2015)                  |              | Society and           | ção         |         |       |       |          |       |
| mechanisms of        | (Organizações)                      |              | the Private           | Distrital   | UNESCO  | 415   | 95    | 130      | 190   |
| development          |                                     |              | Sector                | Postos      |         |       |       |          |       |
| policies, strategies | MARP: Baseline: 21, Target: 21      |              |                       | administrat | UN      |       |       |          |       |
| and programmes.      | 2, # of national and provincial     | Baseline/Tar |                       | ivos        | HABITAT | 1,000 | 70    | 0        | 930   |
|                      | development observatories           | get:         | Members of            | Localidades |         |       |       |          |       |
|                      | carried out in compliance with      | Developmen   | the                   | CSOs        | TOTAL   | 6,665 | 3,265 | 380      | 3,020 |
|                      | the implementation guidelines       | t            | mechanism             |             | IOIAL   | 0,005 | 3,203 | 500      | 3,020 |
|                      |                                     | Observatori  | represent in its      |             |         |       |       |          |       |
|                      |                                     | es           | totality the          |             |         |       |       |          |       |
|                      | Baseline: 1 (2011)                  | evaluation   | composition of<br>its |             |         |       |       |          |       |
|                      |                                     | reports      | constituencies        |             |         |       |       |          |       |
|                      | Target: 11 (2015)                   |              | constituencies        |             |         |       |       |          |       |
|                      | 3, % of women participating in      | Baseline/Tar |                       |             |         |       |       |          |       |
|                      | the provincial councils, in four    | get: Minutes | Level of              |             |         |       |       |          |       |
|                      | provinces                           | of local     | instruction of        |             |         |       |       |          |       |
|                      |                                     | councils     | the members           |             |         |       |       |          |       |
|                      |                                     |              | of the council        |             |         |       |       |          |       |
|                      | Baseline: 30% (2011)                |              | allows an             |             |         |       |       |          |       |
|                      | Target: 40% (2015)                  |              | effective             |             |         |       |       |          |       |
|                      |                                     |              | participation         |             |         |       |       |          |       |
|                      |                                     |              | participation         |             |         |       |       |          |       |
| Output 7.3:          | 1, # of districts covered by rights | Baseline/Tar | Assumptions:          | GABINFO     |         |       |       |          |       |
| The media use        | based radio programmes              | get:         | Continuous            | /ICS        | UNICEF  | 200   | 100   | 0        | 100   |
| effectively          |                                     | recorded     | operation of          | TVM         |         |       |       | <u> </u> |       |
| information for      |                                     | programmes   | partnership           | RM          | UNFPA   | 400   | 300   | 0        | 100   |
| equitable            | Pasalina, (0, (2011)                | and partners | diffusion             | MISA        |         |       |       |          |       |
| development.         | Baseline: 60; (2011)                | reports      |                       | CMCs        |         |       |       |          |       |

|   | Target: 70 (2015)   |  |   | UEM  | UNESCO | 650   | 0     | 300   | 350   |
|---|---|--|---|--|--------|-------|-------|-------|-------|
|   | 2, # of rights and gender based stories reported by the   | Baseline/Tar<br>get: Annual                  |   | CSOs   | UN     |       |       |       |       |
|   | media/press   | report of                                    |   |  | WOMEN  | 50    | 0     | 0     | 50    |
|   | Deceline: 212 (2011).   | the network<br>friends of                    |   |  | OMS    | 250   | 50    | 0     | 200   |
|   | Baseline: 312 (2011);<br>Target: 1500 (2015)  | children                                     |   |  |        |       |       |       |       |
|   |   |  |   |  | TOTAL  | 1,550 | 450   | 300   | 800   |
| UNDAF outcome 8:  |   |  |   |  |        |       |       |       |       |
| Output 8.1:   | 1, Level of implementation of the   | Baseline/Tar                                 | Assumptions:  | MPD  | UNDP   | 400   | 400   | 0     | 0     |
| MAE and MPD   | Decentralization Policy and Strategy  | get: PES<br>reports                          | Continuous<br>commitment  | MAE<br>MFP   | UNCDF  | 3,200 | 800   | 1,200 | 1,200 |
| implement selected<br>strategic areas with<br>Service Charter of<br>the decentralisation<br>policy and strategy<br>in selected<br>provinces | Baseline: Decentralization policy<br>and strategy approved in 2011<br>Target: 5 strategic áreas<br>implemented with "Service<br>Charter" (2015) |  | to support<br>decentralizatio<br>n at provincial<br>and national<br>level | Autoridade<br>s<br>provinciais<br>Administra<br>ção<br>Distrital<br>Municipali | TOTAL  | 3,600 | 1,200 | 1,200 | 1,200 |
|   | 2, % of district budget allocated<br>to the investment capital<br>Baseline <sup>10</sup> :  | Baseline/Tar<br>get:<br>districts'<br>Budget |   | dades<br>CSO   |        |       |       |       |       |
|   | Target:30% (2015)   | execution<br>reports                         |   |  |        |       |       |       |       |

-

<sup>&</sup>lt;sup>10</sup> Por determinar do OE 2011

| Output 8.2:<br>MAE and MPD<br>establish the<br>integrated<br>information and<br>knowledge<br>management<br>system for decision<br>making at<br>decentralised level | 1, Number of provinces and<br>districts with functional<br>integrated information<br>management systems<br>Baseline: Province 0; District 0;<br>Target: 11 provínces e 22 districts | Baseline/Tar<br>get:<br>Provincial<br>and district<br>IMIS | Assumptions:<br>Commitment<br>to innovation<br>in the use of<br>available<br>information | INE<br>MPD<br>MAE<br>Provincial<br>Government<br>s | UNDP<br><u>UNFPA</u><br><u>UNICEF</u><br><b>TOTAL</b> | 600<br>3,300<br><u>700</u><br><b>4,600</b> | 400<br>2,800<br><u>400</u><br><b>3,600</b> | 0<br>0<br><u>50</u><br><b>50</b> | <u>200</u><br>500<br><u>250</u><br><u><b>950</b></u> |
|--|---|--|--|--|---|--|--|----------------------------------|--|
| Output 8.3:  | 1, % budget increase of selected sectors for cross-cutting issues   | Baseline/Tar<br>get: PESOD                                 | Assumptions:<br>Continuous   | MPD<br>MAE   | UN<br>WOMEN   | 700  | 450  | 0                                | 250  |
| The selected<br>provincial<br>governments,   | at decentralized level in selected<br>provinces, districts and<br>municipalities  | and PESOE  | commitment<br>of the<br>decentralizatio  | INE<br>UEM<br>ISAP                                 | UNDP  | 3,300                                      | 2,900                                      | 0                                | 400  |
| districts and municipalities   | Baseline:   |  | n plan   | MJ<br>MMAS   | UNFPA   | 1,500                                      | 1,200                                      | 0                                | 300  |
| integrate cross-<br>cutting issues in the  |   |  | Transfer and   | SETSAN<br>Administra                               | UNESCO  | 1,205                                      | 255  | 200                              | 750  |
| cycles of planning<br>and monitoring of  | Target:   |  | change of<br>plans   | ção distrital<br>Municípios                        | FAO   | 1,500                                      | 0  | 0                                | 1,500  |
| PESOE and PESOD.   |   |  |  | CSOs   | UNCDF   | 3,500                                      | 500  | 1,500                            | 1,500  |
|  |   |  |  |  | UNICEF  | 2,300                                      | 1,000                                      | 300                              | 1,000  |
|  |   |  |  |  | TOTAL   | 14,005                                     | 6,305                                      | 2,000                            | 5,700  |

| 1, # of districts with the PRM       | Baseline/Tar   | Assumptions:  | MINT   |  |   |  |  |  |
|--------------------------------------|--|---|--|--|---|--|--|--|
|                                      | •  |   | -  |  | 1 000   | 0  | 0  | 1,000  |
|                                      | Reports  | •   | MISAU  |  |   |  |  | 1,000  |
| from the Institute of Legal          |  | implementatio   | INAR   | UNFPA  | 3,100   | 2,400  | 0  | 700  |
| Assistance                           |  | n of the  |  |  |   |  |  |  |
|                                      |  |   |  | UNESCO   | 855   | 105  | 200  | 550  |
| Baseline: 21 (2011)                  |  | violence law  |  |  |   |  |  |  |
| . ,                                  |  |   |  | UNICEF   | 6,260   | 2,540  | 0  | 3,720  |
| Talget. 50 (2015)                    |  |   |  |  |   |  |  |  |
| 2, Number of violence/abuse          | Baseline/Tar   |   |  | UNHCR  | 1,040   | 640  | 0  | 400  |
| cases recorded and attended by       | get: Support   |   |  | 0114   | 120   | 0  | 0  | 120  |
| the Police Stations service offices, | services for   |   |  |  | <u>130</u>  | <u>0</u>   | <u>U</u>   | <u>130</u>   |
|                                      | women and  |   |  | ΤΟΤΑΙ  | 12.385  | 5.685  | 200  | 6,500  |
| annually                             |  |   |  |  | ,   | 0,000  |  | 0,000  |
|                                      | reports  |   |  |  |   |  |  |  |
| Baseline: 24.555 (2010)              |  |   |  |  |   |  |  |  |
| Target: 30,000 (2015)                |  |   |  |  |   |  |  |  |
|                                      |  |   |  |  |   |  |  |  |
|                                      |  |   |  |  |   |  |  |  |
| Target: 4 (2015)                     |  |   |  |  |   |  |  |  |
| 3 % of woman and children            | Baseline/Tar   |   |  |  |   |  |  |  |
|                                      | -  |   |  |  |   |  |  |  |
| the least 3 services that form part  | • • • •  |   |  |  |   |  |  |  |
| of the integrated service network    |  |   |  |  |   |  |  |  |
| established by the protocol, in 11   |  |   |  |  |   |  |  |  |
| provinces and districts              |  |   |  |  |   |  |  |  |
| Baseline: 0% (2011)                  | 100103   |   |  |  |   |  |  |  |
|                                      |  |   |  |  |   |  |  |  |
|                                      | Service Centers for Women and<br>Children strengthened by the<br>presence of at least one officer<br>from the Institute of Legal<br>Assistance<br>Baseline: 21 (2011)<br>Target: 30 (2015)<br>2, Number of violence/abuse<br>cases recorded and attended by<br>the Police Stations service offices,<br>disaggregated by sex and age,<br>annually<br>Baseline: 24,555 (2010)<br>Target: 30,000 (2015)<br>Baseline: 1 (2011)<br>Target: 4 (2015)<br>3, % of woman and children<br>victims of violence attended by at<br>the least 3 services that form part<br>of the integrated service network | Service Centers for Women and<br>Children strengthened by the<br>presence of at least one officer<br>from the Institute of Legal<br>Assistanceget: PRM<br>ReportsBaseline: 21 (2011)<br>Target: 30 (2015)Baseline/Tar<br>get: Support<br>services for<br>women and<br>children<br>reports2, Number of violence/abuse<br>cases recorded and attended by<br>the Police Stations service offices,<br>disaggregated by sex and age,<br>annuallyBaseline/Tar<br>get: Support<br>services for<br>women and<br>children<br>reportsBaseline: 24,555 (2010)<br>Target: 30,000 (2015)Baseline: 1 (2011)<br>Target: 4 (2015)Baseline/Tar<br>get: Support<br>services for<br>women and children<br>victims of violence attended by at<br>the least 3 services that form part<br>of the integrated service network<br>established by the protocol, in 11<br>provinces and districtsBaseline: 0% (2011) | Service Centers for Women and<br>Children strengthened by the<br>presence of at least one officer<br>from the Institute of Legal<br>Assistanceget: PRM<br>ReportsContinuous<br>political<br>support to the<br>implementation<br>n of the<br>domestic<br>violence lawBaseline: 21 (2011)<br>Target: 30 (2015)Baseline/Tar<br>get: Support<br>services for<br>women and<br>children<br>reportsBaseline/Tar<br>get: Support<br>services for<br>women and<br>children<br>reports2, Number of violence/abuse<br>cases recorded and attended by<br>the Police Stations service offices,<br>disaggregated by sex and age,<br>annuallyBaseline/Tar<br>get: Support<br>services for<br>women and<br>children<br>reportsBaseline: 24,555 (2010)<br>Target: 30,000 (2015)Baseline/Tar<br>get: Support<br>services for<br>women and<br>children<br>reports3, % of woman and children<br>victims of violence attended by at<br>the least 3 services that form part<br>of the integrated service network<br>established by the protocol, in 11<br>provinces and districtsBaseline/Tar<br>get: Support<br>services for<br>women and<br>children<br>reportsBaseline: 0% (2011)Image: 0% (2011)Image: 0% (2011) | Service Centers for Women and<br>Children strengthened by the<br>presence of at least one officer<br>from the Institute of Legal<br>Assistanceget: PRM<br>ReportsContinuous<br>political<br>support to the<br>implementatio<br>n of the<br>domestic<br>violence lawMMAS<br>MINJUSBaseline: 21 (2011)<br>Target: 30 (2015)Baseline/Tar<br>get: Support<br>services for<br>women and<br>children<br>reportsBaseline/Tar<br>get: Support<br>services for<br>women and<br>children<br>reportsBaseline/Tar<br>get: Support<br>services for<br>women and<br>children<br>reportsHome Service<br>services for<br>women and<br>children<br>reports3, % of woman and children<br>victims of violence attended by<br>the least 3 services that form part<br>the least 3 services that form part<br>of the integrated service network<br>established by the protocol, in 11<br>provinces and districtsBaseline/Tar<br>get: Support<br>services for<br>women and<br>children<br>reportsBaseline/Tar<br>get: Support<br>services for<br>women and<br>children<br>reportsBaseline (% (2011) | Service Centers for Women and<br>Children strengthened by the<br>presence of at least one officer<br>from the Institute of Legal<br>Assistanceget: PRM<br>ReportsContinuous<br>political<br>support to the<br>implementatio<br>n of the<br>domestic<br>violence lawMMAS<br>MINJUS<br>MISAU<br>INARUN<br>WOMEN<br>UNFPABaseline: 21 (2011)<br>Target: 30 (2015)Baseline/Tar<br>get: Support<br>services for<br>women and<br>children<br>reportsBaseline/Tar<br>get: Support<br>services for<br>women and<br>children<br>reportsMMAS<br>MISAU<br>INARUN<br>WOMEN<br>UNFPABaseline: 24,555 (2010)<br>Target: 30,000 (2015)Baseline/Tar<br>get: Support<br>services for<br>women and<br>children<br>reportsBaseline/Tar<br>get: Support<br>services for<br>women and<br>children<br>reportsImage: Support<br>services for<br>women and<br>children<br>reportsMMAS<br>MINJUS<br>MISAU<br>INARUN<br>WOMEN<br>UNFPA3, % of woman and children<br>victims of violence attended by at<br>the least 3 services that form part<br>of the integrated service network<br>established by the protocol, in 11<br>provinces and districtsBaseline/Tar<br>get: Support<br>services for<br>women and<br>children<br>reportsMMAS<br>MISAU<br>MISAU<br>MISAU<br>INARUN<br>WOMEN<br>UNEEF3, % of woman and children<br>victims of violence attended by at<br>the least 3 services that form part<br>of the integrated service network<br>established by the protocol, in 11<br>provinces and districtsBaseline/Tar<br>get: Support<br>services for<br>women and<br>children<br>reportsMMAS<br>Baseline: 0% (2011)UN<br>MAS<br>mise | Service Centers for Women and<br>Children strengthened by the<br>presence of at least one officer<br>from the Institute of Legal<br>Assistanceget: PRM<br>ReportsContinuous<br>political<br>support to the<br>implementatio<br>n of the<br>domestic<br>violence lawMMAS<br>MINJUS<br>MISAUUN<br>WOMEN1,000Baseline: 21 (2011)<br>Target: 30 (2015)Baseline/Tar<br>get: Support<br>services for<br>women and<br>children<br>reportsBaseline/Tar<br>get: Support<br>services for<br>women and<br>children<br>reportsBaseline/Tar<br>get: Support<br>services for<br>women and<br>children<br>reportsUNICEF6,2603, % of woman and children<br>victims of violence attended by the<br>least 3 services that form part<br>of the integrated service network<br>established by the protocol, in 11<br>provinces and districtsBaseline/Tar<br>get: Support<br>services for<br>women and<br>children<br>reportsMMAS<br>MINJUS<br>MISAUUN FPA3,1003, % of woman and children<br>victims of violence attended by at<br>the least 3 services that form part<br>of the integrated service network<br>established by the protocol, in 11<br>provinces and districtsBaseline/Tar<br>get: Support<br>services for<br>women and<br>children<br>reportsMMAS<br>hothe<br>MISAUUN FPA3,1003, % of woman and children<br>victims of violence attended by at<br>of the integrated service network<br>established by the protocol, in 11<br>provinces and districtsBaseline/Tar<br>get: Support<br>services for<br>women and<br>children<br>reportsMMAS<br>provinces<br>and bitterUN FPA3,1003, % of woman and children<br>reportsBaseline/Tar<br>get: Support<br>services for<br>women and<br>children<br>reportsBaseline/Tar<br>services | Service Centers for Women and<br>Children strengthened by the<br>presence of at least one officer<br>from the Institute of Legal<br>Assistanceget: PRM<br>ReportsContinuous<br>publicial<br>support to the<br>implementation<br>n of the<br>domestic<br>violence lawMMAS<br>MINJAUUN<br>WOMEN1,000<br>00Baseline: 21 (2011)<br>Target: 30 (2015)Baseline/Tar<br>get: Support<br>services for<br>women and<br>children<br>reportsBaseline/Tar<br>get: Support<br>services for<br>women and<br>children<br>reportsBaseline/Tar<br>get: Support<br>services for<br>women and<br>children<br>reportsBaseline/Tar<br>get: Support<br>services for<br>women and<br>children<br>reportsBaseline/Tar<br>get: Support<br>services for<br>women and<br>children<br>reportsMMAS<br>MISAUUN<br>WOMEN<br>MISAU<br>UNNCEF1,0406403, % of woman and children<br>violence attended by at<br>the least 3 services that form part<br>of the integrated service netword<br>services for<br>women and<br>children<br>reportsBaseline/Tar<br>get: Support<br>services for<br>women and<br>children<br>reportsBaseline/Tar<br>get: SupportImplementation<br>modelImplementation<br>modelImplementation<br>model3, % of woman and children<br>violence attended by at<br>the least 3 services that form part<br>of the integrated service netword<br>services for<br>women and<br>children<br>reportsBaseline/Tar<br>get: SupportImplementation<br>modelImplementation<br>modelImplementation<br>modelImplementation<br>modelImplementation<br>modelImplementation<br>modelImplementation<br>modelImplementation<br>modelImplementation<br>modelImplementation<br>modelImplementation<br>model </td <td>Service Centers for Women and<br/>Children strengthened by the<br/>presence of at least one officer<br/>from the Institute of Legal<br/>Assistanceget: PRM<br/>ReportsContinuous<br/>political<br/>support to the<br/>implementatio<br/>n of the<br/>domestic<br/>violence lawMMAS<br/>MINJUS<br/>MISAU<br/>INARUN<br/>WOMEN1,00000Baseline: 21 (2011)<br/>Target: 30 (2015)Baseline/Tar<br/>get: Support<br/>services of diag<br/>annuallyBaseline/Tar<br/>get: Support<br/>services for<br/>women and<br/>children<br/>reportsBaseline/Tar<br/>get: Support<br/>services for<br/>women and<br/>children<br/>reportsBaseline/Tar<br/>get: Support<br/>services for<br/>women and<br/>children<br/>reportsBaseline/Tar<br/>get: Support<br/>services for<br/>women and<br/>children<br/>reportsMMAS<br/>MINUS<br/>MISAU<br/>INARUN<br/>WOMEN<br/>UNFPA1,040<br/>64002, Number of violence/abuse<br/>cases recorded and attended by<br/>the Police Stations service offices,<br/>annuallyBaseline/Tar<br/>get: Support<br/>services for<br/>women and<br/>children<br/>reportsBaseline/Tar<br/>get: Support<br/>services for<br/>women and<br/>children<br/>reportsMMAS<br/>MINUS<br/>MISAU<br/>INARUN<br/>UNFPA1,040<br/>64003, % of woman and children<br/>violence attended by<br/>the least 3 services that form part<br/>of the integrated service network<br/>established by the protocol, in 11<br/>provinces and districtsBaseline/Tar<br/>get: Support<br/>services for<br/>women and<br/>children<br/>reportsMMAS<br/>MISAU<br/>MISAU<br/>infer<br/>services for<br/>women and<br/>children<br/>reportsMMAS<br/>MISAU<br/>MISAU<br/>MISAU<br/>infer<br/>inferMMAS<br/>MISAU<br/>MISAU<br/>MISAU<br/>MISAU<br/>MISAU<br/>MISAUUN<br/>MISAU<br/>MISAU<br/>MISAU<br/>MISAU<br/>MISAU<br/>MISAU&lt;</td> | Service Centers for Women and<br>Children strengthened by the<br>presence of at least one officer<br>from the Institute of Legal<br>Assistanceget: PRM<br>ReportsContinuous<br>political<br>support to the<br>implementatio<br>n of the<br>domestic<br>violence lawMMAS<br>MINJUS<br>MISAU<br>INARUN<br>WOMEN1,00000Baseline: 21 (2011)<br>Target: 30 (2015)Baseline/Tar<br>get: Support<br>services of diag<br>annuallyBaseline/Tar<br>get: Support<br>services for<br>women and<br>children<br>reportsBaseline/Tar<br>get: Support<br>services for<br>women and<br>children<br>reportsBaseline/Tar<br>get: Support<br>services for<br>women and<br>children<br>reportsBaseline/Tar<br>get: Support<br>services for<br>women and<br>children<br>reportsMMAS<br>MINUS<br>MISAU<br>INARUN<br>WOMEN<br>UNFPA1,040<br>64002, Number of violence/abuse<br>cases recorded and attended by<br>the Police Stations service offices,<br>annuallyBaseline/Tar<br>get: Support<br>services for<br>women and<br>children<br>reportsBaseline/Tar<br>get: Support<br>services for<br>women and<br>children<br>reportsMMAS<br>MINUS<br>MISAU<br>INARUN<br>UNFPA1,040<br>64003, % of woman and children<br>violence attended by<br>the least 3 services that form part<br>of the integrated service network<br>established by the protocol, in 11<br>provinces and districtsBaseline/Tar<br>get: Support<br>services for<br>women and<br>children<br>reportsMMAS<br>MISAU<br>MISAU<br>infer<br>services for<br>women and<br>children<br>reportsMMAS<br>MISAU<br>MISAU<br>MISAU<br>infer<br>inferMMAS<br>MISAU<br>MISAU<br>MISAU<br>MISAU<br>MISAU<br>MISAUUN<br>MISAU<br>MISAU<br>MISAU<br>MISAU<br>MISAU<br>MISAU< |

| Output 8.5:   | 1, % of under five children with<br>birth certificates | Baseline/Tar<br>get: DNRN | Assumptions:<br>Digital system   | MINJUS<br>Civil Society | UNHCR  | 2,020 | 720   | 100 | 1,200 |
|---|--|---------------------------|----------------------------------|-------------------------|--------|-------|-------|-----|-------|
| Civil registration<br>and notary services                           |  | reports and<br>national   | for registry will be operational |                         | UNICEF | 2,540 | 460   | 400 | 1,680 |
| in coordination with<br>civil society ensure<br>increated access to | Baseline: 31% (2010)<br>Target: 60% (2015)             | studies                   | at national<br>level             |                         | UNESCO | 170   | 20    | 50  | 100   |
| citizenship   |  |                           |                                  |                         | TOTAL  | 4,730 | 1,200 | 550 | 2,980 |

#### **ANNEX 2: UNDAF ACTION MATRIX**

### **ECONOMIC AREA**

**PARP General Objective:** Increase output and productivity in the agriculture and fisheries sectors **UNDAF Outcome 1:** Vulnerable groups (with a particular focus on women) demand and ensure production and productivity in the primary sector in order to increase their own food security

| UNDAF outputs  | Roles / key actions   | Geographical<br>focus                                       |  |  |
|--|---|---|--|--|
| <b>Output 1.1</b> : MINAG,<br>MP, MIC and SETSAN<br>formulate food | • FAO: Technical assistance to MINAG and MJ in drafting the Right to Food Law and support to MINAG, MIC, MP and INE in policy formulation, information systems and analytical capacity                      |   |  |  |
| security and<br>production policies,<br>strategies and plans       | <ul> <li>WFP: Technical and financial support to SETSAN for strengthening food security<br/>monitoring systems, and data collection and analysis methodologies</li> </ul>                                   |   |  |  |
| based on harmonized<br>and disaggregated                           | • IFAD: Support MINAG and MP in policy formulation and legislation to enhance the<br>enabling environment for economic activities improving food security   | Central   |  |  |
| statistics   | <ul> <li>UNDP: Provide technical inputs to MINAG for drafting the legislation on the right to<br/>food, and support Parliament in leading the stakeholder consultations and approval<br/>process</li> </ul> |   |  |  |
|  | <ul> <li>UNWomen: support MINAG and MP building on gender responsive policy formulation,<br/>planning, budgeting and monitoring</li> </ul>  |   |  |  |
| Output 1.2: Small<br>farmers use<br>improved agricultural          | • FAO: Support MINAG, MINED and CSOs in implementing participatory agricultural extension methodologies, such as Farmer Field Schools and Junior Farmer Field and Life Schools                              | Selected districts<br>in: Gaza, Sofala,<br>Manica, Nampula, |  |  |
| techniques in a sustainable way                                    | • IFAD: Assist MINAG in implementing the principles for a pluralist, decentralized, market-<br>oriented and farmer-led agricultural extension system  | Inhambane,<br>Zambézia                                      |  |  |
| Output 1.3: Small farmers use                                      | • FAO: Training of farmers associations and extension workers from MINAG and CSOs in techniques to reduce post-harvest losses   |   |  |  |
| improved handle and<br>storage techniques<br>for the reduction of  | • WFP: Smallholder training in warehouse management in partnership with MINAG extension service and NGOs, and support to the construction of community warehouses   | Selected districts<br>in: Gaza,<br>Inhambane,               |  |  |
| agricultural post<br>harvest losses                                | • IFAD: Support training of farmer associations to improve techniques for reduced post-<br>harvest losses of agricultural products  | Sofala, Manica,<br>Zambézia and                             |  |  |
|  | <ul> <li>UNIDO: Technical assistance and capacity building to MESMEs, MINAG and MIC for<br/>implementing good agricultural practices, and sanitary and phytosanitary measures</li> </ul>                    | Nampula   |  |  |
| Output 1.4: Rural<br>community<br>members,                         | • FAO: Technical assistance to the CFJJ to provide training to government and CSOs actors supporting local communities on land right issues; and to the Technical Secretariat of the Land Forum             |   |  |  |
| particularly women,<br>know their land<br>rights                   | <ul> <li>IFAD: Facilitate partnerships between communities and investors for promoting<br/>investment in land by both small-scale and large-scale farmers</li> </ul>  | All provinces   |  |  |
|  | <ul> <li>UNFPA: Support training of women associations on mechanisms for land registration,<br/>and advocacy for women and land, including the Land Law</li> </ul>  |   |  |  |
| Output 1.5: Artisanal fisherman and fish                           | • FAO: Technical assistance to IDPPE and INAQUA in organizing producers and traders for improve production and productivity from small scale fishing and aquaculture  | Selected costal districts in: Cabo                          |  |  |
| traders use improved<br>techniques to<br>increase and              | • IFAD: Through Pro-PESCA, support the handling of traditional products, low value fresh and frozen fish and higher value products  |   |  |  |
| improve, in a<br>sustainable way, the<br>quantity and quality      | • UNIDO: Technical assistance and capacity building for implementing small scale landing sites and food safety and quality assurance programs for artisanal fisheries                                       | Zambézia, Sofala,<br>Inhambane, Gaza<br>and Maputo          |  |  |

| UNDAF outputs     | Roles / key actions                 | Geographical   |
|-------------------|-------------------------------------|--|
| on decent employr | ient                                |  |
| UNDAF Outcome 2   | : Vulnerable groups access new oppo | ortunities for improved income and livelihoods, with a special focus |
| PARP General Obje | ctive: Promote employment           |  |

|  |   | focus                               |  |  |
|--|---|-------------------------------------|--|--|
| Output 2.1: Selected<br>Micro, Small and<br>Medium Enterprises<br>(MSMEs) in the five                  | <ul> <li>ILO: Reinforce entrepreneurship through results-based business management tools and approaches that aim to increase MSMEs' productivity; Facilitate business linkages.Build capacities of BDS providers</li> <li>UNFPA: Provide training courses on management and entrepreneurship and technical</li> </ul> |                                     |  |  |
| poorest provinces<br>adopt market and<br>value chain- oriented<br>management and<br>business practices | <ul> <li>support to strengthen women and youth associations</li> <li>UNCTAD: Strengthen relevant institutions to formulate and implement trade strategies and facilitate business linkages between large international buyers and small local suppliers</li> </ul>  |                                     |  |  |
| business practices   | <ul> <li>UNDP: Strengthen Provincial Departments of Rural Development and Local Economic<br/>Development Agencies to remove barriers for MSMEs particularly, women MSMEs</li> </ul>   | Zambézia, Gaza,<br>Sofala,          |  |  |
|  | • <b>UNESCO</b> : Strengthen vocational, entrepreneurial and marketing skills for youth and adults within the creative industries, with a focus on the craft sector   | Inhambane and<br>Nampula            |  |  |
|  | • UNIDO: Technical assistance and capacity building to DNI, INNOQ, IPEME and MSMEs on issues related to standardization, and quality assurance  |                                     |  |  |
|  | • WFP: Train selected food processing companies in local food fortification and business and investments plans; train smallholders in market information analysis   |                                     |  |  |
|  | <ul> <li>UNHCR: Promote market linkages and integration of refugees' MSMEs into higher<br/>added value phases of the value chain and distribute seeds, fertilizers, and pesticides<br/>and material</li> </ul>  |                                     |  |  |
|  | <ul> <li>ITC: Train MSMEs in business management, strategic planning and trade issues and<br/>quality aspects of product development and management</li> </ul>  |                                     |  |  |
| <b>Output 2.2:</b> Effective MSMEs in the five   | • <b>UNDP</b> : Develop and pilot an Inclusive Market Model for small producer's (particularly women) and assist the development of Inclusive Market strategies   |                                     |  |  |
| poorest provinces<br>have access to<br>effective market  | • UNIDU: Capacity building of BAUs and CPIs on simplified business information and registration systems for increased business linkages and employment  |                                     |  |  |
| models and<br>information systems  | <ul> <li>UNESCO: Technical assistance to government and CSOs for developing and<br/>disseminating market intelligence and business linkages for the creative industry</li> </ul>  |                                     |  |  |
|  | • WFP: Provide technical assistance to strengthen collection, analysis and dissemination of market information  | Sofala,<br>Inhambane,<br>Manica and |  |  |
|  | <ul> <li>IFAD: Support small-scale farmers to improve participation in agricultural markets and<br/>value chains and facilitate a more conducive environment for agricultural market<br/>operations</li> </ul>  | Nampula                             |  |  |
|  | • ITC: Provide market news services containing information on products, prices and markets for the benefit of local producers   |                                     |  |  |
| Output 2.3: Selected<br>MFIs provide   | • ILO: Facilitate and promote access to finance mechanisms through linkages with an emphasis on women and young entrepreneurs   |                                     |  |  |
| increasingly inclusive<br>micro-financial  | • UNFPA: Advocate for integration of gender dimension in the MFIs financial products  | Zambézia, Gaza,                     |  |  |
| products in line with the needs of   | • <b>UNDP:</b> Technical and financial assistance for the adoption and implementation of rural and micro-finance strategies that focus on inclusive finance   | Sofala,<br>Inhambane,<br>Manica     |  |  |
| vulnerable groups  | UNCDF: Provide seed capital and technical assistance at the macro, meso and micro levels to build a responsible inclusive finance sector  | andNampula                          |  |  |
|  | <ul> <li>UNHCR: Provide micro-credit for refugees/asylum-seekers for starting their own<br/>business at camp basis &amp; urban areas through NGOs and private sector</li> </ul>   |                                     |  |  |
| Output 2.4 MITRAB<br>and key Ministries  | • ILO: Capacity building of Ministries to ensure better policies and strategies linked to decent employment and income generation   |                                     |  |  |
| have the know-how<br>to operationalize<br>gender sensitive   | UNICEF: Technical support to key line ministries for design and development of productive social action programmes (public works)   |                                     |  |  |
| decent employment<br>policies and strategies<br>in coordination with                                   | ploymentIOM: Technical and financial assistance to MITRAB to implement migrant workers' rightd strategiesto decent employment and advocate for protection of Mozambican migrant workers   |                                     |  |  |
| other relevant<br>stakeholders   | • <b>UNESCO</b> : Assistance for strategies and programs elaboration for promotion of creative industries and cultural tourism and for e development of Technical and Vocational Education and Training framework   |                                     |  |  |

|   | <ul> <li>ITC: Provision of technical assistance targeted at women and youth in engaged in trade<br/>and focused on regional as well as national trade markets</li> </ul>                                   |
|---|--|
| Output 2.5 MITRAB and MINED                                 | ILO: Reinforce the implementation of the national vocational training curriculum and the competencies system   |
| institutionalize<br>competency based<br>vocational training | <ul> <li>UNIDO: Assist vocational educational system and CSOs in empowering vulnerable<br/>people through acquisition of entrepreneurship skills</li> </ul>  |
| curricula in priority<br>sectors                            | • UNESCO: Technical assistance and capacity building in the development of (certified) vocational training programmes in formal and non-formal settings, in particular for the creative industries Central |
|   | <ul> <li>UNHCR: Support to INEFP in Vocational Training Courses for refugees and Mozambicans<br/>and provide start-up kits for refugees and Mozambicans</li> </ul>   |
|   | <ul> <li>FAO: Teachers training and design of adequate education materials for integration of agriculture, nutrition and entrepreneurship knowledge in the school curriculum</li> </ul>                    |

| PARP General Objective: Increase outout and productivity in the agriculture and fisheries sectors                  |
|--|
| UNDAF Outcome 3: Sustainable and effective management of natural resources and disaster risk reduction benefit all |
| people in Mozambique, particularly the most vulnerable   |

| UNDAF outputs  | Roles / key actions  | Geographical<br>focus                              |
|--|--|--|
| <b>Output 3.1</b> : INGC and<br>MICOA have an<br>integrated and<br>operational policy<br>and regulatory<br>framework for<br>effective coordination<br>and implementation<br>of Disaster risk | • UNDP: Technical assistance to INGC and MICOA for the formulation of strategies, action plans, and budgets  |  |
|  | • <b>UNWOMEN</b> : Technical assistance to INGC, MICOA to mainstream gender in strategies, plans and budgets and DRR programmes and support the implementation of the gender and climate change action plan                                      |  |
|  | <ul> <li>UN-HABITAT: Technical assistance to INGC on formulating and testing regulations,<br/>strategies, guidelines and awareness materials on shelter, basic services and urban<br/>planning</li> </ul>  | Central  |
| reduction and Climate<br>Change Adaptation   | UNICEF: Technical assistance to INGC relevant line ministries on mainstreaming child-<br>centric DRR strategies  |  |
|  | • WHO: Capacity development of INGC, MICOA and MISAU for integration of normative<br>and prevention of health issues in DRR and CCA strategies   |  |
|  | • <b>UNAIDS</b> : Integrate HIV and AIDS strategic information in strategies and plans, training for humanitarian context to INGC staff  |  |
| Output 3.2: Local communities  | • WFP: Support district authorities to train and equip communities and Local Risk<br>Management Committees, on Risk Mapping and sustainable Livelihoods  |  |
| participate actively in<br>risk reduction<br>activities and natural  | • FAO: Assist MINAG and INGC in training communities on the establishment of natural resources management committees (CGRN) and disaster risk reduction  |  |
| resources<br>management in<br>districts at risk  | <ul> <li>UNDP: Support INGC and MICOA in training and raising awareness of local<br/>management committees, and implementing community projects; support IND in the<br/>implementation of a residual strategy for demining operations</li> </ul> | Maputo, Gaza,                                      |
|  | <ul> <li>UNESCO: Strengthen capacities of Community Multi-media centres and traditional<br/>leaders to empower local communities in disaster mitigation, risk reduction and<br/>environmental management</li> </ul>                              | Inhambane,<br>Zambézia, Sofala,<br>Tete and Manica |
|  | • UNFPA: Strengthen capacities in MMAS and INGC, local committees and women's associations to use a gender perspective in SRH, including HIV and AIDS in emergencies.  |  |
|  | • UNIDO: Capacity development of MICOA, ME, MITUR, MPMEs and CSOs on solid waste management, cleaner approaches for production and productive use of renewable energy  |  |
|  | • UN-HABITAT: Support communities in implementing participatory planning of disaster<br>preparedness and DRR for vulnerability reduction areas of natural disasters  |  |
|  | <ul> <li>IOM: Support ICS, FORCOM and INGC to strengthen capacity of community radio<br/>stations, communities and local government to receive and disseminate reliable early<br/>warning information</li> </ul>                                 |  |

|  | • UNEP: assist MIICOA in plans enhancing Ecosystem management particularly in regard to the Maputo Coastal zone  |                                      |
|--|--|--------------------------------------|
| Output 3.3: MINAG,<br>INGC and MICOA<br>have integrated<br>information<br>management and<br>monitoring systems | • WFP: Strengthen decentralised capacity of MINAG, INGC and MICOA to inform on potential hazards, undertake vulnerability and risk mapping, climate change monitoring and early warning  |                                      |
|  | <ul> <li>FAO: Technical assistance to MINAG to operationalize and expand the Forestry Sector<br/>Information System, to forecast crop production and to assess the food security<br/>situation</li> </ul>  | Central<br>Maputo, Gaza,             |
| for disasters, the use<br>of natural resources<br>and environment  | <ul> <li>UNDP: Technical assistance to INGC, MICOA and other key institutions for integrated<br/>and effective knowledge and information management systems on DRR and CCA</li> </ul>  | Inhambane,<br>Zambézia, Sofala,      |
|  | <ul> <li>UN-HABITAT: Technical assistance to INGC, MICOA and municipalities to strengthen<br/>tools for early warning based on risk and vulnerability mapping, GIS technologies and<br/>land use planning</li> </ul>   | Tete and Manica.                     |
|  | UNESCO: Strengthening UEM technical capacity for tsunami early-warning systems   |                                      |
| Output 3.4:<br>Communities in<br>disaster prone areas  | • WFP: Technical assistance on ICT, logistics for disaster preparedness and response capacity of INGC/CTGC, and direct provision of relief and recovery assistance to disaster affected populations  |                                      |
| benefit effectively<br>from emergency<br>preparedness,<br>humanitarian   | <ul> <li>UNICEF: Strengthen coordination of humanitarian preparedness and response capacity<br/>of INGC/CTGC and support social and behavioral change initiatives in communities to<br/>improve disaster resilience</li> </ul>   |                                      |
| assistance and early<br>recovery actions   | • FAO: Technical assistance to MINAG on the Contingency Plan and support the recovery of agricultural activities within communities affected by natural disasters  |                                      |
|  | • <b>IOM</b> : Humanitarian assistance and support to early recovery programmes for displaced persons and communities affected by natural disasters and resettlement of refugees going to third countries  |                                      |
|  | • UNHCR: Support INAR in the design of contingency plans and support IDPs after emergencies  | Maputo, Gaza,<br>Inhambane,          |
|  | <ul> <li>UN-HABITAT: Technical assistance to INGC and municipalities to include spatial, basic<br/>services and socio-economic planning in contingency and response measures and<br/>assistance in reconstruction</li> </ul>   | Zambézia, Sofala,<br>Tete and Manica |
|  | <ul> <li>UNFPA: strengthen capacity of MMAS and INGC to secure a gender perspective in<br/>contingency plans, and provide dignity kits and safe delivery</li> </ul>  |                                      |
|  | • UNDP: capacity development of INGC/CTGC to improve emergency procedures, early recovery, contingency plans, protocols, simulation exercises and response plans   |                                      |
|  | • WHO: Strengthen coordination and access to health services for people affected by disasters  |                                      |
|  | <ul> <li>UNESCO: Capacity building in prevention and monitoring of maritime and geological disasters</li> </ul>  |                                      |
|  | UNEP Technical assistance to MIcoa in capacity development of stakeholders in MEA (Montreal Protocol)  |                                      |
| Output 3.5: MINAG<br>and MICOA have a  | • <b>FAO</b> : Technical assistance to MINAG and MICOA in the review and update of political and legal framework on natural resources.   |                                      |
| strengthened policy<br>and regulatory<br>framework for   | • <b>UN- HABITAT:</b> Technical assitance to MICOA on land use planning in risk prone districts and provinces, and promote multi-risk strategies   |                                      |
| territorial planning<br>and sustainable<br>management of<br>natural resources                                  | <ul> <li>UNDP: Technical assistance to MICOA, MPD, MINAG, MITUR, MIREM, MPescas, MOPH-<br/>DNA, M Energia for the formulation and revision of policies, strategies, plans and<br/>projects on sustainable development</li> </ul>   | Central                              |
|  | • UNIDO: Assist MICOA and ME in mainstreaming cleaner production, sustainable tourism, use of waste and renewable energy into territorial and environmental policies, strategies and plans   |                                      |
|  | • <b>UNEP:</b> Technical assistance to MICOA with the national implementing entity accreditation requirements and process under the Adaptation Fund. Technical assistance to Micoa to develop plans and programs to influence land use planning and policy in dryland areas. Assist Micoa to in the preparartion of the Resource Efficient and Cleaner Production (RECP) conducive to policy and institutional framework |                                      |

### SOCIAL AREA

### PARP General Objective: human and social development

## UNDAF Outcome 4: Equitable provision of quality and essential social services ensure improved well being for all

vulnerable groups

| UNDAF outputs   | Roles / key actions  | Geographical<br>focus                               |
|---|--|---|
| Output 4.1:<br>MOPH ensures   | • UNICEF: Technical assistance and capacity building in policy formulation and strategic planning of rural and peri-urban water supply and sanitation  |   |
| quality in planning<br>and management of<br>sustainable water<br>supply, sanitation   | • UN-HABITAT: Technical assistance to implement the Informal Settlements Intervention Strategy; the Housing Policy, and on urban management and housing support services for Municipalities  | Central<br>and<br>Manica, Sofala,<br>Tete, Nampula, |
| services and human<br>settlements based on<br>strategic alliances   | • WHO: Technical assistance and capacity building in policy formulation, strategies for the prevention of environmental diseases   | Gaza andCabo<br>Delgado                             |
| Output 4.2:<br>Vulnerable groups  | UNICEF: Support to decentralized implementation of the WASH programs focusing on quality services, management / supervision, procurement, and M&E  | Manica, Sofala,<br>Tete, Nampula,                   |
| have access to safe<br>water supply and<br>sanitation<br>infrastructures in<br>rural and peri-urban<br>areas of targeted<br>provinces | <ul> <li>UNHCR: Technical and financial assistance for potable water and sanitation<br/>infrastructures in asylum-seekers and refugees concentration areas</li> </ul>  | Gaza, Cabo<br>Delgado                               |
| Output 4.3<br>MMAS in   | • WFP: Advocacy for social protection and institutional support to MMAS for the creation of the National Council on Basic Social Security and a Social Action SWAP,  |   |
| collaboration with<br>other key sectors<br>manages and  | UNICEF: Technical and financial assistance to MMAS for the effective functioning of the National Council on Basic Social Security and the creation of a Social Action SWAP   |   |
| coordinates a<br>sustainable social<br>protection<br>programme in a more<br>integrated manner   | <ul> <li>ILO: Technical support and capacity building in design, revision and expansion of SP<br/>programs, and the creation of a SWAP and the National Council on Basic Social Security</li> </ul>  | Central   |
| Output 4.4<br>MMAS<br>operationalises   | <ul> <li>ILO: Technical and financial assistance for the Management, Information and<br/>monitoring systems and capacity building for the management and implementation of<br/>SP programs</li> </ul>  |   |
| instruments and<br>mechanisms for<br>increased  | • WFP: Support to MMAS and INAS for the design and implementation of the PNASP and PASD, through cash and vouchers   |   |
| effectiveness and<br>coverage of social<br>protection   | <ul> <li>UNICEF: Strengthen capacities of MMAS and INAS in the management (HR, finance,<br/>information and community case management) and implementation of social<br/>protection programmes</li> </ul>   | All provinces                                       |
| programmes at all<br>level  | <ul> <li>UNHCR: Capacity-building of MMAS and INAR for a better integration of basic social<br/>assistance services at refugee concentration areas</li> </ul>  |   |
| <b>Output 4.5</b><br>Education Institutions   | UNESCO: Support MINED to improve school management, HIV & AIDS response including sexual and reproductive health in the education sector   |   |
| in partnership with<br>communities apply a<br>holistic approach in<br>the implementation  | <ul> <li>UNICEF: Support MINED to implement a multi-sectoral approach to school quality, life<br/>skills and HIV/AIDS prevention education for 10-14 age-group, prevention of violence<br/>and tracks learner assessment</li> </ul>              | Selected districts<br>in:<br>Gaza Tete,             |
| of quality education<br>services, particularly<br>to the most   | <ul> <li>UNFPA: Support MINED at central and provincial levels to improve access to, and<br/>demand for, HIV and gender-based violence prevention, and, sexual and reproductive<br/>health services by means of counseling in schools</li> </ul> | Zambézia,<br>Nampula, Cabo<br>Delgado               |
| vulnerable groups in the selected districts   | <ul> <li>WHO: Assist MISAU in promoting and implementing the Basic Package of Health in<br/>Schools in coordination with MINED</li> </ul>  |   |

|  | UNHCR: Support MINED to improve education infrastructures and provide uniforms   |  |
|--|--|--|
|  | and teaching material at the Refugee Center  |  |
|  | • WFP: Assist MINED to implement a school meal programme through direct provision of food assistance in selected food insecure districts and test alternative homegrown school meals models for scale up                                     |  |
| Output 4.6<br>Ministry of education<br>has standards and   | • UNESCO: Strengthen capacities of MINED in evidence-based holistic teacher's training ,<br>Education Management Systems (EMIS) and in mainstreaming sexual reproductive<br>education incl, HIV & AIDS                                       |  |
| mechanisms for the implementation of   | <ul> <li>UNICEF: Strengthen institutional capacity of MINED on teacher training/supervision,<br/>national standards on school quality and learner assessment through SWAp</li> </ul>   | Selected district  |
| quality education<br>services at all levels  | <ul> <li>UNFPA: Technical and financial assistence to MINED on policies and programmes that<br/>secure HIV prevention, SRH and combat gender violence in schools</li> </ul>  | in:<br>Gaza, Tete,<br>Zambézia,                            |
|  | <ul> <li>WHO: Support MoH in promoting healthy schools initiatives; healthy styles life and<br/>training and communications activities on key risk factors of communicable and non-<br/>communicable diseases</li> </ul>                     | Nampula, Cabo<br>Delgado                                   |
|  | <ul> <li>WFP: Assistance to MINED to develop a national school feeding strategy and action<br/>plan based on local resources</li> </ul>  |  |
| <b>Output 4.7:</b><br>MISAU improves   | • UNFPA: strengthen reproductive health commodity security; policy development in SRH, improve SRH data quality focusing on maternal mortality and adolescent health   |  |
| human resources,<br>health financing,<br>procurement/supply  | <ul> <li>UNICEF: Technical and financial support to PROSAÚDE, strengthen procurement and<br/>supply chain management, support planning &amp; budgeting and promote equity</li> </ul>   | Central and  |
| chain management<br>and leadership for<br>the provision of   | <ul> <li>WHO: Policy advice and development; technical assistance for financial management;<br/>M&amp;E Health Information System, essential medicines, laboratory and research in<br/>human resources</li> </ul>                            | Inhambane,<br>Maputo<br>Cabo Delgado,                      |
| quality services,<br>particularly for the<br>most vulnerable   | • <b>IOM</b> : Advocate with MISAU for Migrant's Right to Health and support MISAU and other health service providers to implement the WHA resolution 61:17  | Zambézia, Tete,<br>Gaza                                    |
| groups<br><b>Dutput 4.8:</b><br>Health units in<br>underserved districts   | <ul> <li>WHO: Policy advice and development; Capacity building in M&amp;E focusing on measles<br/>and Polio elimination, newborn and child health care; Reach Every District (RED),<br/>introduce new vaccine</li> </ul>                     |  |
| increase coverage of<br>preventive and<br>curative services for<br>children under five at<br>primary, secondary<br>and tertiary health<br>care level   | • UNICEF: Provide technical and financial support for routine immunization and national campaigns against measles/polio/tetanus; support roll out of community case management (APEs), strengthen interventions to reduce neonatal mortality | Selected district:<br>in all provinces                     |
| <b>Dutput 4.9:</b><br>Health units in the<br>ive most  | • UNFPA: Capacity development, supervision and monitoring of health professionals (pre service and in service), capacity development of peer educators of youth associations and CBO   |  |
| underserved<br>provinces increase<br>coverage of<br>integrated and<br>gender sensitive<br>quality services for<br>reproductive and<br>sexual health at<br>primary, secondary<br>and tertiary health<br>care level. | <ul> <li>WHO: Policy advice and development; Capacity building and M&amp;E in Essential &amp;<br/>Emergency Obstetric Care, maternal and perinatal death audits; family planning and<br/>cervical and breast cancer</li> </ul>               | Cabo Delgado<br>Nampula<br>Zambezia<br>Sofala<br>Inhambane |
| <b>Output 4.10:</b><br>Health Units in the   | <ul> <li>UNICEF: Provide technical advice, and support and monitor distribution of malaria<br/>commodities (LLINs, RDT, antimalarials), support prevention/control of cholera and</li> </ul>   | Central<br>and   |
| seven most<br>underserved<br>provinces provide key<br>interventions to<br>children, women and  | <ul> <li>WHO: Technical assistance, M&amp;E, research, advocacy and integrated diseases<br/>surveillance and response (IDSR) with focus on malaria, neglected tropical diseases,</li> </ul>  | Gaza, Zambezia<br>Nampula, Tete<br>Manica,                 |

| other vulnerable<br>populations for<br>prevention and<br>control of other<br>communicable and<br>non-communicable<br>diseases |  |                                 |
|---|--|---------------------------------|
| Output 4.11:<br>MISAU and SETSAN,<br>in coordination with<br>other partners,<br>secure access to                              | <ul> <li>WHO: Policy advice, capacity building, M&amp;E and research on nutrition surveillance,<br/>infant and young child feeding</li> </ul>  |                                 |
|   | <ul> <li>UNICEF: Support Multisectoral Plan to Reduce Chronic Malnutrition, improve infant<br/>and young child feeding practices, food fortification, nutrition of girls &amp; women of<br/>reproductive age, acute malnutrition treatment</li> </ul>                        | Central<br>and                  |
| quality interventions<br>for nutrition and food<br>security for children  | <ul> <li>FAO: Technical guidance to MINED to improve nutritional education through school gardening methodology and to MINAG to promote urban agriculture</li> </ul>   | all provinces                   |
| and their families.   | <ul> <li>WFP: assistance to MISAU and SETSAN to roll out the Programa de Reabilitacao<br/>Nutricional (PRN), the National Action Plan for the Reduction of Chronic Malnutrition<br/>in line with the National Strategy on Food Security and Nutrition (ESAN II)</li> </ul>   |                                 |
| Output 4.12<br>MoH increases the  | • WHO: Technical guidance to MISAU to develop guidelines, build capacity in ART/TB, procurement and monitoring of TB/HIV drug resistance   |                                 |
| coverage of quality<br>care, treatment and<br>support services for  | • UNICEF: Technical assistance to MoH for the coordination, implementation and quality control of paediatric services and support to community-based adherence systems   | Central                         |
| People Living with<br>HIV (PLHIV) and TB<br>patients, in particular   | <ul> <li>UNAIDS: Catalyze the next phase of treatment, care and support to deliver a radically<br/>simplified treatment platform for people living with HIV and will also cut new infections<br/>by scaling up treatment access</li> </ul>                                   | and<br>all provinces            |
| of those with unmet<br>needs  | <ul> <li>WFP: Ensure effective nutritional rehabilitation of HIV+ malnourished patients through<br/>in-kind distribution of CSB to MISAU in selected Health centres and clinics</li> </ul>   |                                 |
| Output 4.13<br>HIV prevention   | • WHO: Technical guidance to MISAU to develop guidelines, build capacity in PMTCT and monitoring the implementation of HIV prevention activities including male circumcision   |                                 |
| institutions provide<br>quality services, with<br>emphasis on the<br>most vulnerable  | <ul> <li>UNICEF: Technical assistance to MISAU on Early Infant Diagnosis (EID) and on the<br/>provision of prevention services for youth, strengthen the multisectoral approach and<br/>referral systems</li> </ul>  |                                 |
| groups to HIV<br>infection  | <ul> <li>UNAIDS: Technical assistance to the CNCS, the MISAUand civil society organisations in<br/>the development and implementation of HIV prevention policies and strategies</li> </ul>   |                                 |
|   | <ul> <li>UNESCO: Technical and financial assistance to ARPAC/MISAU (IMT) on the Socio-<br/>Cultural Approach to HIV&amp;AIDS assistance to MINED and MISAU for the development<br/>of culturally appropriate school and community-based SRH education programs</li> </ul>    | Central<br>and<br>all provinces |
|   | <ul> <li>UNFPA: Technical assistance to GoM and CSOs on policies and programmes for HIV<br/>prevention through youth-friendly services and distribution and demand creation for<br/>male and female condoms</li> </ul>   | ·                               |
|   | <ul> <li>ILO: Support the labor inspectorate to monitor the implementation of legislation on<br/>HIV/AIDS in the workplace and support ECOSIDA, workers' organizations and the<br/>informal sector to develop policies and programs responding to HIV/AIDS and TB</li> </ul> |                                 |
|   | <ul> <li>IOM: Strengthen capacity of Governmental and non-Governmental HIV service<br/>providers in prevention and care model in migration-affected communities - in and<br/>outside of Mozambique</li> </ul>  |                                 |
| Output 4.14<br>The national HIV-  | • WHO: Technical guidance to the government in developing, implementing, monitoring and evaluating HIV multi-sectoral district and provincial plans of   |                                 |
| coordination body<br>coordinates<br>effectively the<br>multisectoral<br>national HIV/AIDS<br>strategy at central              | • <b>UNAIDS</b> : Technical assistance to coordinate, monitor, moblise resources, advocate and create synergies with partners in order to strengthen the national HIV response   | Central<br>and<br>all provinces |
| and decentralized<br>levels   |  |                                 |

# PARP General Objective: Human and social development

| UNDAF outputs   | Roles / key actions  | Geographical<br>focus             |
|---|--|-----------------------------------|
| Output 5.1:<br>The most vulnerable<br>communities in<br>targeted provinces<br>use effectively water<br>supply and sanitation<br>infrastructures     | <ul> <li>UNICEF: Support to decentralized implementation of WASH programs focusing on<br/>quality services, management / supervision, procurement and M&amp;E</li> </ul>   |                                   |
|   | • UN-HABITAT: Capacity building of Municipalities and service providers in participatory planning and management of water and sanitation services  | Manica, Sofala,<br>Tete, Nampula, |
|   | <ul> <li>WHO: Technical Assistance to CBOs and service providers through institutional<br/>capacity building in hygiene promotion, M&amp;E and supply of essential equipment</li> </ul>  | Gaza, Cabo<br>Delgado             |
|   | • <b>UNV:</b> Advocacy for mobilization of community members as volunteers for the maintenance of water infrastructure   |                                   |
| Dutput 5.2<br>Persons suffering   | <ul> <li>WFP: Technical and in-kind support to MMAS/INAS to provide complementary assistance to food insecure orphans and other vulnerable groups</li> </ul>   |                                   |
| rom social and<br>economic exclusion  | • UNICEF: Strengthen capacities of GoM and CSO in providing access of OVC to psycho-<br>social support programmes, alternative care and legal assistance   |                                   |
| nave maximized<br>social protection<br>penefits through   | • <b>UNHCR</b> : Provide directly protection, shelter, food security, health care, education services and durable solutions to vulnerable individuals with specific needs  | All provinces                     |
| complementary<br>assistance   | IOM: Provide social protection services to the most vulnerable migrants  |                                   |
| Dutput 5.3:   | • UNESCO: Technical and financial assistance to adult literacy providers in Government and CSOs for the expansion of the integrated adult education model  |                                   |
| Communities have<br>access to integrated<br>and functional<br>training programmes<br>for education of<br>young people and<br>adults in the selected | <ul> <li>UNFPA: Technical and financial assistance to the implementation of out of school<br/>policies and programmes promoting HIV prevention, SRH and combat gender-based<br/>violence</li> </ul>  | Nampula, Sofala<br>and Zambezia   |
| districts<br><b>Dutput 5.4:</b><br>/ulnerable groups in   | <ul> <li>UNFPA: Support information, education and communication for SRH, linkages<br/>between health facility and community</li> </ul>  |                                   |
| selected provinces<br>know the main risk<br>factors related to  | • UNICEF: Support behaviour change communication on child health, malaria, diarrhoeal diseases, nutrition and prevention of early pregnancies  | Cabo Delgado,<br>Nampula,         |
| nealth, food security<br>and nutrition  | • WHO: Provide technical support in communication for health and health education to communities for promoting healthy life styles.  | Zambézia and<br>Tete              |
| Output 5.5<br>Selected<br>communities adopt   | • UNICEF: Support implementation and monitoring of PEN III Communication strategy for behavior change, focusing on condom use, counselling and testing, sexual abuse prevention and reduction of multiple and concurrent partners                              |                                   |
| socio-cultural norms<br>hat reduce the<br>vulnerability of girls  | • WHO: Disseminate best practices and provide technical guidance to the government in defining norms and means of reducing women and girls vulnerability   |                                   |
| and women to be<br>nfected by HIV/AIDS  | <ul> <li>UNAIDS: Support to the CNCS and MMAS to ensure that national HIV and AIDS<br/>strategies and actions respond to the needs and rights of young and women</li> </ul>  | Central                           |
|   | <ul> <li>IOM: Build capacity of migration-affected communities for social and behaviour<br/>change, with a focus on gender and working with men (mine workers, transport<br/>corridors, port communities, and commercial agriculture sector)</li> </ul>        | and<br>all provinces              |
|   | <ul> <li>UNFPA: Support to community-based solutions to remediate girls' deficit in realization of human rights, strengthen girls' support groups, and diffusion of experiences of sustainable cultural change to curb girls' vulnerability for HIV</li> </ul> |                                   |
|   | • <b>UNESCO</b> : Technical and financial assistance for the mobilization of traditional leaders for the adoption of gender adequate practices in the community, linked with sexual behavior, in selected districts  |                                   |

### **GOVERNANCE AREA**

# PARP General Objective: Good Governance

# **UNDAF Outcome 6:** Strengthened democratic governance systems and processes guarantee equity, rule of law and respect of human rights at all levels

| UNDAF outputs   | Roles / key actions  | Geographical<br>focus        |
|---|--|------------------------------|
| Output 6.1:<br>The Specialised<br>Parliamentary<br>Commissions are  | <ul> <li>UNDP: Technical support on PFM and service delivery to national Parliament and<br/>Provincial Assemblies, and to national Parliament on legislation matters</li> </ul>  |                              |
|   | • <b>UNWomen:</b> Technical advice to Parliament on the oversight of the implementation of gender related laws and plans   | Central and Gaza             |
| strengthened to<br>initiate and monitor<br>the application of   | <ul> <li>UNICEF: Technical advice to Parliament and MPD/MF on PFM and advocacy to parliament on the rights of children and women with an equity perspective</li> </ul>   | Nampula, and<br>Cabo Delgado |
| legislation and<br>budget oversight   | <ul> <li>UNFPA: Advocacy to Youth and Women Parliament Groups, for the promotion of<br/>issues related to legislation on SSR, gender and HIV</li> </ul>  |                              |
|   | <ul> <li>UNESCO: Advocacy for the right to information and Parliamentary approval of the<br/>broadcasting law; Support the elaboration of community radio and TV broadcasting law</li> </ul>   |                              |
| <b>Output 6.2:</b><br>Vulnerable groups   | • <b>UNDP:</b> Provide technical assistance and advice to STAE on electoral civic education and its integration on educational curriculum via MoE  |                              |
| particularly at<br>decentralised level<br>increase their<br>awareness of<br>electoral civic<br>responsibility | UNESCO: Provide technical assistance and training to community radios on electoral civic education   | Central                      |
| Output 6.3:<br>MPD effectively  | <ul> <li>UNESCO: Provide TA to MPD and advocate for the mainstreaming of culture and<br/>human rights in programming at central level.</li> </ul>  |                              |
| coordinates the<br>planning,<br>implementation, and   | <ul> <li>UNFPA: Provide technical assistance to Ministries of Education, Health, Youth and<br/>Sports, and the Ministry of Women and Social Action for the integration of Human<br/>Rights, with specific emphasis on sexual reproductive rights in planning.</li> </ul> | Central                      |
| monitoring cycle of<br>PES with particular<br>attention to  | <ul> <li>ILO: Provide technical assistance to DNPDR-MAE for effective and integrated<br/>implementation of strategies for local development</li> </ul>   |                              |
| vulnerable groups   | <ul> <li>UNWomen: Provide technical advice and financial support to MPD and MMAS on<br/>gender responsive planning, budgeting, monitoring, evaluation and oversight based on<br/>the harmonized methodologies</li> </ul>   |                              |
|   | <ul> <li>UNICEF: Provide advisory services to MPD and other actors on child rights and equity<br/>considerations in the planning processes and TA on aid co-ordination</li> </ul>  |                              |
| Output 6.4:<br>The national<br>statistical system   | • UNICEF: Technical assistance to INE, ENE and Line ministries in the collection, analysis use and dissemination of disaggregated national data with special focus on women and children   | Central                      |
| produces, analyses,<br>and disseminates<br>quality data to  | <ul> <li>UNDP: Production of MDG reports, national human development reports, and other<br/>policy documents and their dissemination at sub-national levels</li> </ul>   |                              |
| promote the<br>achievement of the<br>MDGs   | • <b>ILO</b> : Support INE and MITRAB and other key stakeholders in the development of an effective and inclusive labour market information system   |                              |
| Output 6.5:   | • UNESCO: Advocacy for the ratification of conventions and international instruments   |                              |
| International and<br>regional human<br>rights instruments   | <ul> <li>ILO: Advocate for the ratification of ILO Conventions on Maternity and Workers with<br/>Family responsibilities as well as ILO's Priority Conventions, and support the<br/>implementation of ILO's Core Conventions</li> </ul>                                  |                              |
| implemented and<br>monitored  | • UNDP: Technical assistance to the National Human Rights Commission and MJ NHRC on the national plan for the protection and promotion of human rights and the UPR   | Central                      |
|   | • UNICEF: Provide technical assistance to MMAS to implement and monitor CRC and CEDAW provisions and human rights conventions, including the National Plan of Action for children  |                              |
|   | • UNHCR: Advocacy for ratification or withdrawal of Reservations of Statelessness, IDPs  |                              |

|  | and Refugee Convention; Monitor International Human Rights Conventions (UPR)  |                                      |
|--|---|--------------------------------------|
|  | • OHCHR   |                                      |
| <b>Output 6.6</b> :<br>Populations in<br>Mozambique have   | <ul> <li>UNICEF: Advocacy and TA for: access to justice for children; national awareness and<br/>capacity on children's rights issues; development of legislation and policies; and<br/>reporting on the CRC</li> </ul>           | Central                              |
| increased access to<br>justice and human<br>rights protection  | <ul> <li>UNDP: Technical assistance on the development and implementation of innovative<br/>justice instruments and awareness raising of human rights (especially women)</li> </ul>   | and<br>selected districts            |
|  | <ul> <li>UNHCR: Support to Administrative Tribunal and NGOs/CBOs to enable access to<br/>legal/justice services and capacity building of MJ and MINT in law enforcement</li> </ul>  | in: Sofala,<br>Nampula,<br>Inhambane |
|  | <ul> <li>UNICRI: Support capacity building and technical assistance to MinJust, MinInt, Mmas,<br/>PGR, Tribunal for Minors, MinEdu and MinTrab in their capacities of dealing with<br/>minors in conflict with the law</li> </ul> |                                      |
| Output 6.7:<br>MINT and MINEC in   | UNHCR: Technical and financial assistance to the GoM for enhanced protection-<br>sensitive migration and border management and advocate for refugee protection  |                                      |
| collaboration with<br>provincial partners<br>manage migration<br>flows in a protection-<br>sensitive manner. | • <b>IOM:</b> Technical and financial assistance to the GoM for enhanced protection-sensitive migration and border management and advocate for the technical the benefits of migration  | Central                              |

## PARP General Objective: Good Governance

# **UNDAF Outcome 7:** People in Mozambique participate in shaping and monitoring a transparent and equitable national development agenda

| UNDAF outputs   | Roles / key actions   | Geographical<br>focus                                  |
|---|---|--|
| Output 7.1: Targeted<br>vulnerable groups<br>participate actively in<br>the development<br>discourse  | • UNICEF: Support expansion of Child-to-Child and Youth-to-Youth Media Networks and the implementation of participatory communication initiatives with a focus on children and young people   |  |
|   | • <b>UNFPA:</b> Strengthen capacities of vulnerable groups to demand for their basic human rights and for the application of the law on domestic violence against women   |  |
|   | <ul> <li>ILO: Increase knowledge of partners and wider public on workers' rights and social<br/>dialogue, enabling partners to carry out awareness raising activities</li> </ul>  | Central and  |
|   | • <b>UNESCO:</b> Capacity building for democratic civic education through community education and advocate for the mobilization of traditional leaders for cultural and child rights  | Sofala, Nampula<br>Zambézia, Tete,<br>Gaza, Manica and |
|   | • UNICRI: Set-up of a radio programme run by minors to disseminate information to on the significance of being a minor at risk or in conflict with the law  | Cabo Delgado   |
|   | <ul> <li>UNHCR: Technical assistance to refugees and asylum-seekers to produce and<br/>disseminate information on the fulfillment of their basic human rights</li> </ul>  |  |
|   | <ul> <li>UNWOMEN: Training and technical support to women for increased participation and<br/>engagement in the local consultative councils and advocacy vis-à-vis local government<br/>and leaders. (Niassa Province)</li> </ul>           |  |
| Output 7.2: Civil society and private   | UNDP: Support quality participation of civil society in provincial Development     Observatories and District Consultative Councils and the National Forum of APRM  |  |
| sector<br>representatives<br>participate<br>effectively in<br>planning and<br>monitoring<br>mechanisms of<br>development<br>policies, strategies<br>and programmes. | <ul> <li>UNICEF: Support MPD and CSOs at community level on budget monitoring,<br/>coordinated CSO and private sector advocacy, partnership, and capacity development<br/>through the Civil Society Forum for Child/Human Rights</li> </ul> |  |
|   | • <b>UNFPA:</b> Strengthen capability of women and youth to demand for their human rights and for the application of the law on domestic violence against women   | Central and Gaza,<br>Nampula and<br>Cabo Delgado,      |
|   | <ul> <li>ILO: Strengthen capacities of the Comissao Consultiva do Trabalho and workers' and<br/>employers' organizations in social dialogue and effective policy formulation and<br/>programming</li> </ul>                                 |  |
|   | <ul> <li>UNESCO: Support CSOs advocacy for EFA and community involvement of communities<br/>in school management; Support Teachers organizations and in dissemination of the</li> </ul>   |  |

|  | ILO/UNESCO recommendations on Teachers Status   |               |
|--|---|---------------|
|  | <ul> <li>UN-HABITAT: TA to municipalities and CSOs for participatory urban planning<br/>budgeting processes and support the development of the National Urban Forum and<br/>other urban fora</li> </ul> |               |
|  | <ul> <li>UNV: Support MINJUS and the National Volunteer Council the creation of a National<br/>Volunteer Agency in view of enhancing collboration between the government and CSO</li> </ul>             |               |
| Output 7.3:<br>The media use<br>effectively<br>information for | UNICEF: Support the expansion of the Child-/Rights-Friendly Media Network and promote community radio and public broadcasting with special attention to HIV and AIDS                                    |               |
| equitable<br>development                                       | <ul> <li>UNFPA: Support the media in the dissemination of information concerning gender<br/>issues, promoting women's human rights, at all levels</li> </ul>  |               |
|  | <ul> <li>UNESCO: Support the advocacy by media, CSO's and CMC Association's owners for the<br/>approval of the law on freedom of expression and right to information</li> </ul>                         | All provinces |
|  | <ul> <li>UNWOMEN: support media to become more gender sensitive and contribute to public<br/>education on women's rights and gender equality particularly at the local level</li> </ul>                 |               |
|  | • WHO: Support strengthening of capacities of journalists for reporting on health and social development issues.  |               |
|  |   |               |

## PARP General Objective: Good Governance

**UNDAF Outcome 8:** Government and civil society provide coordinated, equitable and integrated services at decentralized level

| UNDAF outputs  | outputs Roles / key actions  |   |  |  |
|--|--|---|--|--|
| <b>Output 8.1:</b> MAE<br>and MPD implement<br>selected strategic<br>areas of the Service<br>Charter including the<br>decentralisation<br>policy and strategy in<br>selected provinces | <ul> <li>UNDP: implementation of the decentralization policy and strategy at least in 5 strategic intervention areas; development of the Service Charter; piloting of citizen's report cards</li> <li>UNCDF: Strengthen fiscal and institutional capacities at District and Provincial levels to foster participatory local development, in particular for enhanced food security</li> </ul> | Central and<br>Gaza, Nampula<br>and Cabo<br>Delgado |  |  |
| Output 8.2: MAE and MPD establish the  | • UNDP: Technical and financial support for the creation of the knowledge management centers for local governance  |   |  |  |
| integrated<br>information and<br>knowledge   | <ul> <li>UNFPA: Technical assistance to INE for adoption of IMIS at province and district levels<br/>and support the use of socio-demographic data in district dignostic and planning</li> </ul>   | Central and Gaza,<br>Nampula, Cabo                  |  |  |
| management system<br>for decision making<br>at decentralized level   | • UNICEF: Support INE in effective collection, dissemination and monitoring of disaggregated data, particularly on women and children, at provincial and district levels and capacity development for statistical literacy   | Delgado   |  |  |
| Output 8.3: Selected<br>provincial<br>governments,   | • UNWomen: capacity building and technical assistance on gender responsive planning,<br>budgeting and monitoring at local government staff and women in Local consultative<br>councils   |   |  |  |
| districts and<br>municipalities<br>integrate cross-  | • <b>UNDP</b> : Support the implementation of the National Program for Decentralized Planning and Finance and the elaboration of methodologies for integrating cross-cutting issues  |   |  |  |
| cutting issues in the<br>cycles of planning<br>and monitoring of   | <ul> <li>UNFPA: Support MPD to deliver trainings and a harmonized Methodological<br/>Framework to integrate cross-cutting issues (gender and HIV/AIDS) in PESOE and<br/>PESOD</li> </ul>   | Gaza, Nampula                                       |  |  |
| PESOE and PESOD.   | • UNESCO: Advocacy and technical assistance for the integration of culture, gender and human rights principles in planning at decentralized level  | and Cabo<br>Delgado                                 |  |  |
|  | <ul> <li>FAO: Support SETSAN and Government planning bodies in mainstreaming Food<br/>Security and Nutrition aspects into provincial, district and municipal plans</li> </ul>  |   |  |  |
|  | <ul> <li>UNCDF: Establish gender equitable local development fund to supplement district's<br/>expenditures to promote women empowerment and greater gender equality</li> </ul>  |   |  |  |
|  | • UNICEF: Strengthen PFM capacities and support provincial and district planning and<br>budgeting processes and the use of information about women and children for decision   |   |  |  |

|   | making  |                                   |  |
|---|---|-----------------------------------|--|
| Output 8.4: Victims<br>of abuse have access<br>to integrated                              | • UNWomen: support national partners in developing, implementing and monitoring of<br>a multi-dimension and integrated approach to the prevention and support to redress<br>VAWG                            |                                   |  |
| prevention and<br>response services by<br>police, social action,<br>health and justice in | <ul> <li>UNFPA: Technical and financial assistance to MMAS, MISAU, MINT and women's organizations for the provision of integrated services for women and girls victims of violence</li> </ul>               | Central and Gaza,                 |  |
| an integrated<br>manner.  | • UNESCO: Technical assistance for the integration of traditional legal framework into the enactment of the formal legal system   | Sofala, Manica,<br>Nampula, Tete, |  |
|   | <ul> <li>UNICEF: Technical and financial assistance to MINT, MINJUS, MMAS, MISAU, MINED<br/>and Courts to prevent and respond to child abuse</li> </ul>   | Zambezia, and<br>Cabo Delgado     |  |
|   | <ul> <li>UNHCR: Capacity building to INAR, Police and Border Guards in improving response<br/>and legal assistance to cases involving refugees and asylum-seekers</li> </ul>                                |                                   |  |
|   | <ul> <li>IOM: Technical and financial assistance to prevent, prosecute, and protect in cases of<br/>human trafficking</li> </ul>  |                                   |  |
| Output 8.5: Civil registration and  | UNHCR: Strengthen civil registration system at national and local level and support mobile brigades in remote areas and justice bodies to address statelessness   |                                   |  |
| notary services in<br>coordination with<br>civil society ensure<br>increased access to    | <ul> <li>UNICEF: Support MINJUS to ensure roll out of national civil registry as well as<br/>consolidation, operationalization and digitalization of birth registration system at all<br/>levels</li> </ul> | Central and all provinces         |  |
| citizens.   | • <b>UNESCO:</b> Advocacy and technical assistance for the mobilization of traditional leaders and Parent's Associations for birth registers and for the right to citizenship                               |                                   |  |

### **ANNNEX 3: Format of AWP around national Ministries**

|               | Parceiro do Governo: XXX                                      |                    |                         |                          |   |                 |  |  |  |  |
|---------------|---|--------------------|-------------------------|--------------------------|---|-----------------|--|--|--|--|
|               | Agências e Título do Programa: XXX<br>Objectivos do PARP: XXX |                    |                         |                          |   |                 |  |  |  |  |
|               | (Sub-) Programas do Governo 1 (código em e-Sistafe):          |                    |                         |                          |   |                 |  |  |  |  |
|               | <u>Metas anuais do Programa 1</u> :<br>-<br>-<br>-            |                    |                         |                          |   |                 |  |  |  |  |
| Agência<br>NU | Actividades Principais  | Orçamento<br>total | Orçamento<br>assegurado | Orçamento<br>a mobilizar | Fundos a<br>transferir ao<br>Ministério | UNDAF<br>output |  |  |  |  |
|               |   |                    |                         |                          |   |                 |  |  |  |  |
|               |   |                    |                         |                          |   |                 |  |  |  |  |
|               | (Sub-) Programas do Governo 2 (código em e-Sistafe):          |                    |                         | I                        |   |                 |  |  |  |  |
|               | <u>Metas anuais do Programa 2</u> :<br>-<br>-<br>-            |                    |                         |                          |   |                 |  |  |  |  |
| Agência<br>NU | Actividades Principais  | Orçamento<br>total | Orçamento<br>assegurado | Orçamento<br>a mobilizar | Fundos a<br>transferir ao<br>Ministério | UNDAF<br>output |  |  |  |  |
|               |   |                    |                         |                          |   |                 |  |  |  |  |

ANNEX 4: Format for annual Common Budgetary Framework

|                 | Output indicators<br>and annual targets | KEY Activities | RESPON                           | REQUIRED ANNUAL BUDGET (USD) |                                   |                                   |                            |                    |  |
|-----------------|---|----------------|----------------------------------|------------------------------|-----------------------------------|-----------------------------------|----------------------------|--------------------|--|
| Ουτρυτ          |   |                | SIBLE<br>PARTY<br>(UN<br>agency) | Total                        | Core/<br>regular/<br>assesse<br>d | Other/<br>extra-<br>budgetar<br>y | One Fund<br>allocatio<br>n | To be<br>mobilized |  |
| Output 1        |   |                |                                  |                              |                                   |                                   |                            |                    |  |
|                 |   |                |                                  |                              |                                   |                                   |                            |                    |  |
|                 |   |                |                                  |                              |                                   |                                   |                            |                    |  |
|                 |   |                |                                  |                              |                                   |                                   |                            |                    |  |
| Output 2        |   |                |                                  |                              |                                   |                                   |                            |                    |  |
|                 |   |                |                                  |                              |                                   |                                   |                            |                    |  |
|                 |   |                |                                  |                              |                                   |                                   |                            |                    |  |
|                 |   |                |                                  |                              |                                   |                                   |                            |                    |  |
| Total resources |   |                |                                  |                              |                                   |                                   |                            |                    |  |

| Government<br>Planning<br>and PARP<br>monitoring | BER (n-1)  | PES Review<br>PAF Review   | MTEF<br>(N+1 to<br>3) by<br>MF &<br>MPD | MTEF<br>continues  | MTEF envelop &<br>ceilings approved<br>Initial budget<br>ceilings for PES<br>budget & MTEF                                  |     | SB proposal<br>submitted<br>to MPD &<br>MTEF at nat.<br>& prov. level | SB (n+1)<br>drafted<br>by MPD<br>& MF    | SB sent to<br>Council of<br>Ministers<br>by 15 <sup>th</sup> and<br>Parliament<br>by 30th |   |   | SB (n+1)<br>discussed by<br>Parliament<br>until 31st  |
|--|--|--|---|--|---|-----|---|--|---|---|---|---|
|  | Jan  | Feb  | Mar                                     | Apr  | Мау   | Jun | Jul   | Aug                                      | Sep   | Oct   | Nov   | Dec   |
| UNDAF<br>Planning,<br>Monitoring<br>& Reporting  | Review of<br>agency<br>contributio<br>ns to the<br>UNDAF at<br>DRG level | UNDAF<br>report and<br>update of<br>UNDAF<br>database<br>UNDAF<br>Steering<br>Committee:<br>Annual<br>Review |   | Prepare<br>indicative<br>annual<br>actions<br>and<br>budgets in<br>support of<br>national<br>planning<br>process | Organize joint<br>meetings with<br>GoM to review<br>UN priorities   |     |   |  |   |   | Finalize AWP<br>and annual<br>budget with<br>GoM / IP | Finalize AWP<br>and annual<br>budget with<br>GoM / IP |
| ODAMOZ   | Update<br>last<br>quarterly<br>disbursem<br>ent in<br>ODAMoz             | Quality<br>check of<br>uploads by<br>RCO   |   | Update<br>first<br>quarterly<br>expenditu<br>res   | Quality check of<br>uploads by RCO<br>Update planned<br>commitment<br>(n+1)   |     | Update of<br>previous<br>quarter<br>expenditure<br>s                  | Quality<br>check of<br>uploads<br>by RCO |   | Update<br>of<br>previous<br>quarter<br>expendit<br>ures | Quality<br>check of<br>uploads by<br>RCO              |   |
| State<br>Budget                                  |  | Reporting<br>on MTEF<br>(n+1 to 3)   |   |  | Provide indicative<br>commitment<br>(n+1) to sector<br>Ministries<br>Send financial<br>commitment<br>letter (n+1) to<br>DNO |     |   |  |   |   |   | 96  |

### ANNEX 5: Integrated planning, M&E and reporting calendar

### ANNEX 6: Format of UNDAF Annual Review report (max. 8 pages without matrices)

### I. Introduction (max. 0.5 page)

- II. Main annual achievements around per UNDAF outcome (max. 3-4 pages in total)
  - Highlights per outcome
  - Special consideration to crosscutting issues

### III. Resource mobilization and use of funds (max. 1 page)

- Overview table on mobilized and spent resources per outcome and in total
- Brief analysis about the funding situation of the UNDAF Action Plan

### IV. Conclusions and recommendations (max. 2 pages)

- Global appreciation of the UN intervention
- Best practices, challenges and lessons learnt
- Recommendations for the next year

### V. ANNEX: Consolidated Reporting matrix

|            |   |  |                                 | RESPONSI                       | ANNUAL EXPENDITURES |                               |                                   |                        |  |
|------------|---|--|---------------------------------|--------------------------------|---------------------|-------------------------------|-----------------------------------|------------------------|--|
| OUTPUT     | OUTPUT<br>INDICATORS<br>and annual<br>targets | ACHIEVEMENTS (based on output<br>indicators) | PROGRESS towards out<br>outcome | BLE<br>PARTY<br>(UN<br>agency) | Total               | Core/<br>regular/<br>assessed | Other/<br>extra-<br>budgetar<br>Y | One Fund<br>allocation |  |
| Output 1   |   |  |                                 |                                |                     |                               |                                   |                        |  |
|            |   |  |                                 |                                |                     |                               |                                   |                        |  |
| Output 2   |   |  |                                 |                                |                     |                               |                                   |                        |  |
|            |   |  |                                 |                                |                     |                               |                                   |                        |  |
| Total expe | Total expenditures                            |  |                                 |                                |                     |                               |                                   |                        |  |