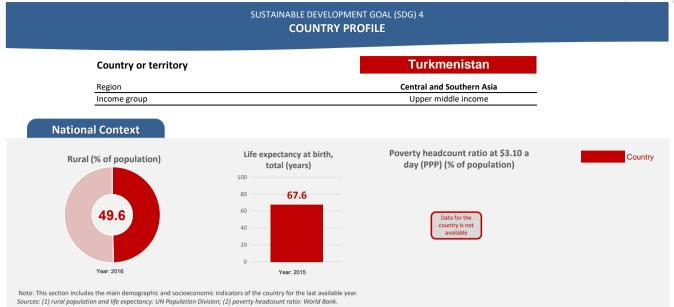
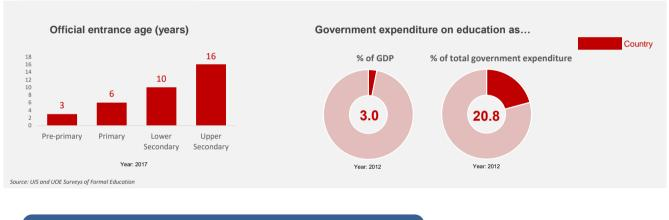
Under National Under National Operation



Education System



4.1 - Free, equitable and quality primary and secondary education

(b) at the end of primary

education

untry is not

Indicator 4.1.1 - Proportion of children and young people achieving at least a minimum proficiency level in reading, by sex

(c) at the end of lower

secondary education


untry is not

Country

(?

What is this?

The bars represent the percentage of students in each level achieving minimum proficiency level in **reading and mathematics**. *Minimum proficiency level (MPL)* is the benchmark of basic knowledge in a domain (mathematics, reading, etc.) measured through learning assessments. Currently, there are no common standards validated by the international community or countries. The MPL used for this chart was set by each of the projects providing the data.





Sources: ERCE, PASEC, PIRLS, PISA, SACMEQ and TIMSS

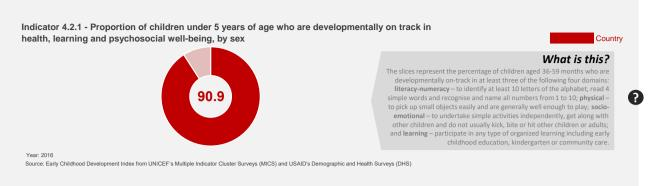
(a) in Grade 2 or 3

itry is not


å



4.2 - Quality early childhood development, care and pre-primary education



Indicator 4.2.2 - Participation rate in organized learning (one year before the official primary entry age), by sex



4.3 - Quality TVET and tertiary education

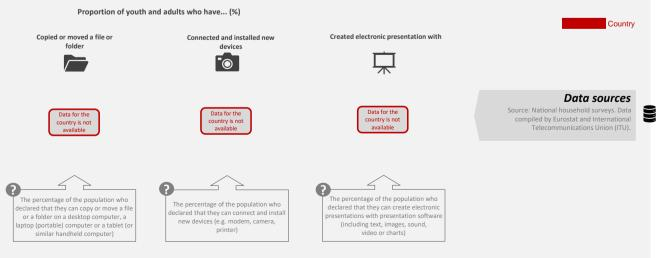
Indicator 4.3.1 - Participation rate of youth and adults in formal and non-formal education and training in the previous 12 months, by sex



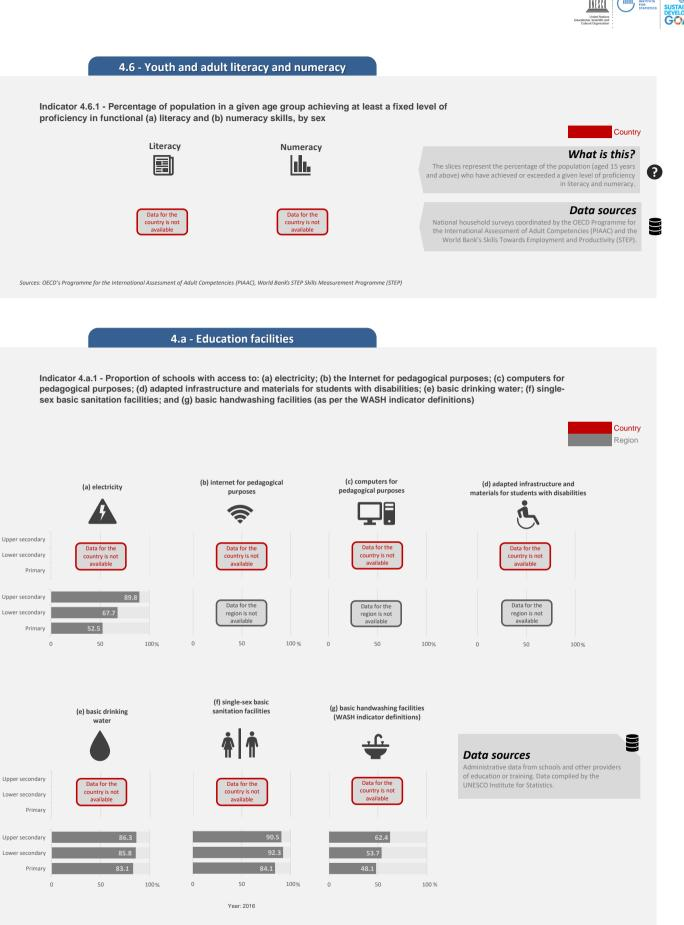
Sources: Eurostat's Adult Education Survey (AES) and OECD's Survey of Adult Skills (PIAAC)

4.4 - Technical and vocational skills

Indicator 4.4.1 - Proportion of youth and adults with information and communications technology (ICT) skills, by type of skill



Sources: Eurostat and International Telecommunication Union (ITU)



Sources: UIS and UOE Surveys of Formal Education



