

Source: UIS and UOE Surveys of Formal Education

(a) in Grade 2 or 3

Ŵ

4.1 - Free, equitable and quality primary and secondary education

Indicator 4.1.1 - Proportion of children and young people achieving at least a minimum proficiency level in reading, by sex

What is this?

Country

The bars represent the percentage of students in each level achieving minimum proficiency level in **reading and mathematics**. Minimum proficiency level (MPL) is the benchmark of basic knowledge in a domain (mathematics, reading, etc.) measured through learning assessments. Currently, there are no common standards validated by the international community or countries. The MPL used for this chart was set by each of the projects providing the data.




Data for the country is not available

Indicator 4.1.1 - Proportion of children and young people achieving at least a minimum proficiency level in mathematics, by sex

Data sources

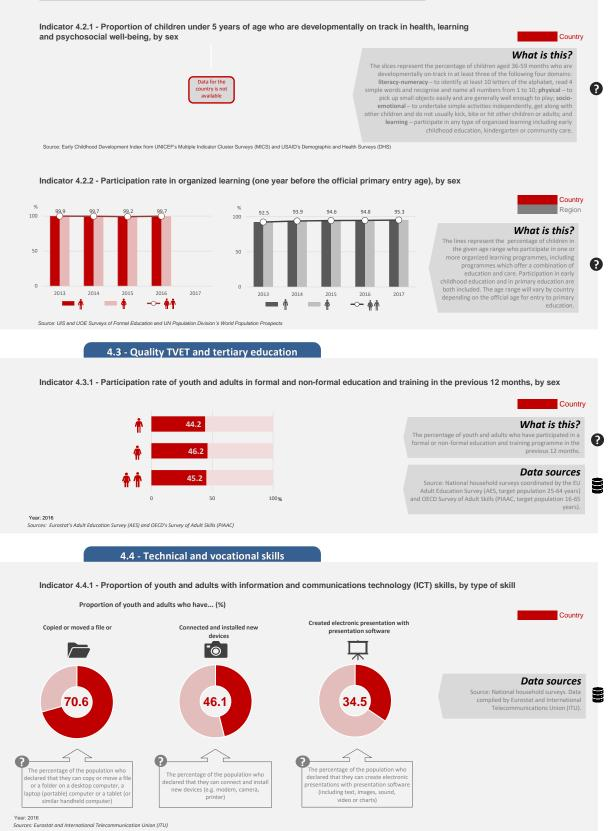
Various cross-national learning assessments including: Programme d'analyse des systèmes éducatifs de la CONFEMEN (PASEC), Progress in International Reading Literacy Study (PRLS), Programme for International Student Assessment (PISA), Southern and Eastern Africa Consortium for Monitoring Educational Quality (SACMEQ), Tercer Estudio Regional Comparativo y Explicativo (TERCE) and Trends in International Mathematics and Science Study (TIMSS).



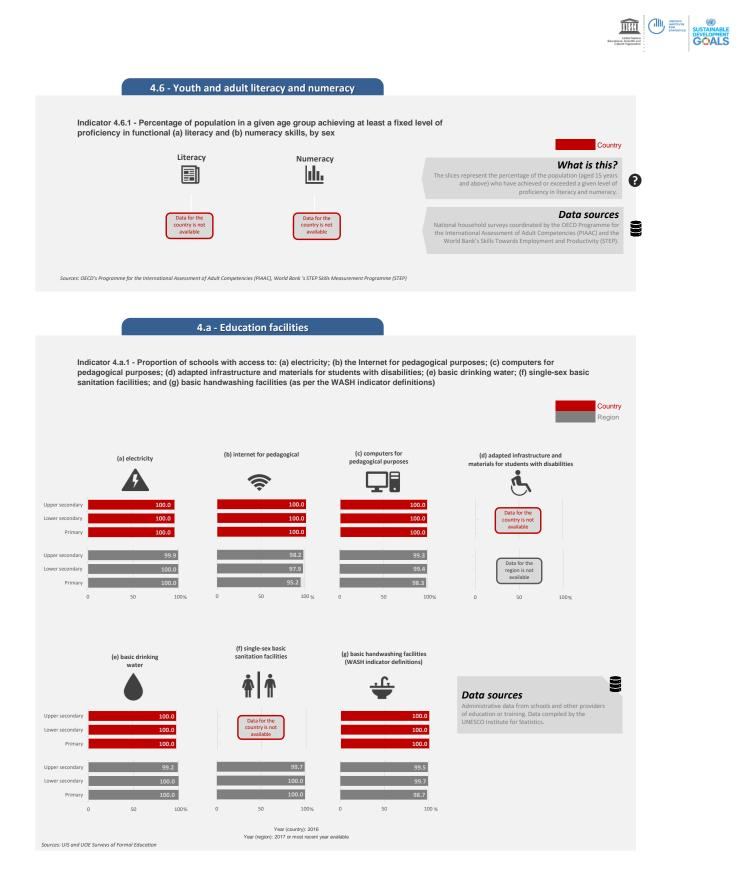
Sources: ERCE, PASEC, PIRLS, PISA, SACMEQ and TIMSS



4.2 - Quality early childhood development, care and pre-primary education



Page 2 of 4



Page 3 of 4

