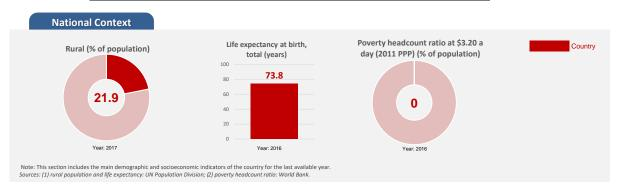
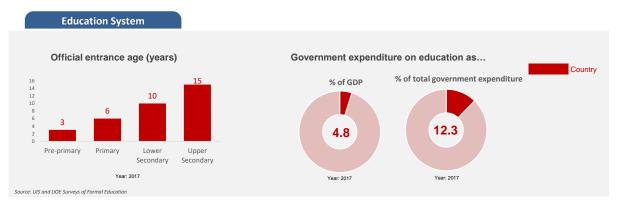



SUSTAINABLE DEVELOPMENT GOAL (SDG) 4 COUNTRY PROFILE



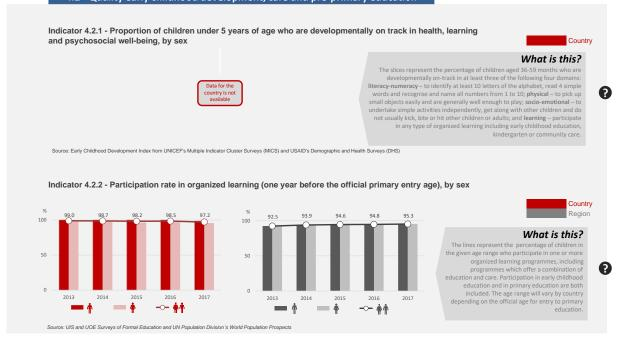




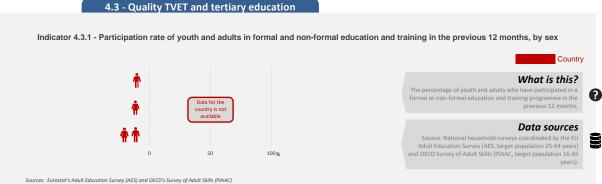




4.2 - Quality early childhood development, care and pre-primary education



Sources: Eurostat and International Telecommunication Union (ITU)



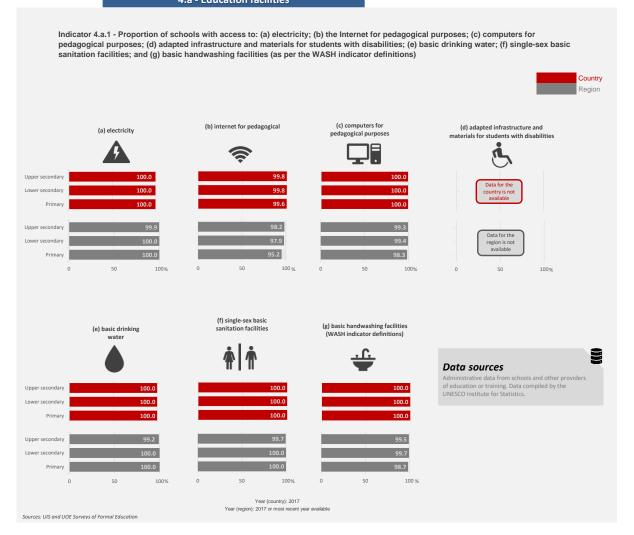
4.4 - Technical and vocational skills Indicator 4.4.1 - Proportion of youth and adults with information and communications technology (ICT) skills, by type of skill Proportion of youth and adults who have... (%) Country Copied or moved a file or Connected and installed new Created electronic presentation with Data sources Source: National household surveys. Data compiled by Eurostat and International The percentage of the population who declared that they can copy or move a file or a folder on a desktop computer, a laptop (portable) computer or a tablet (or similar handheld computer) . The percentage of the population who The percentage of the population who declared that they can connect and install new devices (e.g. modem, camera, printer) declared that they can create electronic oresentations with presentation software (including text, images, sound, video or charts)



4.6 - Youth and adult literacy and numeracy



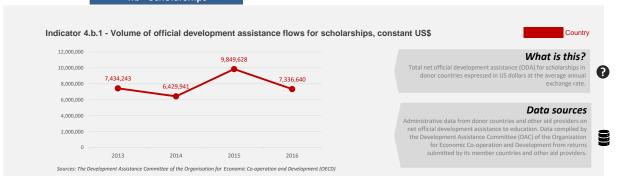
4.a - Education facilities





4.b - Scholarships

Percentage of teachers by level of education taught (pre-primary, primary, lower secondary and upper secondary education) who have received at least the minimum organized pedagogical teacher training pre-service and in-service required for teaching at the relevant level in a given country.



4.c - Qualified teachers Indicator 4.c.1 - Proportion of teachers in: (a) pre-primary education; (b) primary education; (c) lower secondary education; and (d) upper secondary education who have received at least the minimum organized teacher training (e.g. pedagogical training) pre-service or in-service required for teaching at the relevant level in a given country, by sex (c) lower secondary education (d) upper secondary education (a) pre-primary education (b) primary education Data for the region is not available 50 100% 50 100% 100% Sources: UIS Surveys of Formal Education 0 What is this?

Data sources

Administrative data from schools and other providers of education or training. Data compiled by the UNESCO Institute for Statistics.