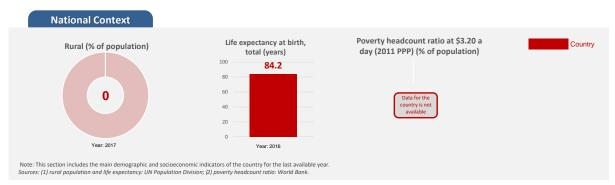
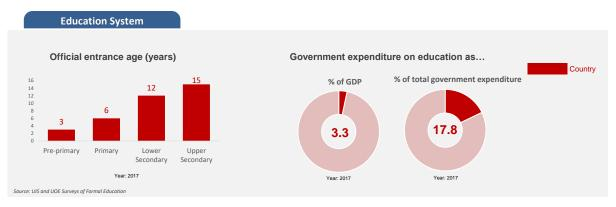


SUSTAINABLE DEVELOPMENT GOAL (SDG) 4 COUNTRY PROFILE



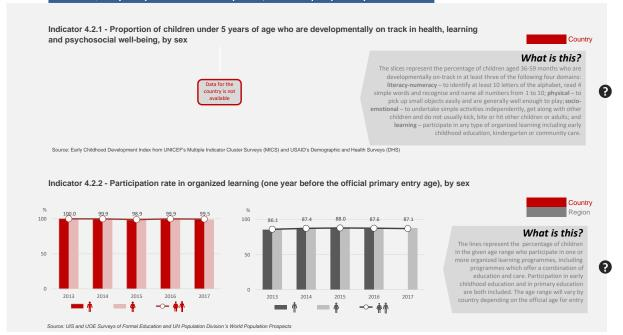






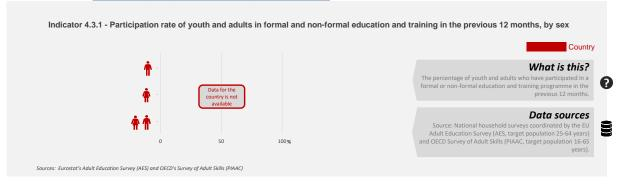


4.2 - Quality early childhood development, care and pre-primary education



4.3 - Quality TVET and tertiary education

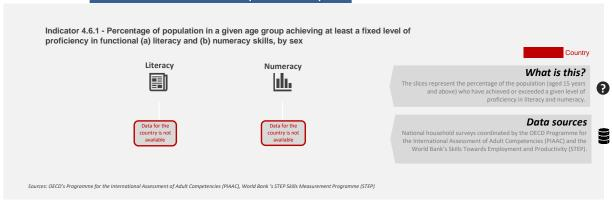
Sources: Eurostat and International Telecommunication Union (ITU)

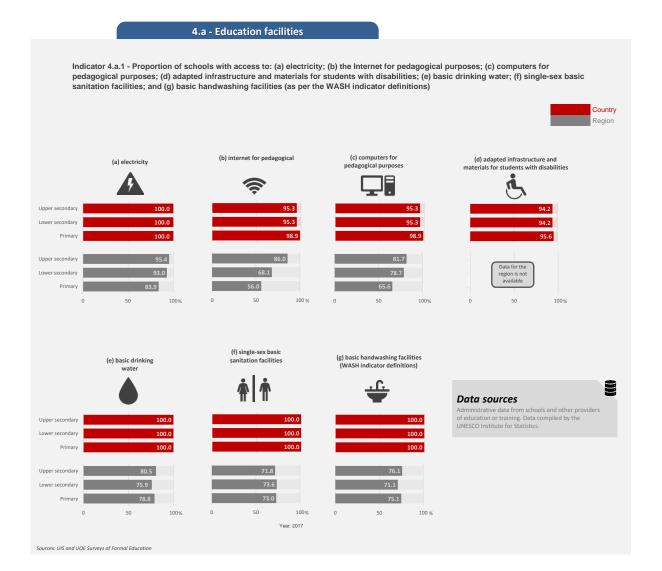


4.4 - Technical and vocational skills Indicator 4.4.1 - Proportion of youth and adults with information and communications technology (ICT) skills, by type of skill Proportion of youth and adults who have... (%) Country Copied or moved a file or Connected and installed new presentation software 6 Data sources Source: National household surveys. Data compiled by Eurostat and International Telecommunications Union (ITU). r The percentage of the population who The percentage of the population who The percentage of the population who declared that they can connect and install new devices (e.g. modem, camera, printer) or a folder on a desktop computer, a laptop (portable) computer or a tablet (or similar handheld computer) declared that they can create electronic presentations with presentation software (including text, images, sound, video or charts)



4.6 - Youth and adult literacy and numeracy







4.b - Scholarships

Indicator 4.b.1 - Volume of official development assistance flows for scholarships, constant US\$ What is this? Total net official development assistance (ODA) for scholarships in donor countries expressed in US dollars at the average annual exchange rate. Data for the country is not available Data sources Administrative data from donor countries and other ald providers on net official development assistance Committee (DAC) of the Organization for Economic Co-operation and Development (OECD) Sources: The Development Assistance Committee of the Organization for Economic Co-operation and Development (OECD)

4.c - Qualified teachers

