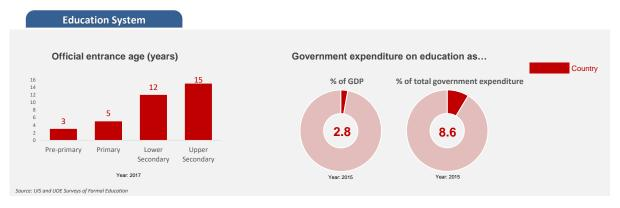
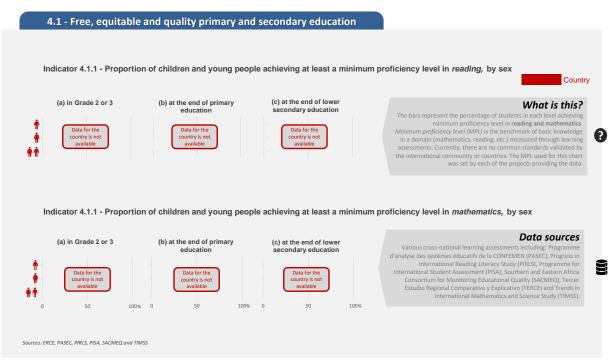


SUSTAINABLE DEVELOPMENT GOAL (SDG) 4 COUNTRY PROFILE



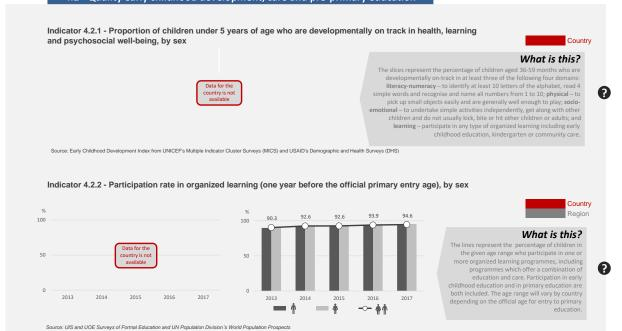







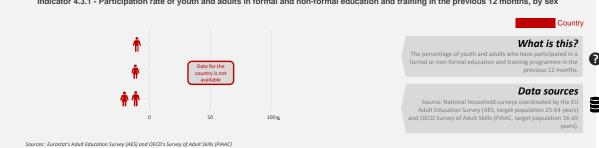


4.2 - Quality early childhood development, care and pre-primary education

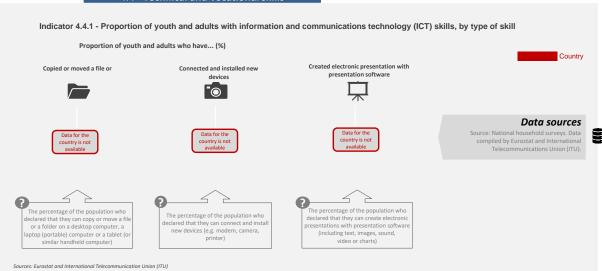


4.3 - Quality TVET and tertiary education



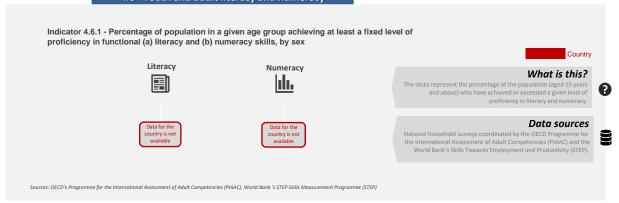


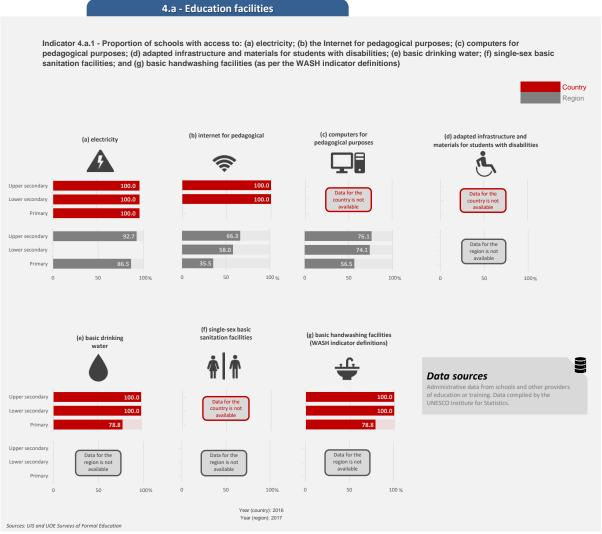
4.4 - Technical and vocational skills





4.6 - Youth and adult literacy and numeracy





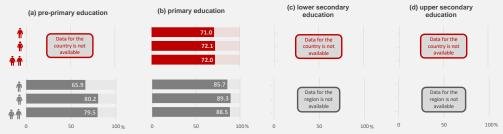


4.b - Scholarships

4.c - Qualified teachers

Indicator 4.b.1 - Volume of official development assistance flows for scholarships, constant US\$ What is this? Total net official development assistance (ODA) for scholarships in donor countries expressed in US dollars at the average annual exchange rate. Data sources Administrative data from donor countries and other aid providers on net official development Assistance Committee (DAC) of the Organization for Economic Co-operation and Development (OECD) Sources: The Development Assistance Committee of the Organization for Economic Co-operation and Development (OECD)

Indicator 4.c.1 - Proportion of teachers in: (a) pre-primary education; (b) primary education; (c) lower secondary education; and (d) upper secondary education who have received at least the minimum organized teacher training (e.g. pedagogical training) pre-service or in-service required for teaching at the relevant level in a given country, by sex



0

Year (country): 2016
Year (region): 2017 or most recent:
Sources: UIS Surveys of Formal Education

What is this?

Percentage of teachers by level of education taught (pre-primary, primary, lower secondary and upper secondary education) who have received at least the minimum organized pedagogical teacher training pre-service and in-service required for teaching at the relevant level in a given country.

Data sources

Administrative data from schools and other providers of education or training. Data compiled by the UNESCO Institute for Statistics.