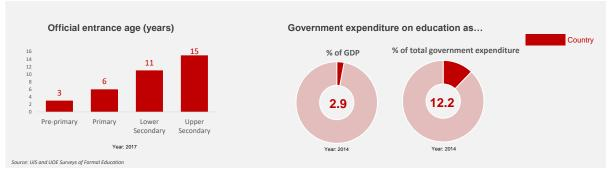
UNESCO **INESCO** SUSTAINABLE United Nation GOALS SUSTAINABLE DEVELOPMENT GOAL (SDG) 4 **COUNTRY PROFILE** Lao People's Democratic Republic Country or territory Eastern and South-Eastern Asia Region Income group Lower middle income **National Context** Poverty headcount ratio at \$3.20 a Life expectancy at birth, Rural (% of population) Country day (2011 PPP) (% of population) total (years) 100 80 66.7 60 65.6 58.7 40 20 0 Year: 2017 Year: 2016 Year: 2012 Note: This section includes the main demographic and socioeconomic indicators of the country for the last available year. Sources: (1) rural population and life expectancy: UN Population Division; (2) poverty headcount ratio: World Bank.





4.1 - Free, equitable and quality primary and secondary education

Indicator 4.1.1 - Proportion of children and young people achieving at least a minimum proficiency level in reading, by sex



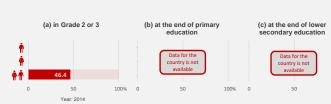
Indicator 4.1.1 - Proportion of children and young people achieving at least a minimum proficiency level in mathematics, by sex

Data sources

Country

0


Various cross-national learning assessments including: Programme d'analyse des systèmes éducatifs de la CONFEMEN (PASEC), Progress in International Reading Literacy Study (PIRLS), Programme for International Student Assessment (PISA), Southern and Eastern Africa Consortium for Monitoring Educational Quality (SACMEQ), Tercer Estudio Regional Comparativo y Explicativo (TERCE) and Trends in International Mathematics and Science Study (TIMSS).



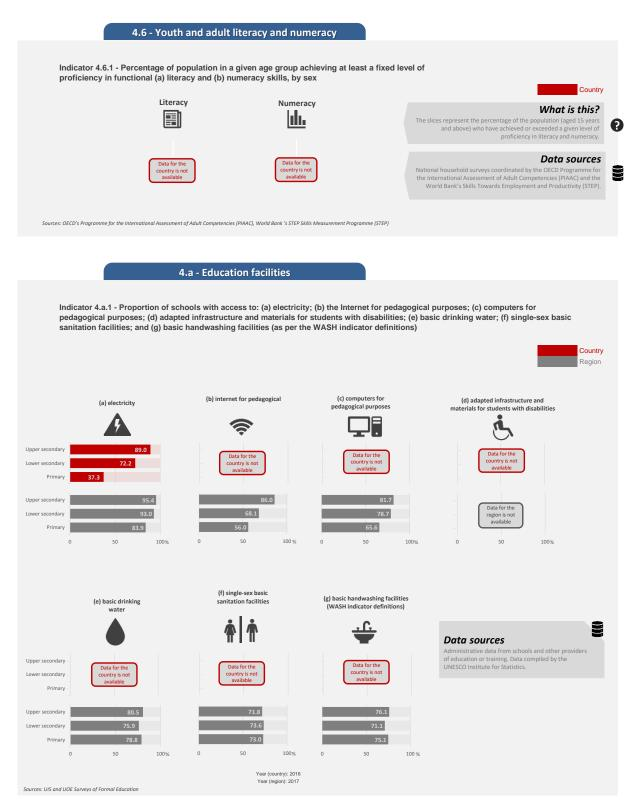
Sources: ERCE, PASEC, PIRLS, PISA, SACMEQ and TIMSS

100%











Country



4.c - Qualified teachers

Indicator 4.c.1 - Proportion of teachers in: (a) pre-primary education; (b) primary education; (c) lower secondary education; and (d) upper secondary education who have received at least the minimum organized teacher training (e.g. pedagogical training) pre-service or in-service required for teaching at the relevant level in a given country, by sex

