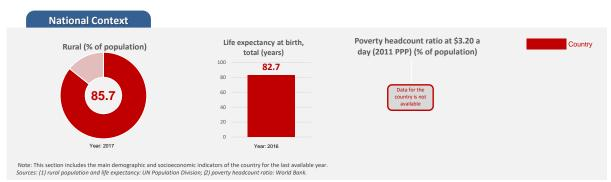
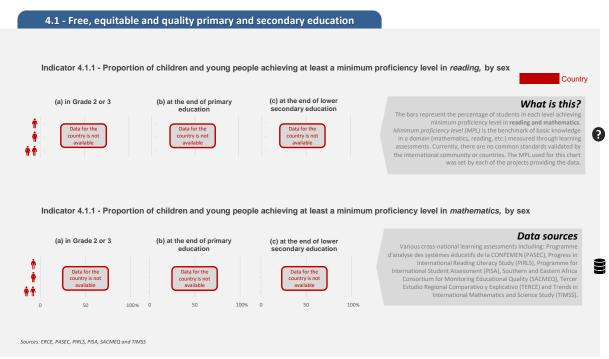


# SUSTAINABLE DEVELOPMENT GOAL (SDG) 4 COUNTRY PROFILE



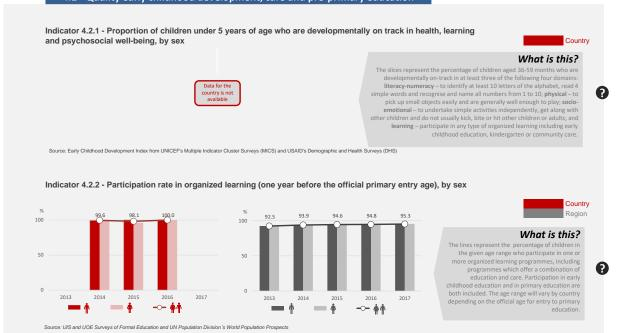






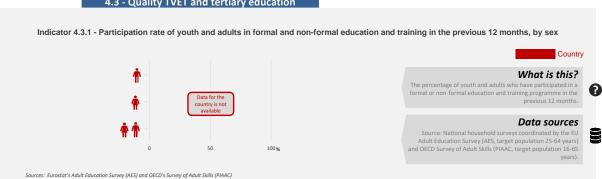


### 4.2 - Quality early childhood development, care and pre-primary education



### 4.3 - Quality TVET and tertiary education

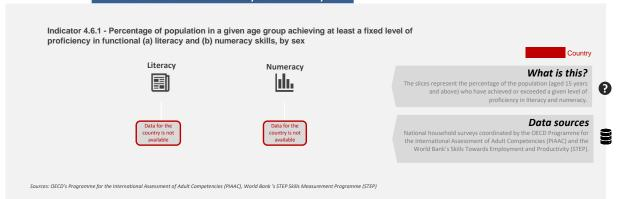
Sources: Eurostat and International Telecommunication Union (ITU)



## 4.4 - Technical and vocational skills Indicator 4.4.1 - Proportion of youth and adults with information and communications technology (ICT) skills, by type of skill Proportion of youth and adults who have... (%) Country Copied or moved a file or Connected and installed new Created electronic presentation with Data sources Source: National household surveys. Data compiled by Eurostat and International The percentage of the population who declared that they can copy or move a file or a folder on a desktop computer, a laptop (portable) computer or a tablet (or similar handheld computer) . The percentage of the population who The percentage of the population who declared that they can connect and install new devices (e.g. modem, camera, printer) declared that they can create electronic oresentations with presentation software (including text, images, sound, video or charts)



### 4.6 - Youth and adult literacy and numeracy



4.a - Education facilities Indicator 4.a.1 - Proportion of schools with access to: (a) electricity; (b) the Internet for pedagogical purposes; (c) computers for pedagogical purposes; (d) adapted infrastructure and materials for students with disabilities; (e) basic drinking water; (f) single-sex basic sanitation facilities; and (g) basic handwashing facilities (as per the WASH indicator definitions) (c) computers for (b) internet for pedagogical (d) adapted infrastructure and materials for students with disabilities (a) electricity pedagogical purposes Upper secondary Lower secondary Primary 95.2 98.3 (f) single-sex basic (g) basic handwashing facilities (WASH indicator definitions) Data sources Administrative data from schools and other providers of education or training. Data compiled by the UNESCO Institute for Statistics. Upper secondary Lower secondary Primary Year: 2017 or most recent year available Sources: UIS and UOE Surveys of Formal Education



### 4.b - Scholarships

# Indicator 4.b.1 - Volume of official development assistance flows for scholarships, constant US\$ What is this? Total net official development assistance (ODA) for scholarships in donor countries expressed in US dollars at the average annual exchange rate. Data sources Administrative data from donor countries and other aid providers on net official development assistance Committee (DAC) of the Organization for Economic Co-operation and Development (OECD) Sources: The Development Assistance Committee of the Organization for Economic Co-operation and Development (OECD)

### 4.c - Qualified teachers

