

# SUSTAINABLE DEVELOPMENT GOAL (SDG) 4 COUNTRY PROFILE



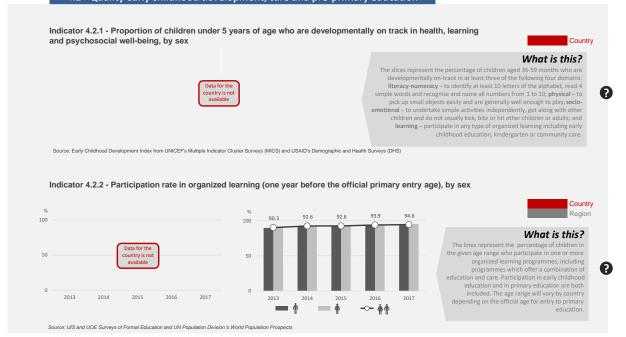


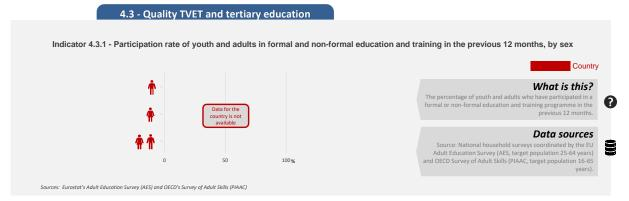






# 4.2 - Quality early childhood development, care and pre-primary education



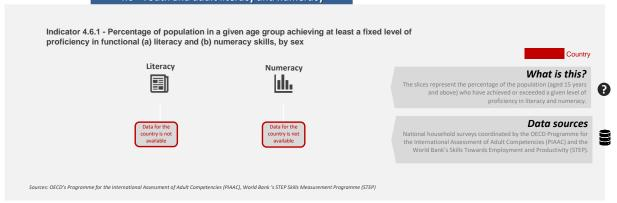


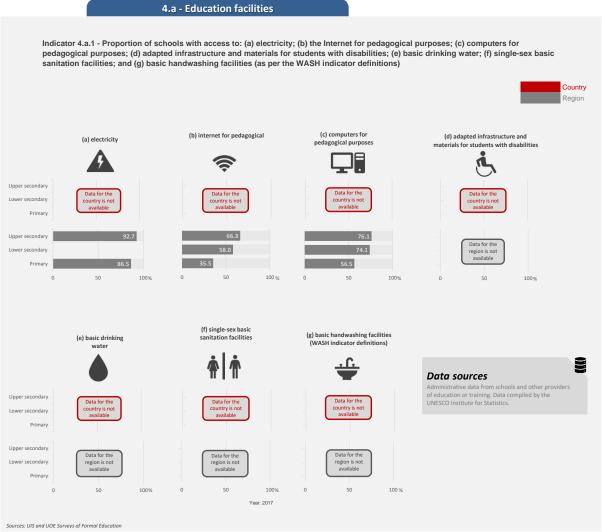
# 4.4 - Technical and vocational skills Indicator 4.4.1 - Proportion of youth and adults with information and communications technology (ICT) skills, by type of skill Proportion of youth and adults who have... (%) Country Created electronic presentation with Copied or moved a file or Connected and installed new presentation software • Data sources Source: National household surveys. Data compiled by Eurostat and International The percentage of the population who declared that they can copy or move a file or a folder on a desktop computer, a laptop (portable) computer or a tablet (or similar handheld computer) . The percentage of the population who The percentage of the population who declared that they can connect and install new devices (e.g. modem, camera, printer) declared that they can create electronic oresentations with presentation software (including text, images, sound, video or charts)

Sources: Eurostat and International Telecommunication Union (ITU)



# 4.6 - Youth and adult literacy and numeracy







# 4.b - Scholarships

# Indicator 4.b.1 - Volume of official development assistance flows for scholarships, constant US\$ What is this? Total net official development assistance (DDA) for scholarships in donor countries expressed in US dollars at the average annual exchange rate. Data for the country is not available Data sources Administrative data from donor countries and other aid providers on net official development assistance Committee (DAC) of the Organization for Economic Co-operation and Development (DECD) Sources: The Development Assistance Committee of the Organization for Economic Co-operation and Development (DECD)

# 4.c - Qualified teachers

