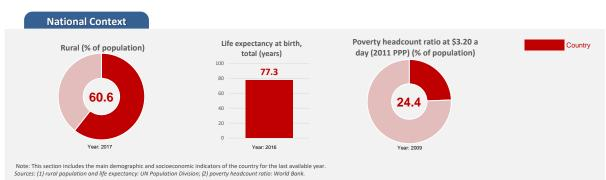
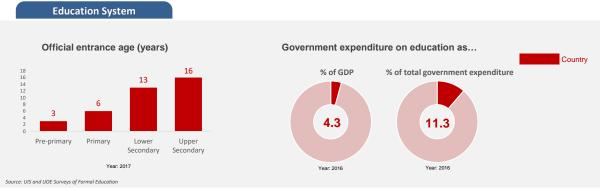
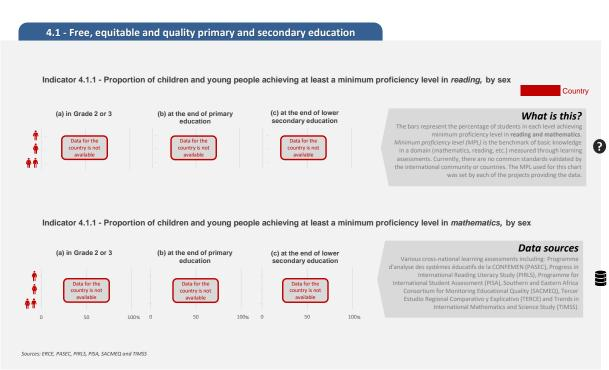


SUSTAINABLE DEVELOPMENT GOAL (SDG) 4 COUNTRY PROFILE



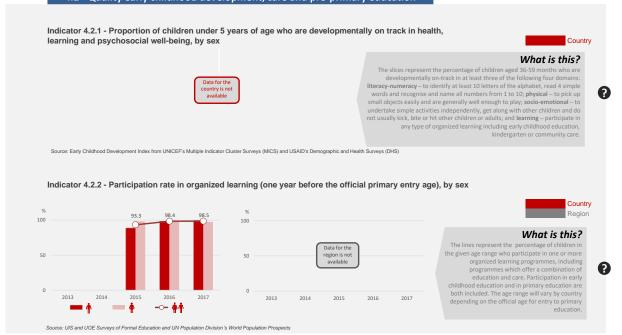


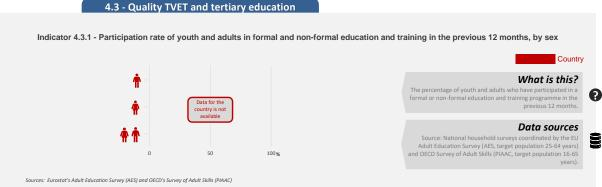




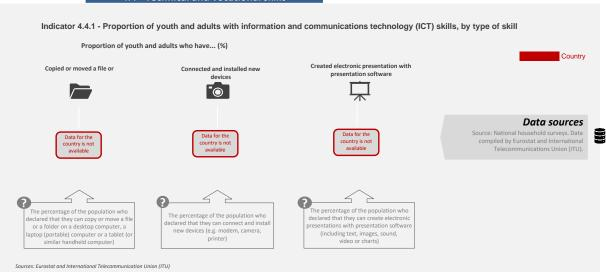


4.2 - Quality early childhood development, care and pre-primary education



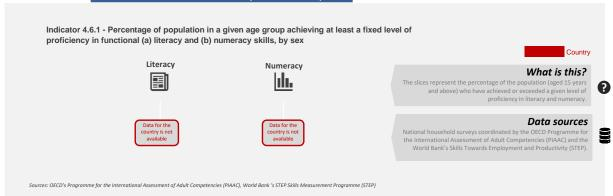


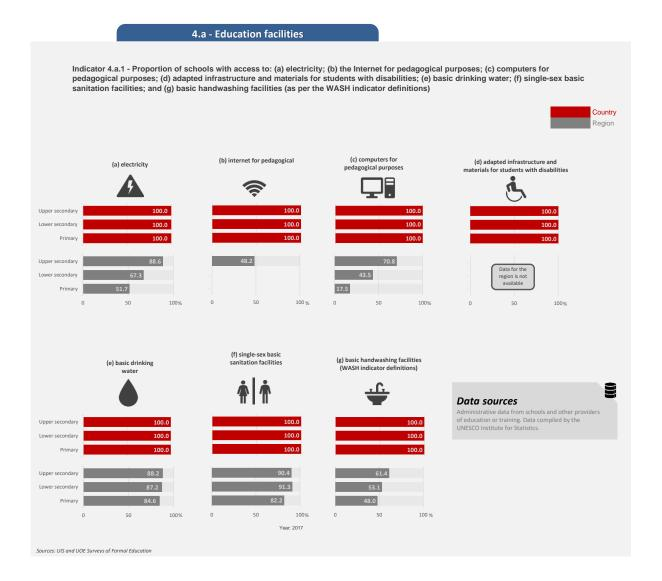
4.4 - Technical and vocational skills





4.6 - Youth and adult literacy and numeracy







4.b - Scholarships

Indicator 4.b.1 - Volume of official development assistance flows for scholarships, constant US\$ Country What is this? 4,500,000 Total net official development assistance (ODA) for scholarships in donor countries expressed in US dollars at the average annual exchange rate. 4.000.000 3.298.901 3,500,000 3,000,000 2,500,000 2.000.000 Data sources Administrative data from donor countries and other aid providers on net official development assistance to education. Data compiled by the Development Assistance Committee (DAC) of the Organization for Economic Co-operation and Development from returns submitted by its member countries and other aid providers. 1,500,000 1,000,000 500,000 2013 2014 2015 2016 Sources: The Develop ment Assistance Committee of the Organisation for Economic Co-operation and Development (OECD)

4.c - Qualified teachers

