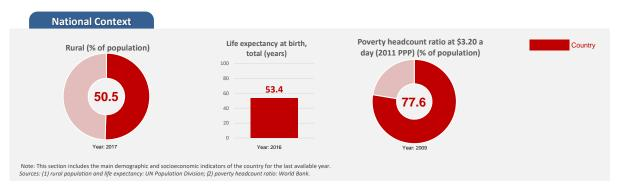
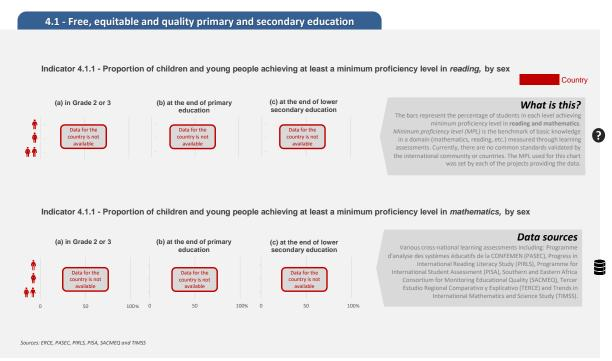


SUSTAINABLE DEVELOPMENT GOAL (SDG) 4 COUNTRY PROFILE



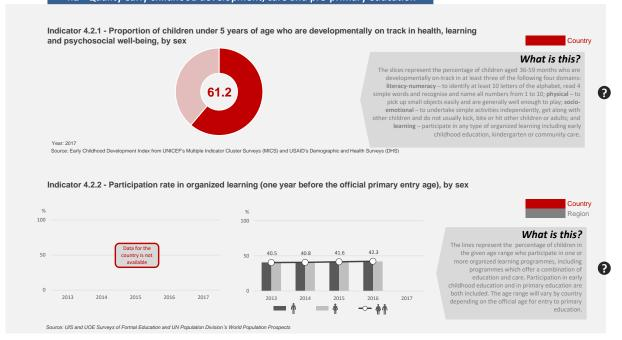




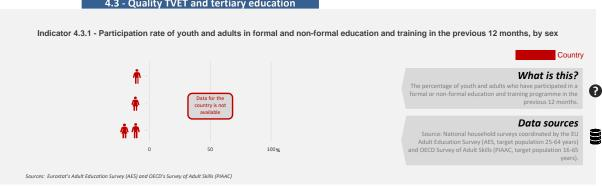




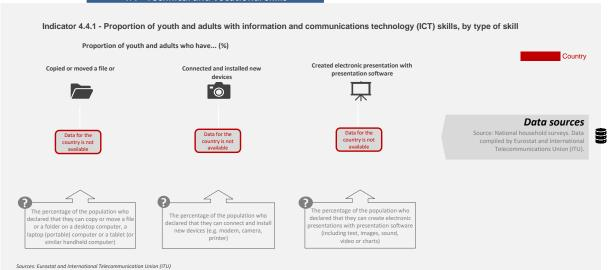
4.2 - Quality early childhood development, care and pre-primary education



4.3 - Quality TVET and tertiary education

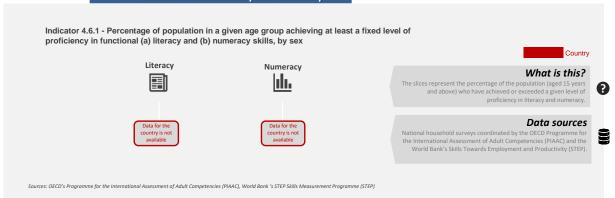


4.4 - Technical and vocational skills

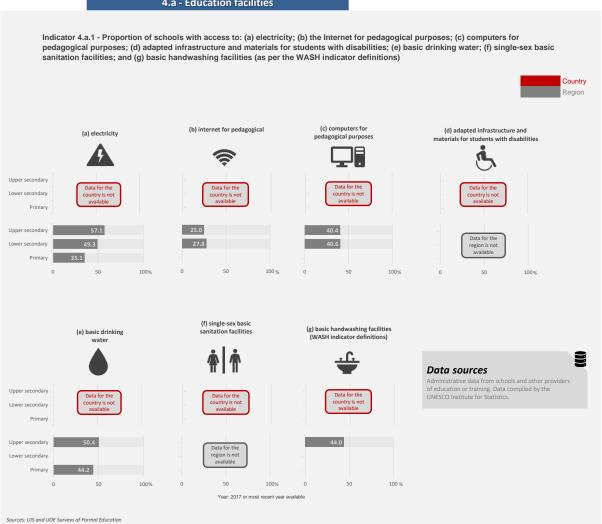




4.6 - Youth and adult literacy and numeracy

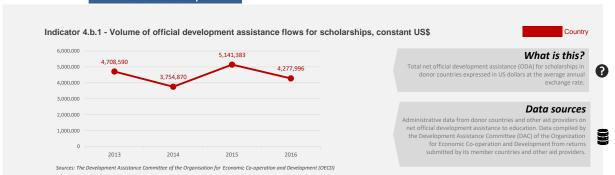


4.a - Education facilities





4.b - Scholarships



4.c - Qualified teachers Indicator 4.c.1 - Proportion of teachers in: (a) pre-primary education; (b) primary education; (c) lower secondary education; and (d) upper secondary education who have received at least the minimum organized teacher training (e.g. pedagogical training) pre-service or in-service required for teaching at the relevant level in a given country, by sex (d) upper secondary education (c) lower secondary education (a) pre-primary education (b) primary education 64.8 53.1 46.4 62.4 47.7 63.7 100% 100% 100% Sources: UIS Surveys of Formal Education 0 What is this? Data sources Percentage of teachers by level of education taught (pre-primary, primary, lower secondary and upper secondary education) who have received at least the minimum organized pedagogical teacher training pre-service and in-service required for teaching at the relevant level in a given country. Administrative data from schools and other providers of education or training. Data compiled by the UNESCO Institute for Statistics.