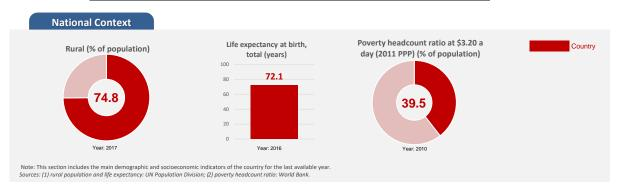
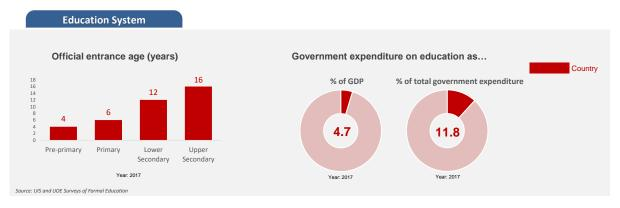
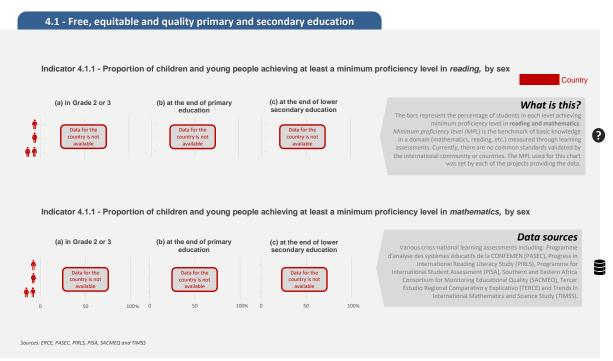


# SUSTAINABLE DEVELOPMENT GOAL (SDG) 4 COUNTRY PROFILE







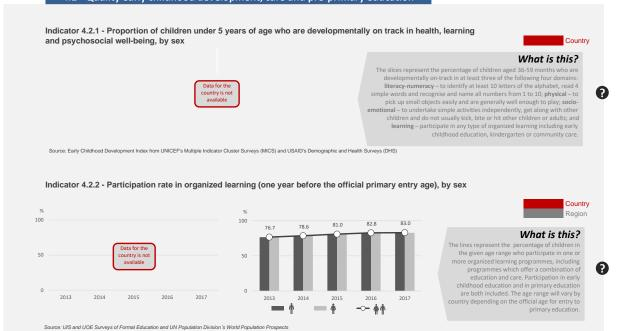




Data sources

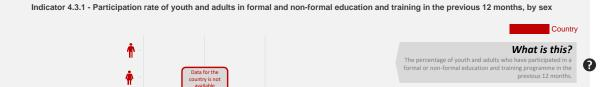
Source: National household surveys coordinated by the EU Adult Education Survey (AES, target population 25-64 years) and OECD Survey of Adult Skills (PIAAC, target population 16-65

### 4.2 - Quality early childhood development, care and pre-primary education



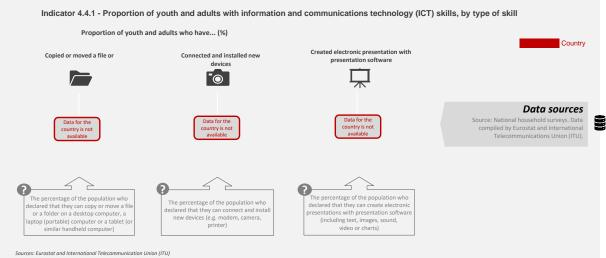
### 4.3 - Quality TVET and tertiary education

4.4 - Technical and vocational skills



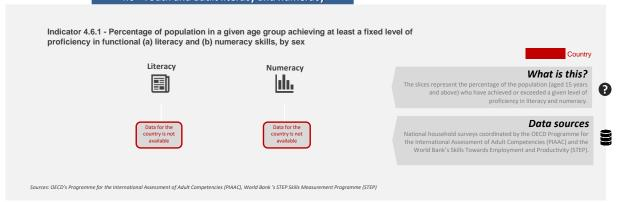
Sources: Eurostat's Adult Education Survey (AES) and OECD's Survey of Adult Skills (PIAAC)

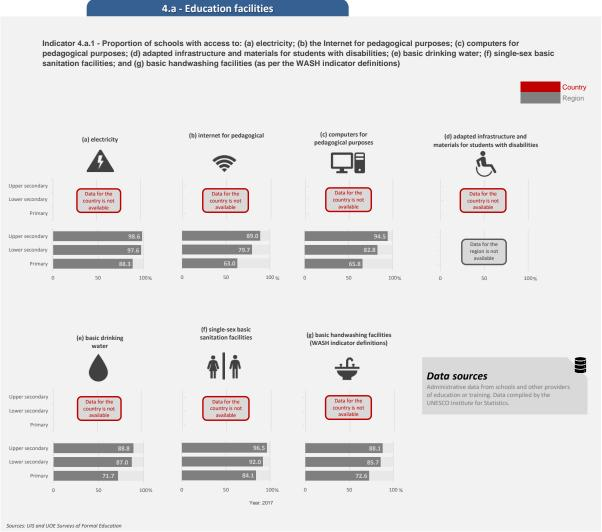
100%





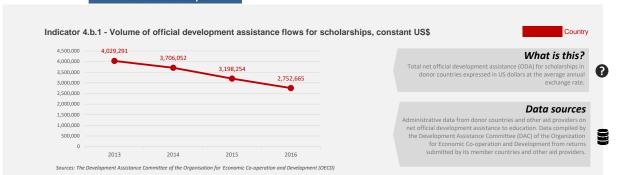
### 4.6 - Youth and adult literacy and numeracy







### 4.b - Scholarships



## 4.c - Qualified teachers Indicator 4.c.1 - Proportion of teachers in: (a) pre-primary education; (b) primary education; (c) lower secondary education; and (d) upper secondary education who have received at least the minimum organized teacher training (e.g. pedagogical training) pre-service or in-service required for teaching at the relevant level in a given country, by sex Country (c) lower secondary education (d) upper secondary education (a) pre-primary education (b) primary education \*\* 100% 50 100% 100% Sources: UIS Surveys of Formal Education 0 What is this? Data sources Percentage of teachers by level of education taught (pre-primary, primary, lower secondary and upper secondary education) who have received at least the minimum organized pedagogical teacher training pre-service and in-service required for teaching at the relevant level in a given country. Administrative data from schools and other providers of education or training. Data compiled by the UNESCO Institute for Statistics.