# **UNESCO Prize for Girls'** and Women's Education

## **User Guide**

for UNESCO Member States

for the submission of nominations for the 2019 UNESCO Prize for Girls' and Women's Education

### **Overview** 1. Logging In 2. Starting a nomination 3. Completing a nomination 4. Adding an attachment 5. Transmitting a nomination (nominee) 6. Transmitting a nomination (NatCom) 7. Submitting a nomination (Permanent Delegation) 8. <u>Viewing your nominations</u> 9. Requesting help

To access the GWE Prize online form, go to <a href="http://unesco.org/gwe">http://unesco.org/gwe</a>

The following log-in screen will appear: **Cultural Organization** By accessing UNESTEAMS, you accept to respect the Terms and Conditions below undertake to comply with any applicable rules. Purpose: UNESTEAMS is UNESCO's online collaboration and knowledge-sharing web platform, designed to enhance the delivery of the Organization's programme and to facilitate collaboration with its partners. It provides a variety of shared workspaces for UNESCO's organizational units, communities of practice and projects. Any content posted on it must be directly or indirectly related to the above Access: UNESTEAMS is accessible to UNESCO's employees and, upon invitation, to external partners. UNESCO employees can log in with their normal network credentials. External partners should use credentials communicated to them by UNESCO. User conduct: Every user should at all times be guided by UNESCO's goals and ideals and by the purpose of UNESTEAMS. By accessing UNESTEAMS, you specifically agree not to: 1) store any material that constitutes advertising, spam, unsolicited commercial information, and any other form of solicitation; 2) upload files that contains any form of malware or viruses, or any other computer software designed to interrupt or limit the functionality of our platform; 3) infringe any patent, trade-mark, copyright, or privacy rights of any party; 4) post content that is unlawful, harmful, vulgar, obscene, defamatory, racist or invasive of another's privacy. All user accounts are for personal use only. Every user is responsible for keeping his/her login credentials confidential and for any activity that occurs under such credentials. You agree to notify UNESCO of any unauthorized use of your login credentials

UNESCO National Commissions should select "National Commission for UNESCO" and Delegations "Permanent Delegation to UNESCO" under the profile dropdown as shown below.



#### Note:

- > The user name for Delegations is **dl\_nameofcountry** (password is the same as of each Delegation's generic e-mail)
- ➤ The user name for National Commissions is natcom\_countrycode [e.g. "de" for Germany]. If you log on from outside UNESCO Headquarters, the user name should be preceded by 'dmz\', example: dmz\natcom\_de.
- ➤ If a UNESCO National Commission or Permanent Delegation to UNESCO wishes that the form be completed electronically by the **nominee** they have selected, UNESCO can create an account for each nominee. A request should be sent to <a href="mailto:gweprize@unesco.org">gweprize@unesco.org</a> **before 20 May 2019**.
- Once they have received their account information, nominees should select "Invited oser" and connect with the user name and password provided by UNESCO.

#### 1. Logging in

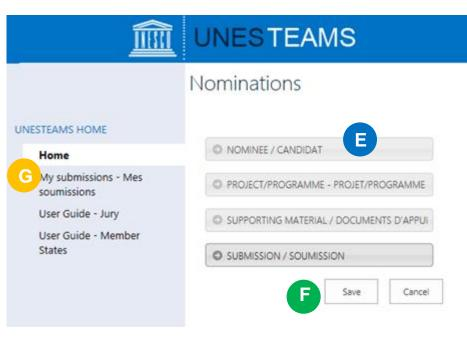
Once you are logged in, you will be directed to the Home Menu. Click on "Submit nomination" c to start a nomination.



You can create additional nominations by clicking on "**New nomination**" **D** in the left menu. Please note that each UNESCO Member State can only submit up to 3 nominations for each edition of the Prize.

# IIII UNESTEAMS

> The nomination form is made up of a number of fields broken down into 4 chapters:



- ✓ Nominee: For all background information on the nominated organization or individual
- ✓ Project: For all background information on the project or programme on which the nomination focuses
- ✓ **Supporting Material**: For websites, action plans, publications, videos, or other material to support the nomination
- ✓ "Submission": To transfer the nomination to the National Commission (by nominees) or to the Permanent Delegation (by National Commissions), and to submit the nomination to UNESCO (by Delegations)

- F
- You can save your entry at the very bottom of the page, once all mandatory fields marked with an asterisk (\*) have been completed.
- Your nomination will be saved under "My nominations" where you can continue to work on it at a later stage.

#### 3. Completing a nomination

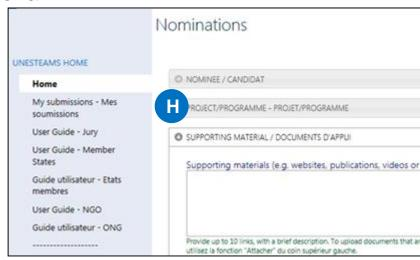
You have two possibilities to add supporting material:

- 1) Under "SUPPORTING MATERIAL" H
  you can add web links to any online material
  such as websites, action plans, publications,
  videos, etc.
- For any material not available online, you can click on the "Attach File" button in the top left corner of the form (tab "EDIT").

Click on "**Browse**" and select the document from your computer, then click "**OK**".

The attached file will now appear on the bottom of the form.

Please note that the <u>maximum size</u> per attachment is <u>350 MB</u>.





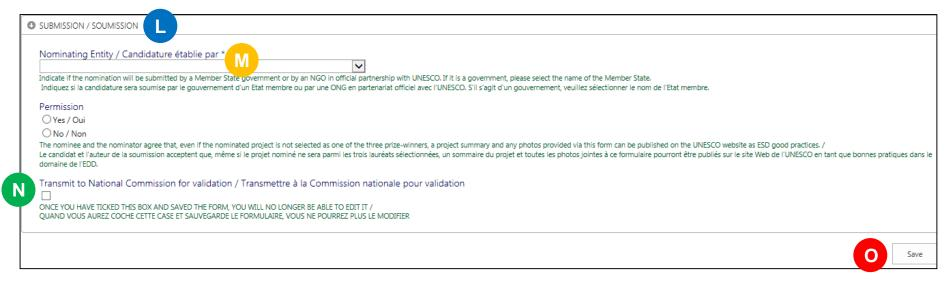
K

Attachments \Selection Criteria for Jury Members to Endorse.docx 

Delete



- Once you have completed all mandatory fields, go to the "SUBMISSION" chapter.
- Under "Nominating entity", choose the <u>name of the Member State that wants to nominate you for the Prize</u> (do NOT choose "NGO" even if you are an NGO).
- In order to transmit your nomination, tick the "Transmit to National Commission N for validation" box and click on "SAVE" in the bottom right corner.
- Please note that once you have ticked this box and saved the form, you will no longer be able to edit it.



The National Commission of the country chosen under "Nominating entity" will receive an automatic notification e-mail indicating that a nominee has created a nomination for their validation. If a nominee has transmitted a draft for your validation, click on the link in the notification e-mail. You can now review all fields of the nomination form filled in by the nominee.

- Once all fields have been reviewed/completed, check/select your Member State under "Nominating entity" in the "SUBMISSION" tab.
- In order to transmit your nomination, tick the "Transmit to Permanent Delegation for submission" box and click on "SAVE" in the bottom right corner.
- Please note that once you have ticked this box and saved the form, you will no longer be able to edit it.



➤ The Permanent Delegation of the country chosen under "Nominating entity" will receive an automatic notification e-mail indicating that a National Commission has transmitted a nomination for validation and submission.

#### 6. Transmitting a nomination (NatCom)

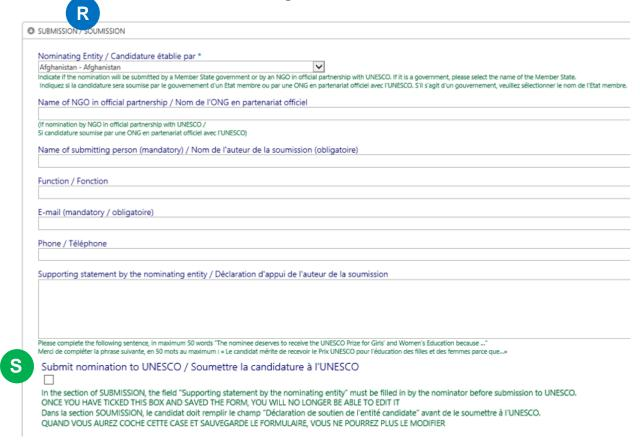
If a National Commission transmits a draft nomination for your submission, click on the link in the notification e-mail. You can now review all fields of the nomination form.

Once all fields have been reviewed/completed, go to the "SUBMISSION" tab.



In order to submit your nomination to UNESCO, tick the "Submit nomination to S UNESCO" box and click on "SAVE" in the bottom right corner.

- Please note that once you have ticked this box and saved the form, you will no longer be able to edit it.
- Your Permanent Delegation and your **National** Commission for **UNESCO** will receive an automatic notification e-mail indicating that your nomination has been submitted.



### 7. Submitting a nomination (PermDel)

At any given time, clicking on "My nominations" in the left hand menu will show you all saved and/or submitted nominations:



#### 8. Viewing your nominations

Should you have any questions not addressed by this user guide, or for any other enquiries regarding the UNESCO Prize for Girls' and Women's Education, please contact:

#### **Ms Justine Sass**

Secretariat for the UNESCO Prize for Girls' and Women's Education Section of Education for Inclusion and Gender Equality Division for Education 2030 Support and Coordination

GWEPrize@unesco.org +33 (0)1 45 68 10 20 http://on.unesco.org/gweprize



#### 9. Requesting help