

4.1 - Free, equitable and quality primary and secondary education

Indicator 4.1.1 - Proportion of children and young people achieving at least a minimum proficiency level in reading, by sex



Indicator 4.1.1 - Proportion of children and young people achieving at least a minimum proficiency level in mathematics, by sex



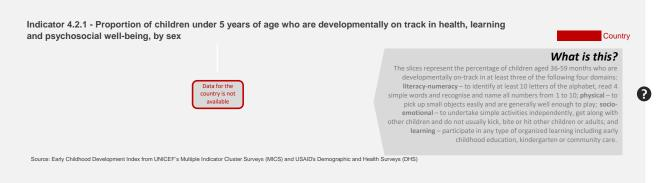
Sources: ERCE, PASEC, PIRLS, PISA, SACMEQ and TIMSS



(?

education

4.2 - Quality early childhood development, care and pre-primary education



Indicator 4.2.2 - Participation rate in organized learning (one year before the official primary entry age), by sex Country % Region 100 100 What is this? The lines represent the percentage of children in the given age range who participate in one or Data fo 42.0 42.8 42.7 43.0 42.4 50 50 more organized learning programmes, including programmes which offer a combination of education and care. Participation in early childhood education and in primary education are both included. The age range will vary by country depending on the official age for entry to primary 0

2015

- 🛉

2016

2017

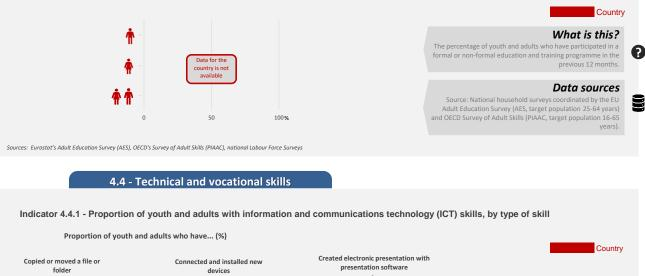
2018

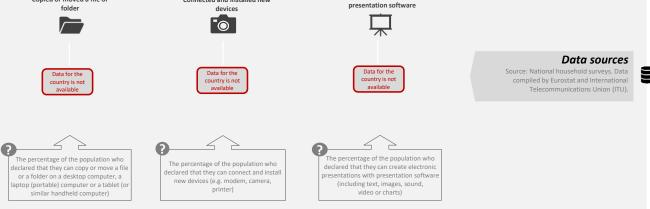
2014



2018

Indicator 4.3.1 - Participation rate of youth and adults in formal and non-formal education and training in the previous 12 months, by sex





Sources: Eurostat and International Telecommunication Union (ITU)

2014

2015

2016

2017

Source: UIS and UOE Surveys of Formal Education and UN Population Division's World Population Prosp



4.6 - Youth and adult literacy and numeracy Indicator 4.6.1 - Percentage of population in a given age group achieving at least a fixed level of proficiency in functional (a) literacy and (b) numeracy skills, by sex Country Literacy Numeracy What is this? The slices represent the percentage of the population (aged 15 years and above) who have achieved or exceeded a given level of proficiency in literacy and numeracy. lılı. 0 Data sources National household surveys coordinated by the OECD Programme for the International Assessment of Adult Competencies (PIAAC) and the World Bank's Skills Towards Employment and Productivity (STEP). \geq Sources: OECD's Programme for the International Assessment of Adult Competencies (PIAAC), World Bank's STEP Skills Measurement Programme (STEP) 4.a - Education facilities Indicator 4.a.1 - Proportion of schools with access to: (a) electricity; (b) the Internet for pedagogical purposes; (c) computers for pedagogical purposes; (d) adapted infrastructure and materials for students with disabilities; (e) basic drinking water; (f) single-sex basic sanitation facilities; and (g) basic handwashing facilities (as per the WASH indicator definitions) Country Region (b) internet for pedagogical (c) computers for (d) adapted infrastructure and (a) electricity pedagogical purposes materials for students with disabilities П Upper secondary Lower secondary trv is not Primary 24.0 Upper secondary 57.2 40.7 Lower secondary egion is not available Primary 50 0 100% 0 100 % 100% 50 0 50 0 50 100% (f) single-sex basic (g) basic handwashing facilities (e) basic drinking sanitation facilities (WASH indicator definitions) water Data sources Administrative data from schools and other providers of education or training. Data compiled by the UNESCO Institute for Statistics. Upper secondary Lower secondary Primary Upper secondary Data for the 53.6 Lower secondary region is not Primary 0 50 100% 0 50 100% 0 50 100 % Year: 2018 or most recent year available Sources: UIS and UOE Surveys of Formal Education



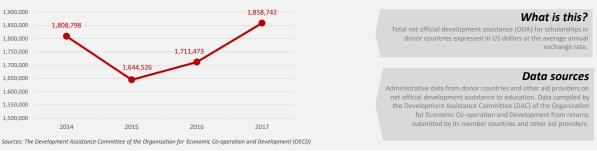
Country

Country Region 2

2

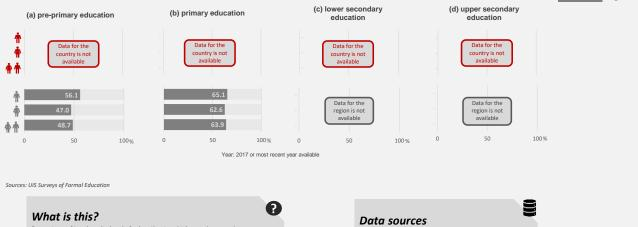
4.b - Scholarships





4.c - Qualified teachers

Indicator 4.c.1 - Proportion of teachers in: (a) pre-primary education; (b) primary education; (c) lower secondary education; and (d) upper secondary education who have received at least the minimum organized teacher training (e.g. pedagogical training) pre-service or in-service required for teaching at the relevant level in a given country, by sex



Administrative data from schools and other providers of education or training. Data compiled by the UNESCO Institute for Statistics.

Percentage of teachers by level of education taught (pre-primary, primary, lower secondary and upper secondary education) who have received at least the minimum organized pedagogical teacher training pre-service and in-service required for teaching at the relevant level in a given country.