Unad Netional Automatical Auto

SUSTAINABLE DEVELOPMENT GOAL (SDG) 4 **COUNTRY PROFILE** Kuwait **Country or territory** Northern Africa and Western Asia Region High income Income group **National Context** Poverty headcount ratio at \$3.20 a Life expectancy at birth, Country Rural (% of population) day (2011 PPP) (% of population) total (years) 100 74.8 80 60 0 40 20 0 Year: 2017 Year: 2017 Note: This section includes the main demographic and socioeconomic indicators of the country for the last available year. Sources: (1) rural population and life expectancy: UN Population Division; (2) poverty headcount ratio: World Bank

Education System



4.1 - Free, equitable and quality primary and secondary education

Indicator 4.1.1 - Proportion of children and young people achieving at least a minimum proficiency level in reading, by sex



Indicator 4.1.1 - Proportion of children and young people achieving at least a minimum proficiency level in mathematics, by sex

Data sources

Country

Various cross-national learning assessments including: Programme d'analyse des systèmes éducatifs de la CONFEMEN (PASEC), Progress in International Reading Literacy Study (PIRLS), Programme for International Student Assessment (PISA), Southern and Eastern Africa Consortium for Monitoring Educational Quality (SACMEQ), Tercer Estudio Regional Comparativo y Explicativo (TERCE) and Trends in International Mathematics and Science Study (TIMSS).



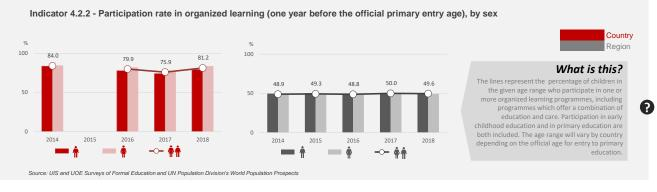
Sources: ERCE, PASEC, PIRLS, PISA, SACMEQ and TIMSS



4.2 - Quality early childhood development, care and pre-primary education

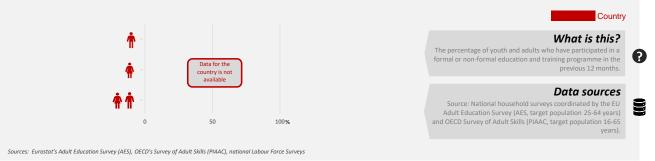


Source: Early Childhood Development Index from UNICEF's Multiple Indicator Cluster Surveys (MICS) and USAID's Demographic and Health Surveys (DHS)



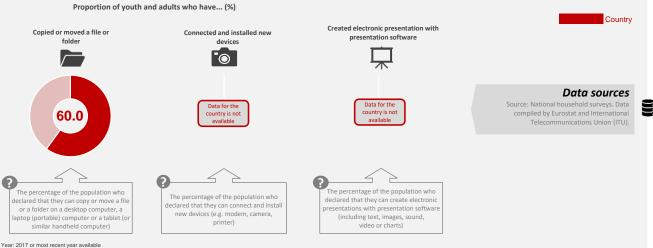
4.3 - Quality TVET and tertiary education

Indicator 4.3.1 - Participation rate of youth and adults in formal and non-formal education and training in the previous 12 months, by sex



4.4 - Technical and vocational skills

Indicator 4.4.1 - Proportion of youth and adults with information and communications technology (ICT) skills, by type of skill



Sources: Eurostat and International Telecommunication Union (ITU)





Indicator 4.6.1 - Percentage of population in a given age group achieving at least a fixed level of proficiency in functional (a) literacy and (b) numeracy skills, by sex



What is this?

The slices represent the percentage of the population (aged 15 years and above) who have achieved or exceeded a given level of proficiency in literacy and numeracy.

Data sources

Country

0

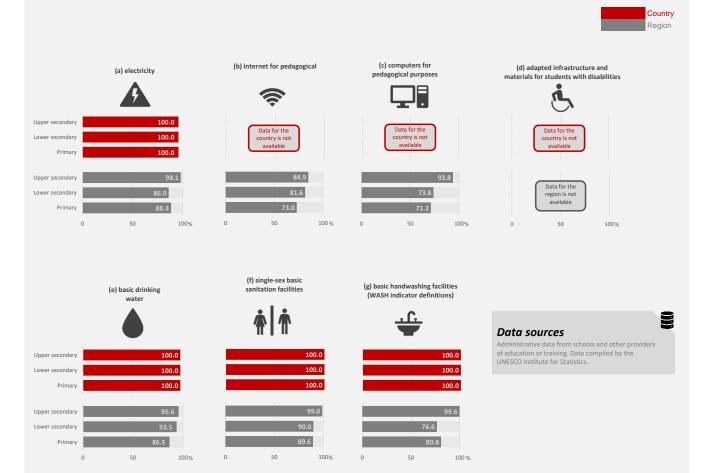
 \geq

National household surveys coordinated by the OECD Programme for the International Assessment of Adult Competencies (PIAAC) and the World Bank's Skills Towards Employment and Productivity (STEP).

Sources: OECD's Programme for the International Assessment of Adult Competencies (PIAAC), World Bank's STEP Skills Measurement Programme (STEP)

4.a - Education facilities

Indicator 4.a.1 - Proportion of schools with access to: (a) electricity; (b) the Internet for pedagogical purposes; (c) computers for pedagogical purposes; (d) adapted infrastructure and materials for students with disabilities; (e) basic drinking water; (f) single-sex basic sanitation facilities; and (g) basic handwashing facilities (as per the WASH indicator definitions)



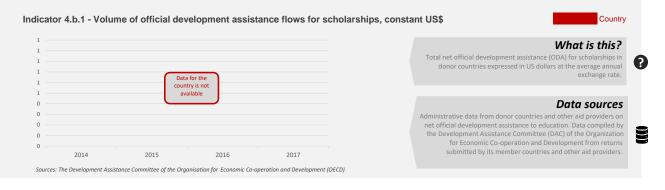
Sources: UIS and UOE Surveys of Formal Education

Year (country): 2018 Year (region): 2018 or most recent year available



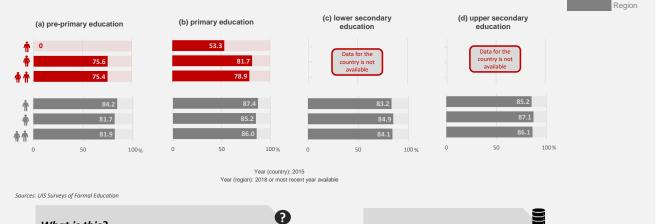
Country

4.b - Scholarships



4.c - Qualified teachers

Indicator 4.c.1 - Proportion of teachers in: (a) pre-primary education; (b) primary education; (c) lower secondary education; and (d) upper secondary education who have received at least the minimum organized teacher training (e.g. pedagogical training) pre-service or in-service required for teaching at the relevant level in a given country, by sex



What is this?

Percentage of teachers by level of education taught (pre-primary, primary, lower secondary and upper secondary education) who have received at least the minimum organized pedagogical teacher training pre-service and in-service required for teaching at the relevant level in a given country.

Data sources

Administrative data from schools and other providers of education or training. Data compiled by the UNESCO Institute for Statistics.