

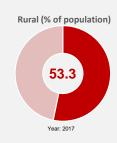


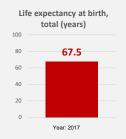


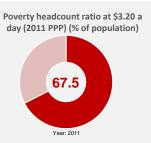
SUSTAINABLE DEVELOPMENT GOAL (SDG) 4 COUNTRY PROFILE



National Context



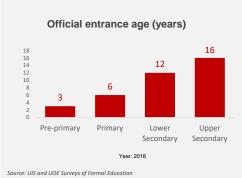




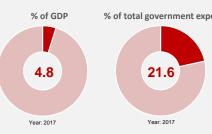


Note: This section includes the main demographic and socioeconomic indicators of the country for the last available year. Sources: (1) rural population and life expectancy: UN Population Division; (2) poverty headcount ratio: World Bank.

Education System







% of total government expenditure

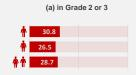
21.6

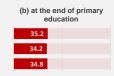
Year: 2017

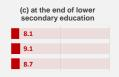
4.1 - Free, equitable and quality primary and secondary education

Indicator 4.1.1 - Proportion of children and young people achieving at least a minimum proficiency level in reading, by sex









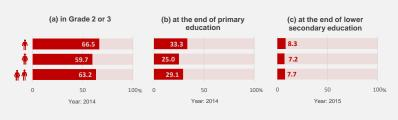
What is this?

The bars represent the percentage of students in each level achieving minimum proficiency level in reading and mathematics.

Minimum proficiency level (MPL) is the benchmark of basic knowledge in a domain (mathematics, reading, etc.) measured through learning assessments. Currently, there are no common standards validated by the international community or countries. The MPL used for this chart was set by each of the projects providing the data.



Indicator 4.1.1 - Proportion of children and young people achieving at least a minimum proficiency level in mathematics, by sex



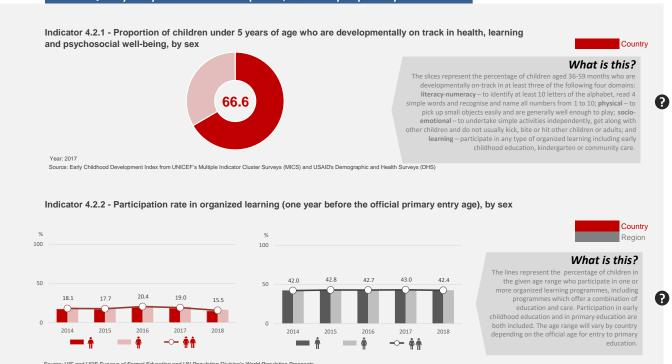
Various cross-national learning assessments including: Programme d'analyse des systèmes éducatifs de la CONFEMEN (PASEC), Programme in International Reading Literacy Study (PIRLS), Programme for International Student Assessment (PISA), Southern and Eastern Africa Consortium for Monitoring Educational Quality (SACMEQ), Tercer Estudio Regional Comparativo y Explicativo (TERCE) and Trends in International Mathematics and Science Study (TIMSS).



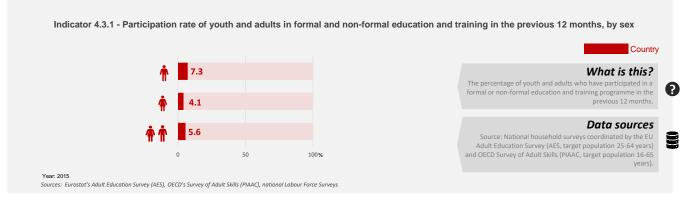
Sources: ERCE, PASEC, PIRLS, PISA, SACMEQ and TIMSS

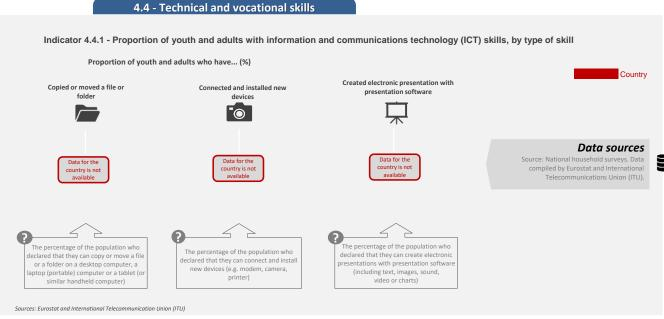


4.2 - Quality early childhood development, care and pre-primary education



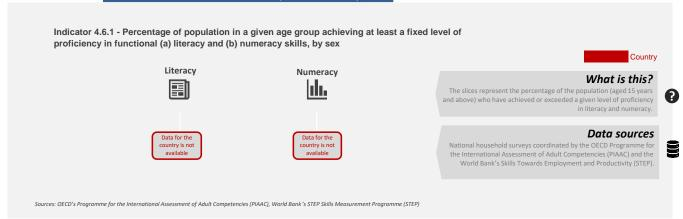
4.3 - Quality TVET and tertiary education



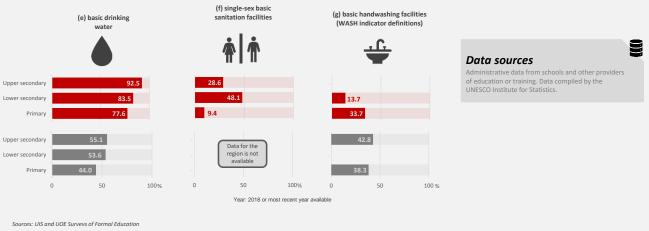




4.6 - Youth and adult literacy and numeracy

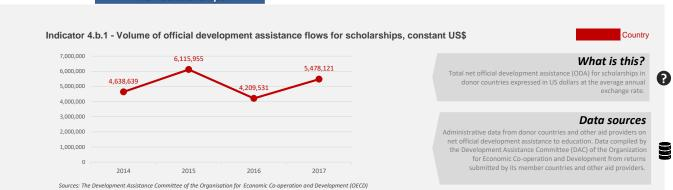


4.a - Education facilities Indicator 4.a.1 - Proportion of schools with access to: (a) electricity; (b) the Internet for pedagogical purposes; (c) computers for pedagogical purposes; (d) adapted infrastructure and materials for students with disabilities; (e) basic drinking water; (f) single-sex basic sanitation facilities; and (g) basic handwashing facilities (as per the WASH indicator definitions) Country Region (b) internet for pedagogical (c) computers for (d) adapted infrastructure and (a) electricity pedagogical purposes egion is not available 100% 100% 100% (f) single-sex basic (g) basic handwashing facilities (e) basic drinking (WASH indicator definitions) water Data sources Administrative data from schools and other providers of education or training. Data compiled by the UNESCO Institute for Statistics. Upper secondary Upper secondary Lower secondary 100%





4.b - Scholarships



4.c - Qualified teachers

