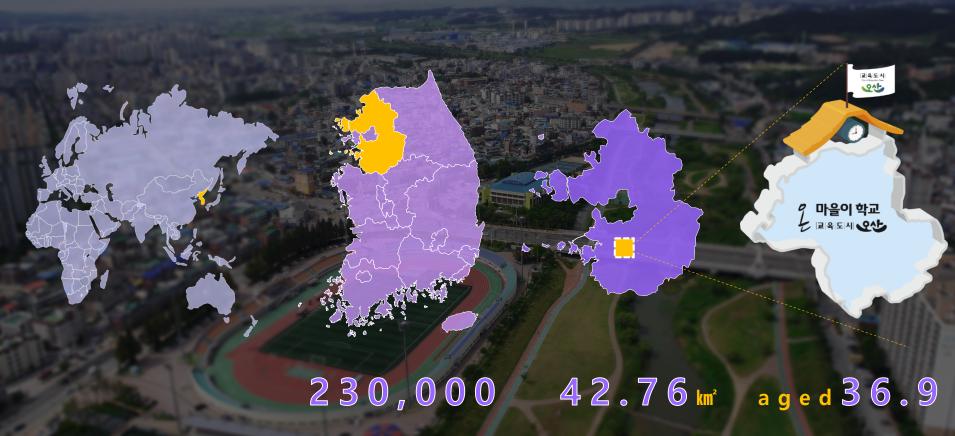


Status of Osan







I want to continue to live in Osan!

Causes of Population Movement

The lack

"Education Opportunity"
"Education Conditions"

According to a statistical result, the educational services are meaningful only in the age group of 40~64 years. The conditions of education for children are particularly important to the age group in making a decision on movement.

<Interregional Population Movement and Employment>

- 2016 Korea Labour Institute -

No. of Moving-in Residents Because of "Education" in 2018: 310,000 (4.3%)







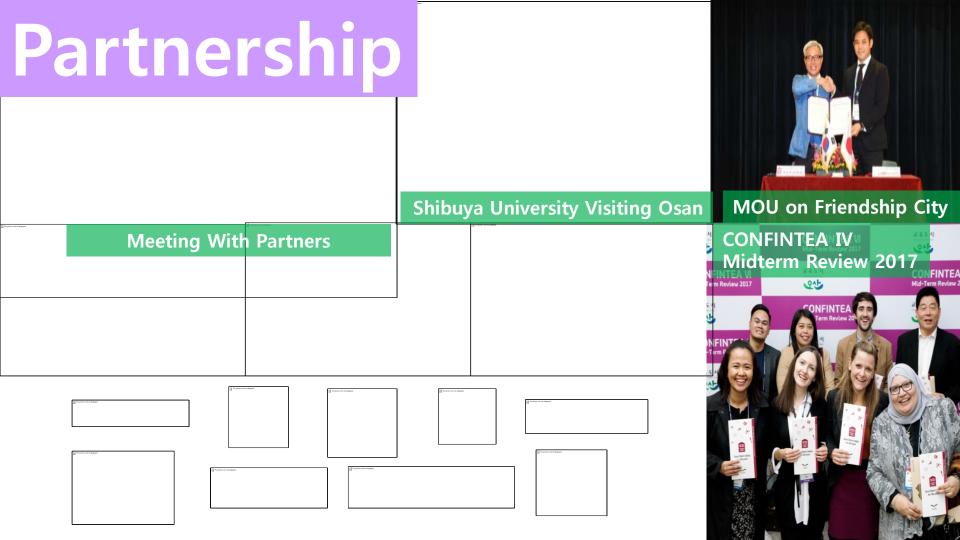


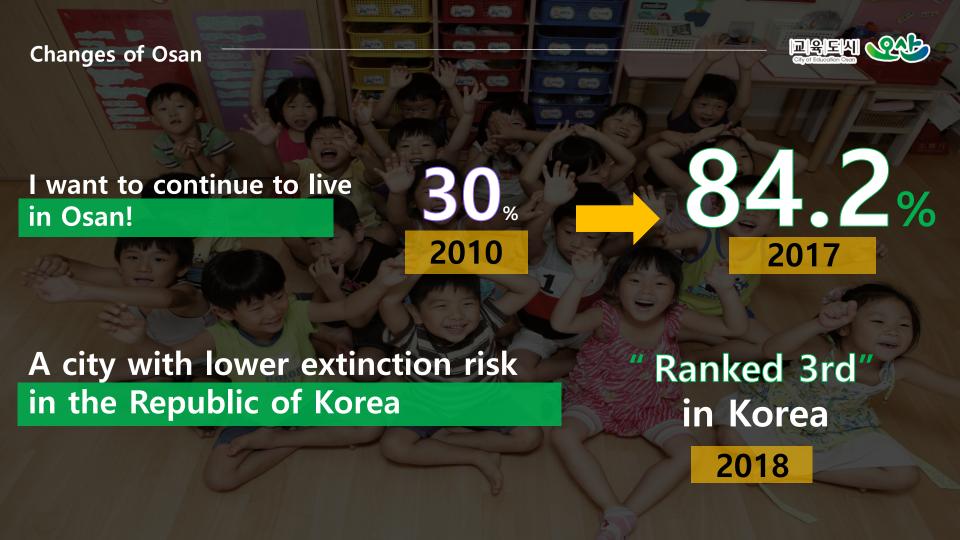
43 Places	92 Places	235 Places	
Since 2011	Since 2015	Since 2017	
Citizen Participatory School	Mirinaeil School	Stepping Stone Class	
Grade 1~6 of Elementary School: 15,600 Students	Grade 1 of Middle School: 2,600 Students	Osan Citizens: 21,870 Persons (10%)	

Participation









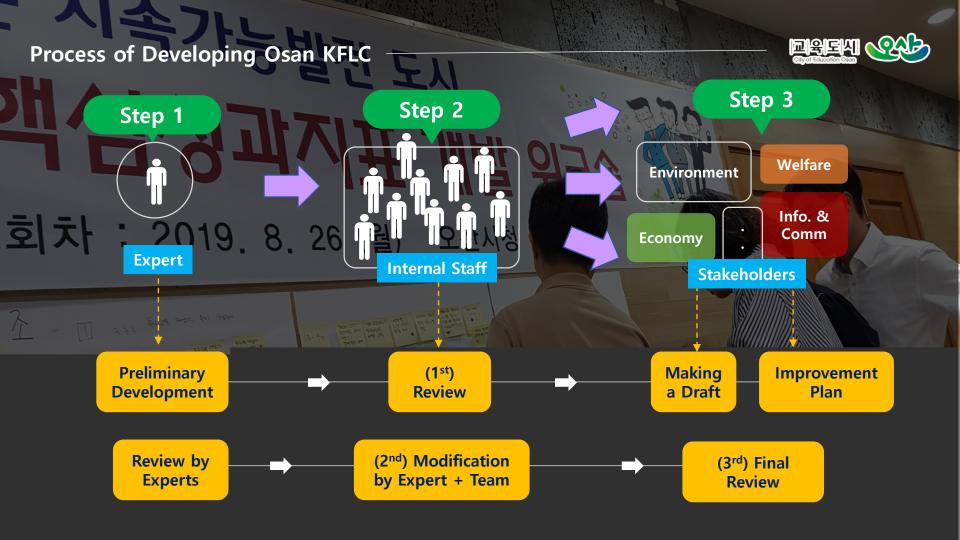
We think

Is lifelong learning for all?

Is it possible to make sustainable development society?







Results of Osan KFLC



<Representative Cases>

< Represent	tative Cases>	
Item	Indicators Recommended by UNESCO	Indicators of Osan
Change of Measuring Target	 Adult literacy rate: Total number of literate persons age 15 and above, expressed as a percentage of total population of that age group 	 Literacy rate of elderly population: Literacy rate of the population aged 65 and over Digital literacy level of the elderly population (aged 65 and over): Calling a taxi, checking bus time, banking, safety guidance
	 Mean years of schooling: Average number of years of formal schooling received by people aged 25 and older 	 No. of out-of-school youth (Readmission rate or alternative school entrance rate) Out-of-school youth's application rate / preparation rate for qualification examination
Change of Measuring Methods	 CO2 emissions : Total CO2 emissions, in tonners per capita 	■ Paid incentive amount of carbon point system
Change of Measuring Indicators	 Living condition: Percentage of population living in slums Public transportation: Citizens'satisfaction with the public tansportation system 	 Living environment: Citizens' satisfaction with collection of household waste and food waste Public transportation: Bus and taxi drivers' time to attend educational programs (safety, kind service, general knowledge, etc.)
Introduction of New Policies	 Education for sustainable development : Effective measures for promotiong sustainable development at all levels of education Environmental stewardship : Citizens' perception of their own behaviours in terms of environmental responsibility 	 No. of lifelong learning programs related to sustainable development No. of environment-related forums, programs and students

Analysis Results of Osan KFLC



12. Boosting resource mobilization and utilization

11. Improving governance and participation of all stakeholders

10. Strengthening political will and commitment

9. Fostering a culture of learning throughout life

8. Enhancing quality in learning

1. Empowering individuals and promoting social cohesion

2. Enhancing economic development and cultural prosperity

3. Promoting sustainable development

4. Promoting inclusive learning in the education system

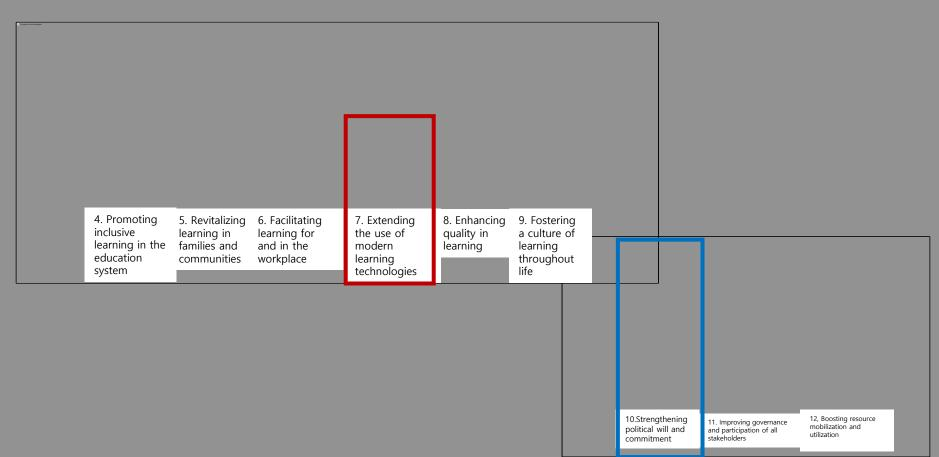
5. Revitalizing learning in families and communities

6. Facilitating learning for and in the workplace

7. Extending the use of modern learning technologies

Analysis Results of Osan KFLC







Can lifelong learning transform the city? (ES).

Can cities transform the world?

Implementation of the global goals at the city level for

"Transforming our World"



