Periodic Reporting Reflection Survey

A Summary of Results

World Heritage Centre March 2016



Contents

#	Topic	Page Number
0	Survey Results Overview	03
1	Relevance and Objectives of Periodic Reporting	05
2	Periodicity	15
3	Training and Guidance	18
4	Format and Content of the Periodic Reporting Questionnaire	24
5	Use of Data	27
6	Periodic Reporting Web Platform	34
7	<u>Financial Resources</u>	37
8	Global World Heritage Report	39



Survey Results Overview



Total Number of States Parties

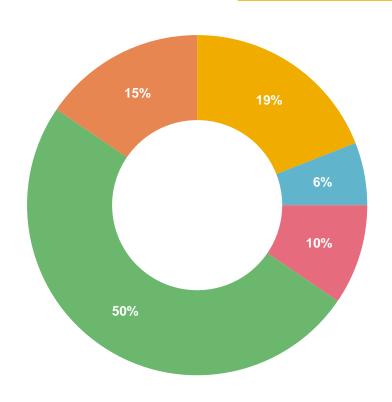
75

Response Rate for Survey

40%

Regional Breakdown of Responses

Africa	16
Asia Pacific	05
Arab States	80
Europe and North America	42
Latin America and Caribbean	13



■AFR ■APA ■ARB ■EUR-NA ■LAC

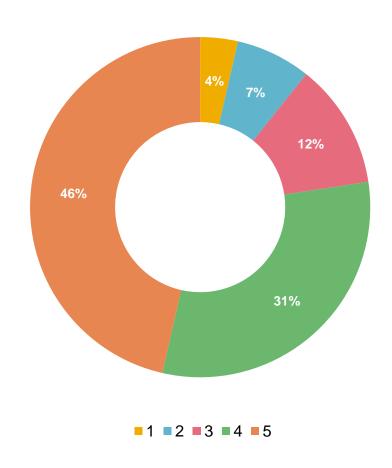


Relevance and Importance of Periodic Reporting



Objective 1: to provide an assessment of the application of the World Heritage Convention by the State Party

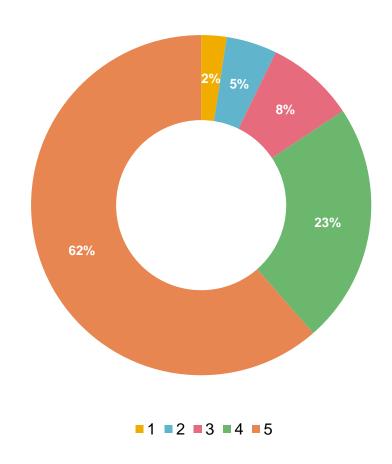
- 46% of the States Parties gave the highest importance rating of 5 to Objective 1 of Periodic Reporting;
- 31% of the States Parties gave the second highest importance rating of 4 to Objective 1 of Periodic Reporting;
- Average importance rating of 4.1 across all regions.





Objective 2: to provide an assessment as to whether the Outstanding Universal Value of the properties inscribed on the World Heritage List is being maintained over time

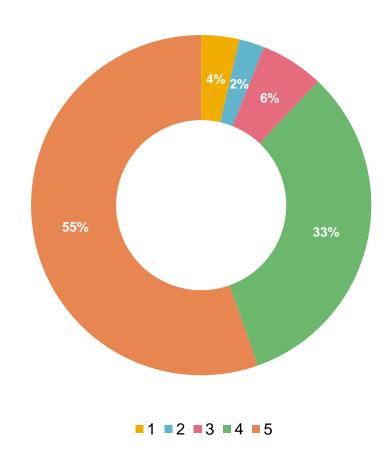
- 62% of the States Parties gave the highest importance rating of 5 to Objective 2 of Periodic Reporting;
- 23% of the States Parties gave the second highest importance rating of 4 to Objective 2 of Periodic Reporting;
- Average importance rating of 4.36 across all regions.





Objective 3: to provide up-dated information about the World Heritage properties to record the changing circumstances and state of conservation of the properties

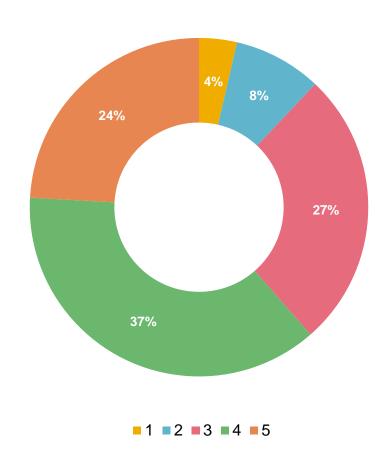
- 55% of the States Parties gave the highest importance rating of 5 to Objective 3 of Periodic Reporting;
- 33% of the States Parties gave the second highest importance rating of 4 to Objective 3 of Periodic Reporting;
- Average importance rating of 4.33 across all regions.





Objective 4: to provide a mechanism for regional co-operation and exchange of information and experiences among States Parties concerning the implementation of the Convention and World Heritage conservation

- 24% of the States Parties gave the highest importance rating of 5 to Objective 4 of Periodic Reporting;
- 37% of the States Parties gave the second highest importance rating of 4 to Objective 4 of Periodic Reporting;
- Average importance rating of 3.69 across all regions.

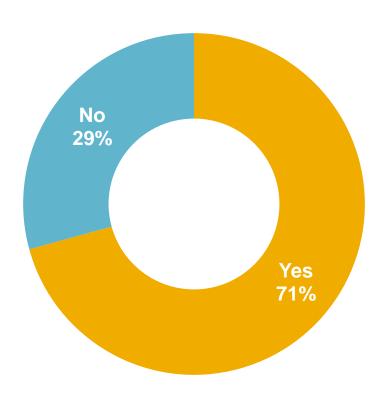




Do you agree that the objectives mentioned above were adequately addressed in the Periodic Report during the Second Cycle of Periodic Reporting?

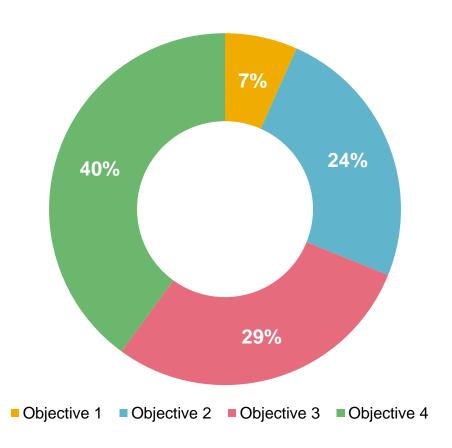
- 71% of the States Parties stated that the Objectives of Periodic Reporting were adequately addressed during the Second Cycle of Periodic Reporting;
- Regional breakdown of responses:

Region	Yes	No	Total Responses
AFR	69%	31%	17
APA	71%	29%	07
ARB	50%	50%	06
EUR-NA	74%	26%	42
LAC	100%	0	10



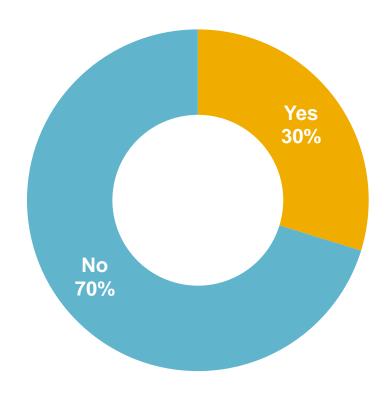


- However, 40% of the States Parties stated that
 Objective 4 of Periodic Reporting was not adequately addressed in the Periodic Report during the Second Cycle of Periodic Reporting;
- Pobjective 4: to provide a mechanism for regional co-operation and exchange of information and experiences among States Parties concerning the implementation of the Convention and World Heritage conservation.

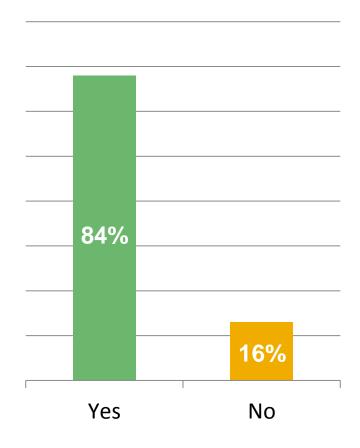




 70% of the States Parties stated that there should be NO further additions to the Objectives of Periodic Reporting;

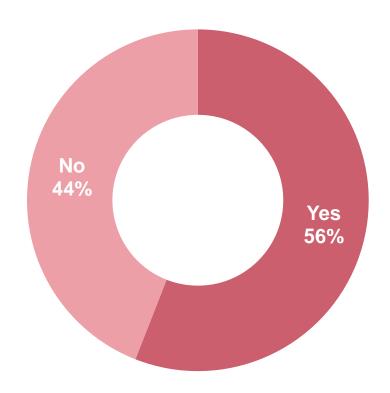


 84% of the States Parties stated that the Second Cycle of Periodic Reporting improved the awareness and understanding of the requirements of the World Heritage Convention among national authorities and site managers.





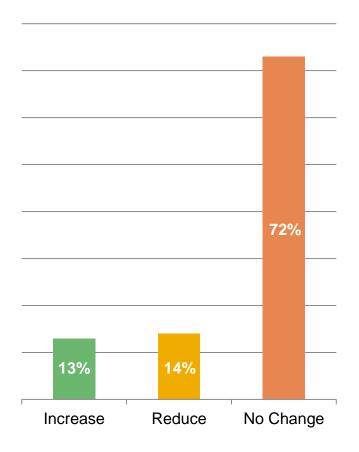
 56% of the States Parties stated that the Second Cycle of Periodic Reporting improved the mobilization of stakeholders at site level in the monitoring and management of World Heritage properties while 44% stated that it did not.



Periodicity

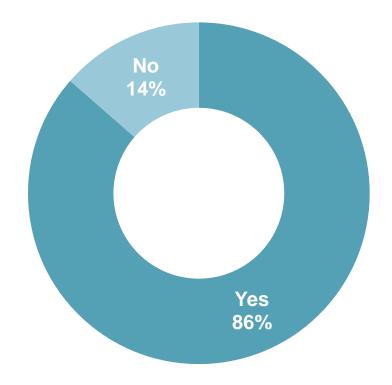


 72% of the States Parties stated that they are satisfied with the current time frame of a Periodic Reporting cycle and want NO changes to it.

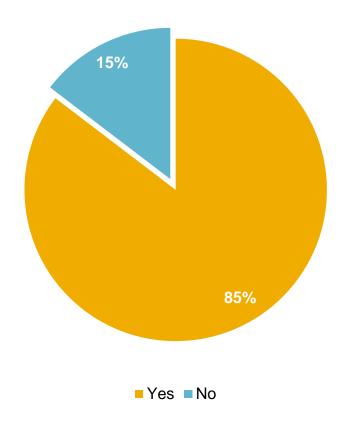




 86% of the States Parties stated that they are satisfied with the current time frame of a Periodic Reporting cycle while only 14% stated that they are not.



85% of the States Parties stated that their national authorities were given adequate time (i.e. one year) to gather necessary information to fill in the Periodic Reporting questionnaire during the Second Cycle of Periodic Reporting.

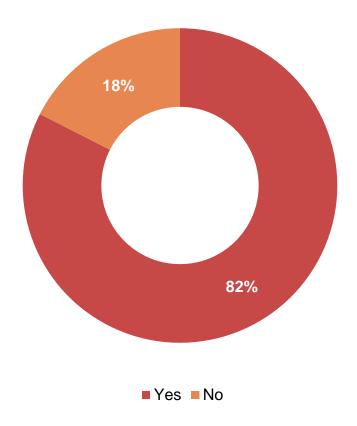




Training and Guidance

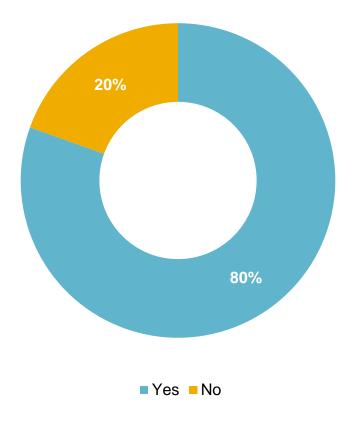


 82% of the States Parties stated that their national authorities/focal points for World Heritage were given sufficient training and guidance to fill in the Periodic Reporting questionnaire by the World Heritage Centre.



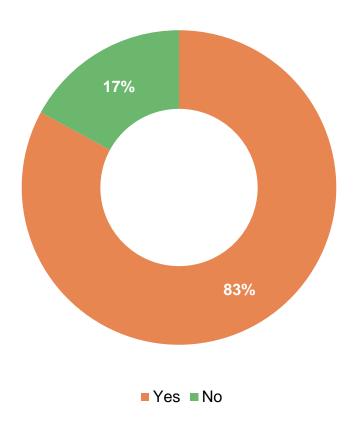


80% of the States Parties stated that their site
managers were given sufficient training and
guidance to fill in Section II of the Periodic
Reporting questionnaire.



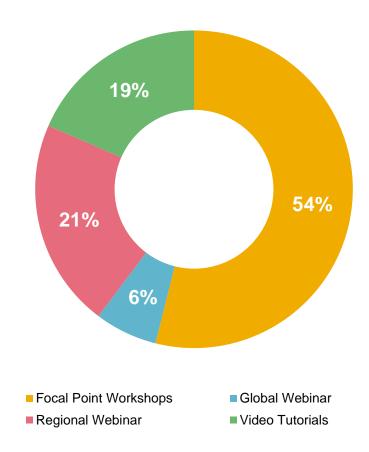


 83% of the States Parties stated that the online resources, video tutorials, FAQ's and other tools prepared by the World Heritage Centre regarding Periodic Reporting were adequate for their national authorities and site managers.





 54% of the States Parties stated that Focal Point Workshops would be the most effective training method for national authorities and site managers followed by Regional Webinars and Video Tutorials.

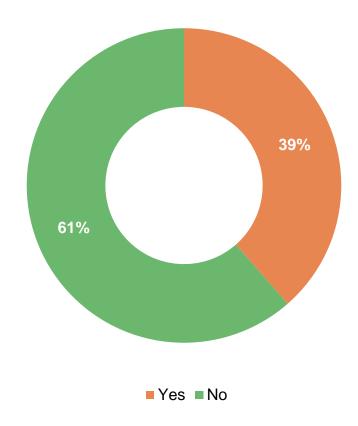




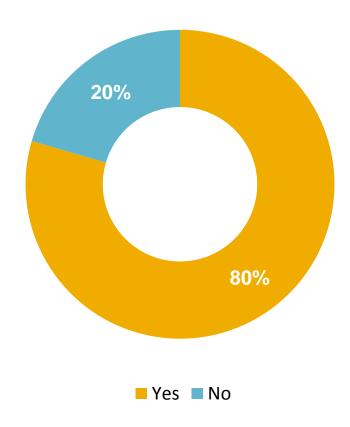
Format and Content of the Periodic Reporting Questionnaire



 61% of the States Parties stated that the length of the questionnaire should NOT be reduced/streamlined.



 80% of the States Parties stated that there should be more emphasis within the PR questionnaire on presenting positive achievements of States Parties across the region.



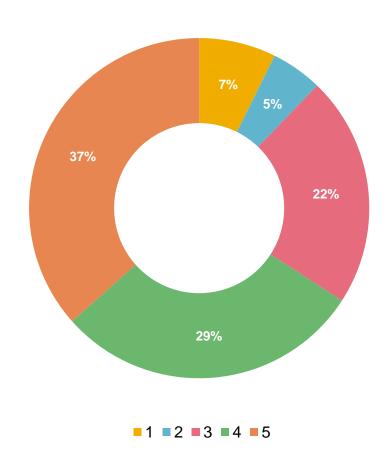


Use of Data



Objective 1: to provide an assessment of the application of the World Heritage Convention by the State Party

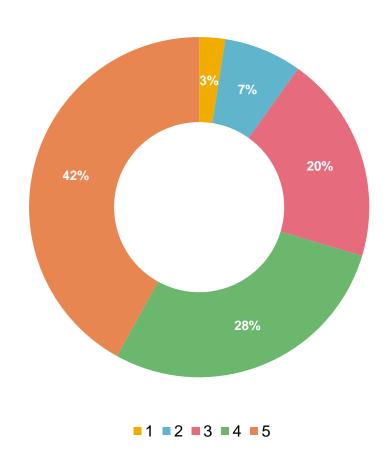
- 37% of the States Parties gave the highest importance rating of 5 regarding the usefulness of the data to achieve Objective 1;
- 29% of the States Parties gave the second highest importance rating of 4 regarding the usefulness of the data to achieve Objective 1;
- Average usefulness of data rating of 3.82 across all regions.





Objective 2: to provide an assessment as to whether the Outstanding Universal Value of the properties inscribed on the World Heritage List is being maintained over time

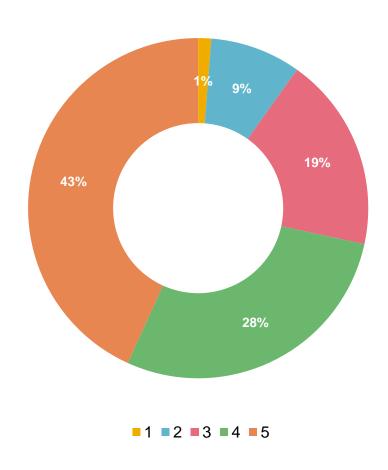
- 42% of the States Parties gave the highest importance rating of 5 regarding the usefulness of the data to achieve Objective 2;
- 28% of the States Parties gave the second highest importance rating of 4 regarding the usefulness of the data to achieve Objective 2;
- Average usefulness of data rating of 4.00 across all regions.





Objective 3: to provide up-dated information about the World Heritage properties to record the changing circumstances and state of conservation of the properties

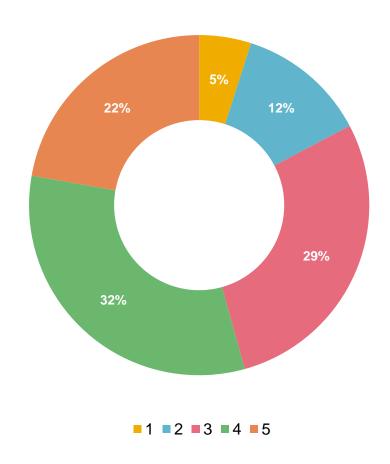
- 43% of the States Parties gave the highest importance rating of 5 regarding the usefulness of the data to achieve Objective 3;
- 28% of the States Parties gave the second highest importance rating of 4 regarding the usefulness of the data to achieve Objective 3;
- Average usefulness of data rating of 4.03 across all regions.





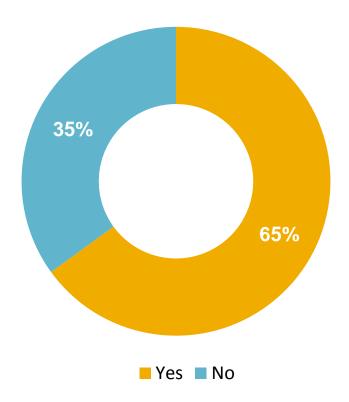
Objective 4: to provide a mechanism for regional co-operation and exchange of information and experiences among States Parties concerning the implementation of the Convention and World Heritage conservation

- 22% of the States Parties gave the highest importance rating of 5 regarding the usefulness of the data to achieve Objective 4;
- 32% of the States Parties gave the second highest importance rating of 4 regarding the usefulness of the data to achieve Objective 4;
- Average usefulness of data rating of 3.54 across five all regions



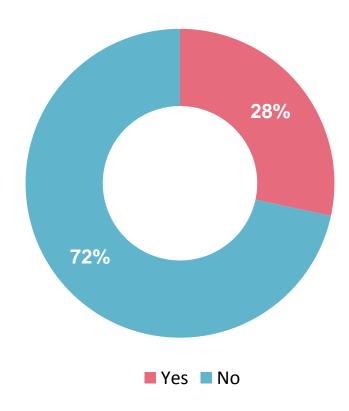


 65% of the States Parties stated that their national authorities use the Periodic Reporting Action Plan as a tool to set national priorities/strategies/policies for the protection, management and conservation of heritage.





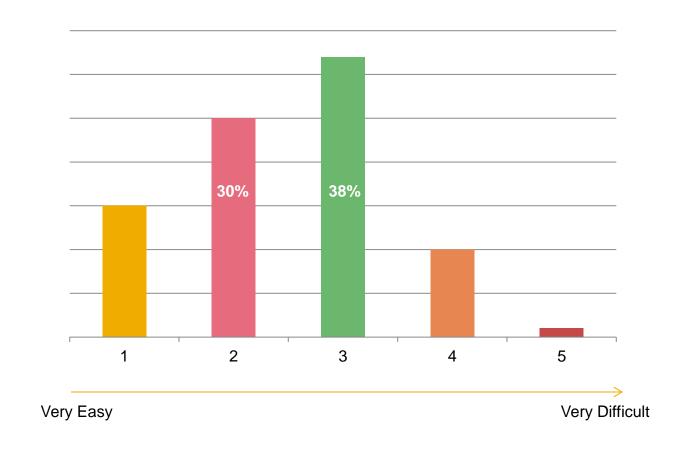
 28% of the States Parties stated that they use the data derived from the Periodic Report for the purpose of fundraising.





Periodic Reporting Web Platform

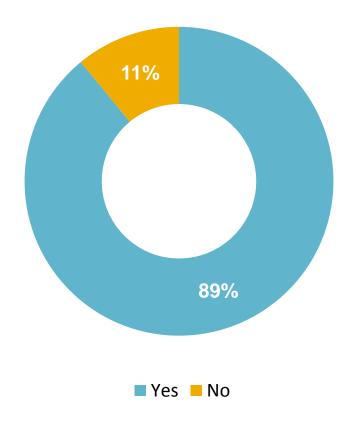




 68% of the States Parties rate the ease of use of the online questionnaire as: Easy/Moderate Difficulty



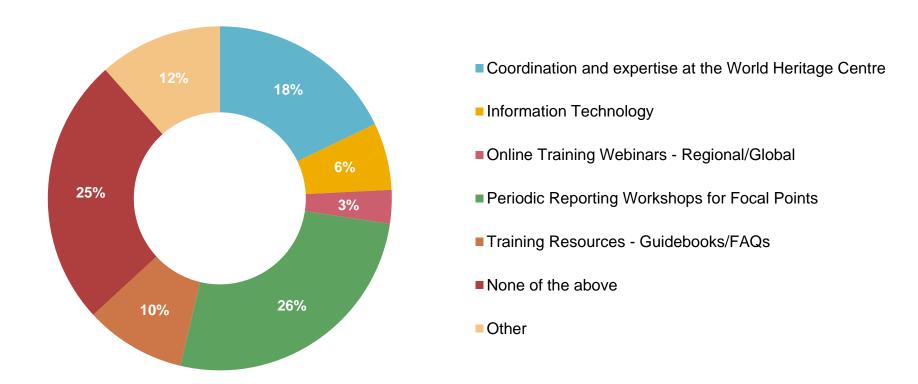
 89% of the States Parties stated that they are satisfied with the information uploaded on the World Heritage Centre website regarding Periodic Reporting.





Financial Resources





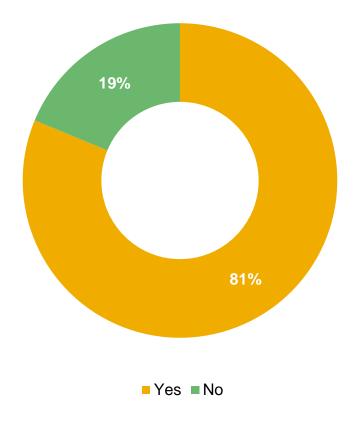
- 26% of the States Parties stated that they would be willing to contribute to/finance PR Workshops for Focal Points
- 18% of the States Parties stated that they would be willing to contribute to/finance Coordination and Expertise at the World Heritage Centre



Global World Heritage Report



 81% of the States Parties stated that they would welcome a Global World Heritage Report at the end of the next Periodic Reporting cycle.





Periodic Reporting Reflection Survey

A Summary of Results

World Heritage Centre March 2016

