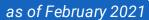
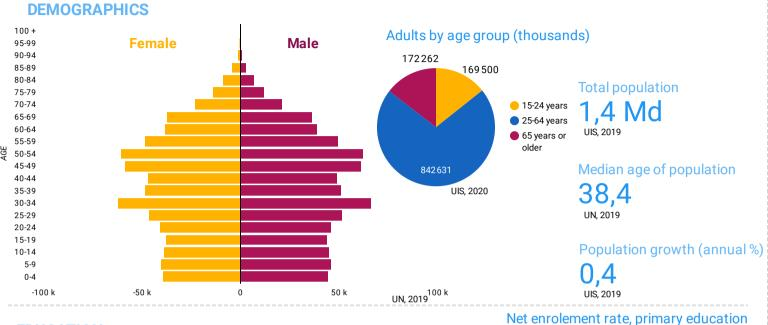
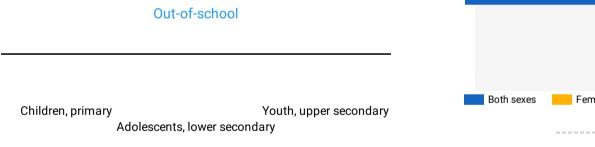


GAL Country Profiles





EDUCATION





LITERACY RATES BY AGE

-1

Variable	Both sexes	Female	Male
Youth literacy rate (15-2 UIS, 2018	99,78	99,78	99,78
Literacy rate, 25-64 UIS, 2018	98,43	97,69	99,14
Elderly literacy rate (65+)	84,95	77,97	92,83

ECONOMIC INDICATORS

China

Indicator	Value	Source
GDP growth (annual %)	6.1	UIS, 2019
GDP per capita (current US\$)	10262	UIS, 2019
Unemployment rate (%)	5	WB, 2020

EDUCATION FUNDING

Government expenditure as a percentage of GDP

MOE, 2018

Government expenditure on Adult Learning and Education (% of expenditure on education)

4% or more

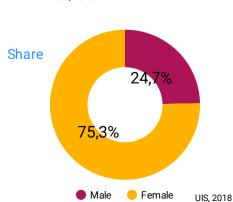
Grale 4, 2019

ADULT LITERACY RATE



37038398

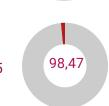
UIS, 2018



Adults aged 15 and older



Men aged 15 and older



96,84

UIS, 2018