

**EDUCATION** 

40

20

0

# **GAL Country Profiles**

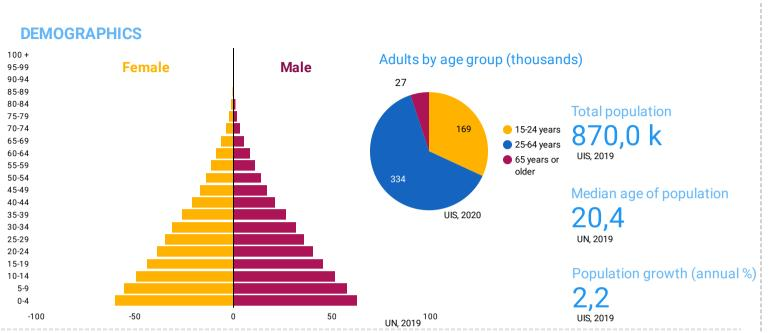
as of February 2021

Out-of-school

14,12 <u>13,87</u> 14,38

Adolescents, lower secondary

## Comoros



28,8

UIS, 2012

Youth, upper secondary

# Net enrolement rate, primary education 81,85 81,86 UIS, 2018 Both sexes

#### **ECONOMIC INDICATORS**

Indicator	Value	Source
GDP growth (annual %)	2.7	UIS, 2019
GDP per capita (current US\$)	1394	UIS, 2019
Unemployment rate (%)	8.4	WB, 2020

#### **EDUCATION FUNDING**

Government expenditure as a percentage of GDP

2,55

UIS, 2015

Government expenditure on Adult Learning and Education (% of expenditure on education)

4% or more

**ADULT LITERACY RATE** 

Grale 4, 2019

### **LITERACY RATES BY AGE**

Female

14,83 14,41

Children, primary

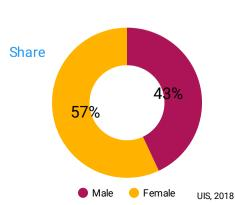
Both sexes

Variable	Both sexes	Female	Male
Youth literacy rate (15-2 UIS, 2018	78,27	78,3	78,24
Literacy rate, 25-64 UIS, 2018	52,19	44,14	60,19
Elderly literacy rate (65+)	15,79	5,68	27,87

### **ADULTS LACKING BASIC LITERACY SKILLS**

207 248

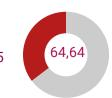
UIS, 2018



Adults aged 15 and older



Men aged 15 and older



58,82

UIS, 2018